
# capsicame mediciter



N. 7

# capsicum newsletter

NUMBER7

1988

Institute of Plant Breeding and Seed Production

Via P. Giuria, 15 - 10126 Turin - Italy

CAPSICUM NEWSLETTER Dir.resp. Luciana Quagliotti Redaz. M.O.Nassi, P.Belletti Registrazione n. 4119 del 25/11/89 presso il Tribunale di Torino

#### **EDITORS**

P. Belletti, M. 0. Nassi, L. Quagliotti

Institute of Plant Breeding and Seed Production Via P. Giuria, 15 - 10126 Turin - Italy

#### **SCIENTIFIC COMMITTEE**

-A. Andrasfalvy, Hungary - R. Gil Ortega, Spain

-R. Pochard, France - L. Quagliotti, Italy

- C. Shifriss, Israel

#### **SUBSCRIPTION**

Annual subscription rate: 20 U.S.D. or 100 U.S.D. (supporters) including carriage charges. Subscription to be sent to EUCARPIA Secretariat (P.O. Box 128, 67100 Wageningen, The Netherlands) and payed into the Netherland Bank, current account A.B.N./539128090, specifying the name and the cause of the payment.

#### **DECEMBER 1988**

The picture in the cover is derived from the

"Herbario nuovo di Castore Durante", Venetia, MDCXXXVI

Printed by the offset office of the Agricultural Faculty of the University of Turin

#### **FOREWORD**

Some interesting changes have been introduced in the 7th edition of "Capsicum Newsletter".

As we hope, they will contribute to increase the scientific value and the usefulness of the publication.

The most important innovation is the introduction, at the beginning of the volume, of some invited papers, that give a general and up-to-date view on some aspects of genetics and breeding of pepper and eggplant. In this issue we included four invited papers concerned with a new cross-pollination program for pepper breeding (A. Andrasfalvy and G. Csillery), the classification of tobacco mosaic viruses pathotypes and of <u>Capsicum genotypes resistant</u> (A. Rast), the collection of pepper germplasm (W. Hardy Eshbaugh) and the taxonomy of Solanum genus (M.C. Daunay and R.N. Lester).

We will be grateful to our recipients for any suggestion on the subjects to be considered for the next issues of "Capsicum Newsletter".

Another new survey is that of received articles, in which the references of the most interesting articles on genetics and breeding of pepper and eggplant that we received during 1988 are indicated. In order to make this survey more useful and complete, we ask all the researchers to send us a copy of their articles.

We have not been able to take into account other suggestions, such as the reduction of the size of the volume, the transcription of the phone number of the recipients, the introduction of the tomato among the species considered or the exclusion of the eggplant.

As far as the circulation of "Capsicum Newsletter" is concerned, there are important changes as well. As a first this issue is sent only to Institutes, Research Centers and public and private Bodies. Owing to economic reasons we are no more able to send copies to individual researchers as well. Thanks to kind disponibility of EUCARPIA Secretariat, a service of subscription to the Newsletter has been activated. The subscription rate is of 20 \$ for normal subscribers and 100 \$ for

supporters. These latter will be mentioned in a proper space of the issue. In order to make the

subscription you may send the chosen fee to EUCARPIA Secretariat (P.O. Box 128, 67100

Wageningen, The Netherlands) paying into the Netherlands Bank, current account

A.B.N./539128090. Please specify clearly your name and the cause of the payment. The EUCARPIA

Secretariat will send us the list of subscribers.

As for the past, none of the contributions has been corrected by the editors. Therefore the authors only

are responsible for both scientific content and form of the reports.

At last, many contributions not typed according to the instructions given in the sample sheet have

been included in this issue. Starting from the next one, the contributions not in compliance with the

instructions will not be published and will be sent back to the authors.

Thank you for your cooperation.

Piero Belletti, Maria Ornella Nassi, Luciana Quagliotti

Turin, 31st March 1989

4

# **CONTENTS**

Foreword	3
Contents	5
List of the authors	7
List of the contributions	9
Contribution s	13
Announcements	95
Received papers	96
Analytical index	101
List of the recipients	103

# LIST OF THE AUTHORS

# Adamu S.U.

	46
Ado S.G	
Aguilar E.	63
Anand N	32
Andrasfalvy A.	13
Andryushchenko V.K.	81
Banaras M	56
BezdI8kova A.	30
Bhargava Y.R.	29
Bosland P.W.	56, 63
Canessa Mora W.	47
Chalukova M	54
Csill6ry G	13, 33
Daskalov S	62
Daunay M.C.	70
Depestre T	37
Deshpande A.A.	
Doijode S.D.	
Erkan S	93
Espinosa J	37
Filali N	44
Gil Ortega R	65
Gomez 0	37
Gomez Fuentes R.	47
Harbaoui Y	44
Hardy Eshbaugh W.	
Joshi S	27, 35, 28
Kannan Bapu J.R	80, 84, 86, 88
Kapoor K.S.	58, 90, 92
Lester R.N.	70
Lotha R.E.	49
Lownds N.K.	56
Luis Arteaga M	65
Lukarska E	54
McCammon K.R.	51
Milkova L	62
Mishra H.N.	49
Mishra R.S.	
Mishra S.N	
Mougou A	44
Paul P.K	
Pilinenko A D	81

Pozo Campodonico 0	67,68
Pundeva R	
Quintero Montelongo S	67, 68
Rast A.T.B.	
Rusko J	
Sharma S.R.	90
Srinivasa Rao N.K.	
Tewari V.P.	
Thakur P.C.	
Vadivel E.	
Verlodt H.	44
Verma H.C.	
Verma T.S.	
Vitanov M.	

# LIST OF THE CONTRIBUTIONS

Andrasfalvy A. and Csilliry G.	
Composite cross of pepper "COCROPE" (invited paper)	13
Rast A.T.B.	
Pepper tobamoviruses and pathotypes used in resistance breeding (invited paper)	20
Hardy Eshbaugh W.	
Capsicum germplasm collecting trip Bolivia 1987 (invited paper)	24
Joshi S., Thakur P.C., Verma T.S. and Verma H.C.	
Germplasm resources of paprika from India (Katrain)	27
Bhargava Y.R.	
Microsporogenesis in pollen sterile Capsicum annuum L.	29
Bezdickova A.	
Viability of sweet pepper pollen stored at cryogenic temperatures	30
Anand N. and Deshpande A.A.	
Functional male-sterility in Capsicum annuum L.	32
Csillery G. and Rusko J;	
L <sup>3</sup> gene as marker in the natural cross-pollination experiment	33
Joshi S.	
Results of genetic analysis in sweet pepper (Capsicum annuum L.)	35
Depestre T., Gomez 0. and Espinosa J.	
Path coefficient analysis in sweet pepper	37
Tewari V.P.	
Genetic contributions to higher productivity and stability of yield in red pepper	39

Tewari V. P.  Genetic improvement of capsaicin content in hot pepper (Capsicum frutescens L.)	41
Thakur P.C. Habitability in sweet pepper	
Mougou A., Filali N.,, Verlodt H. and Harbaoui Y. Results of some quality aspects in hot pepper processing in Tunisia	44
Adamu S.U. and Ado S.G. Genotypic variability in fruit characteristics of pepper (Capsicum )	46
Gomez Fuentes R. and Canessa Mora W. Preliminary survey of chili cultivars (Capsicum sop.)	47
Mishra R.S., Lotha R.E., Mishra S.N., Paul P.K. and Mishra H.N. Results of heterosis breeding on chili ( <u>Capsicum annuum</u> L.)	. 49
McCammon K.R.  Development of a determinate, clustered bell pepper for once-over harvest	51
Ado S. G. Gene action in six crosses of pepper(Capsicum annuum L.)	52
Chalukova M., Pundeva R. and Lukarska E. Pigment fruit spectrum of $F_1$ and $BC_1$ $P_2$ haybrids between <u>Capsicum annuum</u> and <u>C. chinense</u>	54
Banaras M., Lownds N.K. and Bosland P.W. Relationship between postharvest water loss and epicuticular wax of pepper fruits	56
Thakur P.C., Joshi S., Verma T.S. and Kapoor K.S.  Effect of storage period on germination of sweet pepper seeds	58
Doijode S.D. Studies on biochemical changes on deterioration in bell pepper seeds	60

Milkova L., Vitanov M. and Daskalov D.  'Photoshop' - A new cultivar resistant to Phytophthora  capcisi	62
Aguilar E. and Bosland P.W.  The effect of growing media on nematode egg production with resistant and susceptible pepper cultivars.	63
Gil Ortega R. and Luis Arteaga M. Rersponse of pepper to two spanish isolates of CMV	65
Pozo Campodonico 0. and Quintero Montelongo S. Hot pepper virus disease in the Gulf of Mexico	67
Pozo Campodonico 0. and Quintero Montelongo S. White fly virus vector	68
Daunay M.C. and Lester R.N.  The usefulness of taxonomy for Solanaceae breeders, with special reference to the genus Solanum and to Solanum melongena L. (eggplant) (invited paper)	70
Vadivel E. and Kannan Bapu J.R. Evaluation and documentation of eggplant germplasm	80
Andryushchenko V.K. and Pilipenko A.D.  Interrelation between water consumption by eggplants and the quality of the product Obtained	
Srinivasa Rao N.K. Sink source relationship of high and low yielding brinjal cultivars	82
Vadivel E. and Kannan Bapu J.R Correlation studies in Solanum melongena L.	36
Vadivel E. and Kannan Bapu J.R. Heritability estimates in segregating generations of eggplant	36
Vadivel E. and Kannan Bapu J.R. Study of recurrent and regular mutants in Solanum melongena L	8

Kapoor K.S. and Sharma S.R. Soil application of fungicides against wilt of eggplant	90
Kapoor K.S.	
Sclerotinia sclerotiorum - A threat to seed production	
of eggplant	92
Erkan S.	
A virus disease of eggplant in Turkey: Eggplant Mottled	
Dwarf Virus	93

#### Capsicum Newsletter, 7 (1988), 13-19. Invited paper

COMPOSITE CROSS OF PEPPER
"COCROPE"

Research Institute for Vegetable Crops
Station Budapest
H - 1775, Budapest, PF.s. 95
Hungary

Recruiting for a cooperative enterprise in the application of a most potent breeding procedure

The COMPOSITE CROSS (CC) breeding design

#### INTRODUCTION

The main concern of a breeder of the pioneering type is the utilization of genetic variability represented in the diversity of genetic resources of whatever origin. In "traditional" breeding aimed to release new varieties for the producer as soon as possible, by creating new recombinants and sorting out undesired ones on the basis of defined criteria the risk, of loosing precious preexisting genes cannot be avoided. Moreover, potentially favorable recombinants of a host of individual minor genes with an endless variety of interactions, *which may* be desirable at least as probably as the genes themselves, cannot be developed but a small fraction of them. Overwhelming proofs of hybrid vigor in autogamous plants with scarce evidences of inbreeding depression may indicate the wealth of interactions unexhausted in the existing "pure line" varieties.

In alligators organisms, a nearly panmictic mating system could serve as a substrate for MASS SELECTION, the most potent mechanism of progressive improvement, by imitating the natural pathway of evolution. In predominantly autogamous species the incidence of recombination is restricted to a small fraction of the population, i.e. to the early generation progenies of the relatively rare outcrosses. Even a tedious and carefully elaborate pedigree program (with relatively few biparental crosses) cannot approach the efficacy of (a single) intercrossing of an out breeding population.

To call attention to the CC (or synthetic) initiated by Suneson (published first in 1951) in barley breeding as an "evolutionary" method (1956) is the target of this announcement. The 40 years since then proved the value of the idea in practical barley breeding, convincingly. We wonder, why it was not applied in pepper being predominantly autogamous as well?

ENFORCED ALLOGAMY in an autogamous crop represents a couple of difficulties. We cannot rely an traditional crossing techniques but at a very limited extent. Disturbances in the self pollinating mechanism have to be exploited and/or guarantees have to be found to distinguish outcrosses and selfs with high probability and ease. For both alternatives the <u>Capsicum</u> offers excellent opportunities.

The prerequisits of starting'a CC program in pepper are as good as given. A couple of genic (nuclear) male sterility (ms) genes as well as a profuse choice of seedling marker genes are on our list free for use to volonteers.

As for the utility of the method? if anybody might doubt it, one may refer to the unfriendly fact of polygenic resistance to very Important pests and diseases, the need of searching for "horizontal" resistance, let alone the hopes attached to directional selection for character expressions never k-known before.

Let LIS initiate a joint venture for the well-founded interest of all of us! Participate in the efforts of the COCROPE, and we shall see the results within ten years about (moreover Successors will praise our memory as that of blessed Harlan's and Suneson's)...

#### THE PURPOSE

The purpose of COCROPE is summarized in three points:

- 1. The existing and available gene pool of <u>Capsicum annuum</u>, distributed in the wide range of land races as well as in (semi-)spontaneous populations, is far from being exhausted by the present varieties and hopelessly untouched by the traditional breeding methods. We ought to have some idea about their utility!
- 2. Seemingly useless phenotypes may hide precious qtnes, which remain unnoticed or undetectable in the given genetic background. We have to put them into different genetical backgrounds!
- 3. The number of possible combinations of existing, known as well as undiscovered genes and polygenes is well beyond the scope of, vitro physical grip, though potentially interesting. Thus we shall promote the recombination of existing genes the more the ,better!

#### THE PROCEDURE

#### ALTERNATIVE I.

- 1. Collect and build up a gene pool of <u>Capsicum annuum</u> (and related species)
- 2. Make the first intercrosses (biparental hybrids) preferably in a diallel or half diallel (without reciprocals) system, between as many and as divergent varieties, lines and/or accessions as possible, in order to eliminate extreme phenotypic differences causing uncontrollable biases in the initial gene frequencies just during the first steps of multiplication.
- 3. Repeat the manual intercrosses in the F1 generation in a similar manner, or reduce the exponentially increasing possible combinations to a reasonable level. In later generations, one can also rely, consciously, on natural cross pollination mechanisms, i.e. insects, in order to keep up with the increasing bulk of the population, thus natural cross pollination (NCP) may be reasonably between 2 to 15 per cent. The larger population is carried on the betteri5.
- 4. For reasons of economy, management of labor and nursery capacity must be optimalised being limited to a set level. For that reason use just from the very beginning a system which Is based on the "Single Seed Descent" (SSD) principle, i.e. harvest seed from all, or at least from as many plants as possible, separately, WITHOUT SELECTION (let work natural selection!), and let in the next generation represent, EQUALLY, each harvested plant, at least by a single progeny. Therefore, the population of harvested plants should not be mixed LIP until sampled ' for each planting carefully maintaining the initial balance of the parental

specimens of the previous generation. The initial CC may designated as "General" or GCC.

- 5. The GCC populations are duplicated and/or multiplied parallelly in order to distribute them to different localities and/or growing Conditions all over the (World) ecological range of pepper growing. After the due time, environmental conditions will forge in each case a different evolutionary adaptation coincident with our purpose. Those, after some cycles of reproduction, one should designate "Regional Composite' Crosses" with an identity mart', (RCC.id).
- 6. Similarly., the original GCC (or RCC) can be directed purposefully towards more special aims, e.g. types of utilization, Consumption preferences, resistance to major diseases and pests, etc. Those are the "Special Composites" (SCC.id) which may have at the same time a "Regional" allocation (SRCC.id.id, e.g. SRCC.E.H CC for earliness in Hungary). Two moments have to be taken apart, however:
  - Pressure of local or artificial infection lets work Natural selection,
- Choice of preferred phenotypes for practical purposes, e.g. lack of Capsaicin for special markets, rather ignores natural selection for the preferred trait.
- 7. After some generations of "bull," handling, individual plant selections, Subsequently, lines can be recovered for practical breeding purposes continuing the traditional routine.

#### ALTERNATIVE II.

The alternative means the utilization of genic male sterile maternal plants (SM) and marked maternal plants (MM) singly or in combination in order to facilitate intercrossing of individual SM plants and/or to identify the hybrids or outcrosses in the progeny of the harvested MM plants. Though it means a drastically bias in the initial gene frequencies, but saves considerable labor, especially if one can rely on insect pollination.

- 1. For that reason, male sterile and marked maternal parents (SM and MM) should be crossed to each item of the original assortment, (or preferably, to the first F1 combinations of the diallel like system).
- 2. The initial F1 generation of SM and MM parents being heterozygous for the respective (ms or marker) genes, will set fruit freely. In the subsequent F2 progeny, however, Mendel Ian segregation ensues. Thus, fruit set on SM plants is expected to be from less abundant than normal to very scarce, depending on insect (bee) population as well as on synchronous anthesis of SM and normal phenotypes. Maximal (100 per cent) ALLOGAMY, i.e. HYBRIDITY of the progeny is achieved by harvesting the seed from SM or MM plants only. For making up for the reduced incidence of SM and/or MM plants, initially, an increased population should be raised. Later, as always heterozygotes are selected, their ratio may finally at 50 per cent (further details are given later).
  - -Progenies of SM plants cannot be but outcrosses.
- -The incidence of unmarked, i.e. "wild type" plants in the progenies produced on MM plants is a measure of ALLOGAMY (and that would be useful information in characterizing genotypes and

growing sites). If marked seedlings are eliminated having maintained only the "wild" (unmarked) phenotypes, the population will be panmictic in the proper sense. Ratios Of outcrosses are easily determined by telling marked plantlets (germs or transplants) from unmarked ones in Petri dishes or in trays. Allowance must be given to the heterozygosity or gene frequency of the marker genes in the pollinator population.

3. The rest of the program is essentially the same as in ALTERNATIVE I, except', ms and/or marker genes may be maintained, fixed or eliminated as simple Mendelian recessives from the isolated lines by selection in two steps, i.e. checking segregation of the "plant to row" families (at least 20 plants each).

#### ALTERNATIVE I + 11.

This is the most recommended one aimed to utilize advantages of the previous ones. Essentially, one should start with ALTERNATIVE 1, including SM and/or MM lines into the assortment of the "diallele" as maternal parents, and for reasons of safety, repeat hand pollination once more on the-SM and/or MM segregants of the F2 generation. For convenience, all F1 families and F2 families of SM/MM parents should save their identity in order to combine them systematically. More exactly, segregating SM and/or MM plants of the respective F2 families should be combined in a "diallela" with the initial assortment (or even better with their F1 progenies), save SM and MM lines (and combinations). Further on, as the bulk of work grows to intolerable dimensions, one may switch to ALTERNATIVE II. In strictly autogamous species (e.g. some pulses) the use Of pollen mixture and hand pollination is suggested. In pepper one can easily renounce of any tedious effort of that kind excepted if insect free conditions or special preferences in gene transfer are to be observed.

#### GENERAL REMARKS FOR THE VENTURING BREEDER

#### MALE STERILE MATERNAL (SM) PLANTS:

For the sake of profuse intercrossing of SM and normal (pollinator) plants, early fruit sets of the latter ones should be repeatedly thinned or the early type plants should be pruned in order to prevent the development of useless sinks on the weak plants, and to keep a profuse growth and flowering throughout the season. Delay of fruit set (very common in SM plants) stimulates growth (SM plants become usually very tall), branching and prolonged flower production favorable for the purpose of COCROPE. Otherwise, early fruiting phenotypes will suffer disadvantage as pollinators, and we run the risk, to loose precious genes of earliness. Important role is attributed to the bee population visiting pepper, preferably in the second part of the summer when a heavy fruit set usually stops flowering of most cultivars.

At harvest, ripe (or nearly so) fruits should be picked from each plant separately. As far as ms genes are not linked with seedling markers in coupling phase, the identity of SM plants should be assessed in the field (or even better in the nursery, thus SM plants may be planted in the field according to a purposeful pattern) during the flowering season (as early as

possible), mark SM plants with a label which endures until harvest is actual. Later, the decision may become ambiguous, though a heavy fruit set at the first ramification may indicate rather normal pollen fertility. Sterile first ramifications followed by almost normal set of fruit during' the late season may be a safe indication of bee activity on SM plants.

#### MARKED MATERNAL (MM) PLANTS:

The marked phenotypes of homozyg6us MM plants are easily recognized either by looking even to the germ, later to the hypocotyl, stem, and most clearly, to the anthers of young flowers, as being devoid of purple (anthocyanin) colour, or with other genes causing obvious changes in leaf form and colour. However, the policy of utilizing markers is more sophisticated. One should harvest seed for the purpose Of carrying on the CC from marked MM plants only, but hybridity is guaranteed in "wild" (purple or unmarked) phenotypes of their progeny. Those are heterozygotes and serve as precious pollinators for the next generation, whereas marked progenies in the backcross population are also produced at a ratio of 1:1. As they are not distinct from their selfed half sibs expected to be abundantly produced by autogamy, the population of "wild" phenotypes will easily decline to a minority as normal alleles of the markers are transferred by a fraction of the male gametes only. In order to avoid the risk, of picking out S2, S3, etc. (selfed generation) progenies by chance for the next year's CC, we may harvest a (sufficiently large) population of marked (e.g. purple stem) plants, also individually, just for the purpose of using their segregant MM progenies as maternal parents in the next generation. Thus, the seed of the next generation must be harvested alternatively, MM plants furnish the Out crossed progeny (recognized by their "wild" phenotype), whereas the "wild type" plants of the same population produce MM segregants as being either outcrosses or first generation selfs (SI), which remain undecided. The ratio of MM and "wild" plants can be decided before each planting\$ freely, but priority must be given to the "wild" phenotypes because allogamy is expected to be at a lower rate, as mentioned. Moreover, the number of MM plants to be harvested is limited by reasons of economy, and MM plants as a source of pollen are undesired anyway. The planting design, however, must favor cross pollination between the two phenotypic groups, though allowance may be given to improve orientation and to save costs.

#### MARKED & MALE STERILE MATERNAL (MSM) PLANTS:

If both SM and MM lines are incorporated into the same CC, recombinants, i.e. MSM, will arise soon. The policy recommended is essentially the same as in the pure SM Version, although an even more sophisticated, compound system of pedigree could be developed (there should be left plenty of space for creative brains). MM segregation can be observed too as in the MM version, or ignored partially or completely. The Population may be fixed for green stem (MM), and MSM will be an efficacious combination for starting new CC-es or F1 seed production. Similarly, SM can be dropped in favor of MM or both may be eradicated at any time if necessary.

#### FURTHER TRICKS TO BE CONSIDERED:

Fractionate harvest may used as a tool of selecting for earliness, e.g. as building up a SCC.E variant (and may facilitate experimental approach of seasonal effects on the rate of allogamy within the same plants).

For the sake of efficiency either of the original GCC or RCC-e5 or SCC-es etc. a coordinate policy of sufficient tonstancy, on the one hand, and a regular communication as well as mutual exchange of seed between the participants is highly recommended. After 2 or generations Substantial and very tendentious changes may ensue in F-.CC-es which may of prime interest for all Of us. Regional distribution of selection objectives in RSCC-es, e.g. special resistances, qualities, phenological performance, etc. may offer a very efficient structure of cooperation.

#### THE OFFER OF THE INITIATORS:

#### STARTING MATERIAL

A nucleus Of the GCC is already under preparation. The first intercrosses have been grown in 19B-2 and 19e4, incorporating the ms-509 gene of Pochard, and later alternatively the ms-3 of Dastealoff. In searching for horizontal type of resistance to CMV as many as 7 and in Addition two more primitive accessions received from J. Singh were intercrossed. As marker gene, first One causing lack of anthocyanin (al) was used, but yellow leaves (frutescens) are now preferred, being more conspicuous. The integration of other accessions to the system is in progress. As far, it is rather a SCC, but it will be extended. Any contribution will be invited and considered as an act of cooperation with all its "legal" consequences.

#### DOCUMENTATION:

It is planned to list with anxious care all accessions of the assortment used in the initial intercross as well as all Additional contributions. A short description of the growing site in each season as well as any data of the Population, number of plants, planting design, density, ratio of the phenotypes observed, selection, causalities, number of plants harvested, yield and apparent diseases, if observed, etc. Should be registered, and attached to any seed sample to be distributed as the object of the COCROPE program.

SN	A sys	stem			
			Sys	tem	
$\mathbf{S}$		W	M		W
	Η	W		N	W
S	Η	W	M	N	W
S	Η	W	M	N	W
S	Н	W	M	N	W
	S S S	S H S H	H W S H W S H W	S W M M H W S H W M	S W M H W N N S H W M N

The recommened mating system contains the relevant steps only. The rest of genotypes and possible mating relations are discarded or maintained optionally. Each sign means a population of plants. This sketch is not a planting design. The compound SM & MM system is not shown. The planting design ought to favour corss pollination, between the indicated genotypes, but facilitate orientation in the field.

6. etc. generations continued unvariably excepte if single plant selections and breeding lines are recovered selfing

selfing probable

female transfer

male transfer

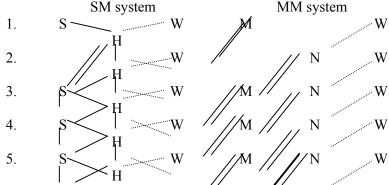
optional or probable male transfer

S: male sterile plant population

M: marked plant population

W: "wild type" (unmarked) population H: heterozygotes for male sterility

N: heterozygotes for the marker gene



The recommended mating system contains the reliant steps only. The rest of genotypes and possible mating relations are discard or maintained optionally. Each sign means a population of plants. This sketch is not a planting design. The compound SM & MM system is not shown. The planting design ought to favour cross-pollination, between the indicated genotypes, but facilitate orientation in the field.

6. etc. generations continued unvariably except if single plant selections and breeding lines are recovered

selfing

selfing probable

male transfer

S: male sterile plant production

M: marked plant population

W: "wild type" (unmarked) population

H: heterozygotes for male sterilityN: heterozygotes for the marker gene

Capsicum Newsletter, 7 (1988), 20-23. Invited paper

#### PEPPER TOBAMOVIRUSES AND PATHOTYPES USED IN RESISTANCE BREEDING

A.Th.B. Rast Research Institute for Plant Protection (IPO), Wageningen, c/o Glasshouse Crops Research Station, P.O. Box 8, 2670 AA Naaldwijk, The Netherlands.

In recent years some of the tobamoviruses, isolated from pepper, were recognized as distinct viruses, while others were found identical or related to tobamoviruses previously isolated from other host plants. Such a classification is based on studies of host range, serological relationships and biochemical properties. As the names given to or proposed for the tobamoviruses do not necessarily refer to pepper they may not be easily adopted by breeders for resistance in this crop. The breeders have meanwhile generally accepted a classification system, based solely on virus-host interactions, in which the pathogenicity of the tobamoviruses is expressed in Arabic numerals relating to the L-gene(s) for resistance overcome in the Capsicum hosts (Table 1). The different interests taken by virologists and breeders in classification of tobamoviruses may therefore result in an ever increasing confusion. In an attempt to promote a better understanding the correct names of pepper tobamoviruses are provisionally compiled together with representative strains or isolates and an indication of the pepper pathotype(s) involved (Table 2). It is furthermore suggested that virologists, whenever using a Capsicum host as a test plant, should be asked to indicate its L-resistance genotype. For their part, breeders should have the tobamoviruses used properly identified according to virological methods and use the correct names in communicating their results.

#### References

- 1. Boukema I.W., Jansen K. & Hofman K., 1980, <u>Strains of TMV and genes for resistance in Capsicum</u>, Eucarpia Capsicum Working Group, Synopses of the IVth Meeting, Wageningen, 14-16 October 1.980, p.44-48.
- 2. Csillery G., Migs I. & Rusk6 J., 1983, A <u>new pepper strain of tomato mosaic</u> virus, Acta Phytopathologica Academiae Scientiarum Hungaricae <u>18:</u> 195-200.
- 3. Feldman, J.M. & Oremianer S., 1972, <u>An unusual strain of tobacco mosaic virus from pepper.</u> Phytopathologische Zeitschrift <u>75:</u> 250-267.

- 4. Greenleafo W.H., Cook A.A. & Heyn A.N,J., 1964, <u>Resistance to tobacco mosaic virus in'Capsicum</u>, With reference' to the Samsun latent strain. Phytopathology <u>54</u>: 1367-1371.
- 5. Hollings M. & Huttinga H., 1976, <u>Tomato mosaic virus</u> CMI/AAB Descriptions of Plant Viruses no. 156.
- 6. Knight C.A., Silva M., Dahl D. & Tsugita A., 1962, <u>Two distinctivestrains of tobacco mosaic.virus</u>, Virology <u>16:</u> 236-243.
- 7. McKinney H.H., 19520 <u>Two strains of tobacco mosaic virus, one of which is</u> seed-borne in an etch-immune pungent pepper, Plant Disease Reporter <u>36</u>: 184-1874
- 8. Miller P.M. & Thornberry H.H., 1958, A new <u>viral disease of tomato and pepper</u>, Phytopathology <u>48:</u> 665-6706
- 9. Pares R.D., 1985, A <u>tobacco mosaic virus infecting capsicum in Australia, Annals of applied Biology 106:</u> 469-474.
- 10. Pares R.D., 1988, <u>Serological comparison of an Australian isolate of capsicum mosaic virus with capsicum tobbaco mosaic virus isolates from Europe and America</u>, Annals of applied Biology <u>112</u>: 609-612.
- 11. Siegel A. & Wildman S.G., 1954. <u>Some natural relationships among strains of tobacco mosaic virus</u>, Phytopathology <u>44:</u> 277-282.
- 12. T6bifis I., Rast A.Th.B. & Mast D.Z., 1982, <u>Tobamoviruses of pepper, eggplant and tobacco: Comparative host reactions and serological relationships</u>, Netherlands Journal of Plant Pathology <u>88:</u> 257-268.
- 13. Wetter C., 1984, <u>Serological identification of four tobamoviruses infecting pepper</u>, Plant Disease 68: 597-5990
- 14. Wetter, C., 1984, <u>Antigenic relationships between isolates of mild dark-green tobacco mosaic virus</u>, and the problem of host-induced mutation, Phytopathology <u>74:</u> 1308-1312.
- 15. Wetter, C., Conti M., Altschuh D., Tabillion R. & Regenmortel M.H.V. van, 1984, Pepper mild mottle virus, a tobamovirus infecting pepper cultivars in Sicily, Phytopathology 74: 405-410.
- 16. Wetter, C., Dore I. & Bernard M., 1987, <u>Bell peppe mottle virus</u>, a distinct tobamovirus infecting pepper, Journal of Phytopathology <u>119</u>: 333-344.
- 17. Zaitlin M. & Israel H.W., 1975, <u>Tobacco mosaic virus (type strain)</u>, CMI/AAB Descriptions of Plant Viruses, no. 151.

Table 1. Pathotype-genotype interaction of tobamoviruses in Capsicum hosts, (+ = susceptible, resistant)

Host	Genotype			Path	otype
		P 0	P 1	P 1.2	2P 1.2-3.
C. annuum 'Early California Wonder'	L+L+	+	+	+	+
C. annuum 'Bruinsma Wonder'	$L^{1}L^{1}$	-	+	+	+
C. frutescens 'Tabasco'	$L 2 L^2$	-	-	+	+
C. chinense P.I. 159236	$L^3L^3$	-	-	-	+
C. chacoense P.I. 260429	$L^4L^4$	-	-	-	-

<sup>1</sup> Adapted from Boukema et al., 1980.

Table 2. List of tobamoviruses and corresponding pepper pathotypes

Tobamovirus	Strain/isolate	Pathotype	Reference no.
Tobacco mosaic virus	type or common strain,	P 0	11, 17
(TMV)	vulgare strain, Ul		
Tomato mosaic virus	dahlmense strain,	P 0	5, 6
(ToMV)	Y-TAHV		
Bell pepper mottle	unusual pepper strain,	P 0	3, 12, 16
virus (BePMV)	FO, eggplant strain Al		
Tobacco mild green	para-tobacco mosaic	P 0 or P 1	6, 7, 11, 14
mosaic virus (TMGMV)	virus, T2MV, U2, South		
	Carolina mild mottling		
	strain, G-TAMV		
Unnamed	P 11	P 1	12
Tomato mosaic virus	pepper strain Ob	P I or	2
(ToMV)		P 1.2	
Pepper mild mottle	Samsun latent strain,	P 1.2 or	4, 7, 9, 10,
virus (PMMV)	SL-TMV, P 8, P 14,	P 1.2.3.	12, 15
	Capsicum mosaic virus		

# Capsicum Newsletter, 7 (1988), 24-26. Invited paper

# **CAPSICUM GERMPLASM COLLECTING TRIP - BOLIVIA 1987**

W. Hardy Eshbaugh, Department of Botany, Miami University, Oxford, OH 45056. U.S.A.

The genus <u>Capsicum</u> is well represented in Bolivia. The wild taxa <u>Capsicum</u> <u>baccatum var. baccatum</u>, <u>C. cardenasii</u>, <u>C. chacoense</u>, <u>C. eximium</u> and several varieties including <u>C. chacoense var. tomentosum</u> and <u>C. eximium var. tomentosum</u> are widely distributed in the central and southern portions of the country. All of the domesticated species have been reported and collected from Bolivia. It has even been suggested that Bolivia is the nuclear center of the genus and the place of origin of the two domesticated taxa C. <u>baccatum var. pendulum</u> and <u>C. pubescens</u> (McLeod et al., 1982; Eshbaugh et al., 1983). Previous collections of <u>Capsicum germplasm</u> have been made in Bolivia (Eshbaugh, 1980).

As an outgrowth of the IBPGR meeting in Turialba, Costa Rica in 1980 and the published recommendations in the IBPGR report on "The genetic resources of <u>Capsicum"</u> (1983), a more systematic approach to collect and conserve pepper germplasm has been initiated. This led to earlier collections in Brazil and most recently the collecting trip reported here for Bolivia.

A <u>Capsicum</u> germplasm trip was organized and subsequently made from 28 March to 11 April 1987. The participants included Dr. Miguel Holle, CIAT, Cali, Colombia; Ing. Mario Crespo M., Centro Fitotechnico, Pairumani, Cochabamba, Bolivia; Ing. Desiderio Flores S. and Sr. Benjamin Rojas, IBTA, La Paz, Bolivia, and the author. The original plan for the collecting trip envisioned covering an area from Cochabamba to Santa Cruz and south to Tarija. However, time and logistics made such an endeavor impossible. Therefore, the collecting area encompassed roughly the region from Cochabamba east to Santa Cruz, south to Camiri, west to Sucre, and northwest to Cochabamba. The area of the Luribay Valley, Dept. La Paz, was also collected. One hundred forty-six accessions were collected but some of these accessions included many individuals comprising large populations (Table 1).

Wild material of C. <u>baccatum var. baccatum, C. chacoense, C. cardenasii,</u> and <u>C. eximium</u> was readily available throughout the collecting region. Unfortunately, the impact of climatological conditions was not the same everywhere. Thus, an unusually dry season in the region from Sucre to Aiquile meant that C. <u>chacoense</u> and <u>C. eximium</u> were scarce in the area. In fact most plants possessed few mature fruits in this location. The lack of germplasm collections is not reflective of the abundance of Capsicum in the area. Another difficulty in collecting samples results from differential fruit maturation from one location to another.

One taxon, <u>C. eximium var. tomentosum</u>, had previously only been collected a few times (Eshbaugh and Smith, 1971). The five

accessions (E1943 A-E) of this taxon provide a meaningful population sample for analysis. The same can be said for C. <u>cardenasii</u> which was previously known primarily from markeF\_ collections and one population sample. The'four populations of <u>t. cardenasii</u> (E2038 A-S, E2042 A-K, E2044 A-M, and E2046 A-N) should give us a better idea of variation in this species after analysis. Another especially interesting collection of <u>C. baccatum var. baccatum</u> and <u>C. baccatum ~ar. pendulu (E1962 A-J)</u> represents pure wild forms, a domesticated individual, and various intermediates. The analysis of this population should yield interesting data on the relationships of individuals in this species complex.

Some fascinating and provocative questions can be raised regarding the conservation of Capsicum germplasm in Bolivia It is apparent that none of the wild species is in danger of extinction in Bolivia at this time. Nonetheless, it is also obvious that only a small portion of the Bolivian wild germplasm has been sampled and collected to be stored in gene banks for posbible use in plant breeding. Surely, there are genes in these wild taxa that would be useful in breeding for disease resistance, increased productivity, taste, etc. Another interesting observation is the fact that all four wild taxa are regularly collected and sold in the market place. In some areas the collecting is intensive enough to have led to a commercial operation. Both C. chacoense and C. eximium are bottled and sold in Sucre and Tarija. Much needs to be learned about the harvesting process of wild Capsicum in Bolivia. Are we witnesses to the domestication process of these two taxa? Certainly, one could argue that these taxa are semi-domesticated. Capsicu cardenasii was first described from market collections. Although we did not see evidence of much hybridization between taxa it is known that C. pubescens, C. eximium, and C. cardenasii, hybridize under experimental conditions. Hybrids have also been found in nature (Eshbaugh 1979, 1982). Capsicum baccatum develops extensive hybrid complexes between the wild and domesticated forms where they come in contact with each other. Another question that needs to be addressed is an understanding of the breeding systems and strategies of the wild taxa. For example, Capsicum cardenasii, a self-incompatible species, has undergone a dramatic shift in floral morphology, from rotate for the genus to a campanulate corolla with an accompanying shift to selfincompatibility. Nothing is known of the pollination vectors or breeding system of this species. Little is known about Capsicum in Amazonian Bolivia. It is suspected that several previously undescribed taxa exist in the western region neighboring Peru. This expectation is based upon several collections made by Paul G. Smith in 1959 that have never been described because of insufficient material.

Germplasm collections are deposited at Miami University and Pairumani. Cited collection numbers are those of the author from whom a complete list may be obtained.

# Literature Cited

- Eshbaugh, W. H. and P. G. Smith. 1971. A new <u>variety of chili pepper, Capsicum eximium var. tomentosum (Solanaceae)</u>. Baileya 18:13-16.
- Eshbaugh, W. H. 1979. A <u>biosystematic and evolutionary study of the Capsicum pubescens</u> complex. Natl. Geogr. Soc. Res. Rpts., 1970:143-162.
- Eshbaugh, W. H. 1980. Chili peppers in Bolivia. Plant Genetic Resources 43:17-19.
- Eshbaugh, W. H. 1982. <u>Variation and evolution in Capsicum eximium Hunz.</u> Baileya 21:193-198.
- Eshbaugh, W. H., S. I. Guttman, and M. J. McLeod. 1983. <u>The origin and evolution of domesticated Capsicum species</u>. Ethnobiology 3:49-54.
- <u>Genetic Resources of Capsicum.</u> 1983. International Board of Plant Genetic Resources (IBPGR).
- McLeod, M. J., S. I. Guttman, and W. H. Eshbaugh. 1982. <u>Early evolution of chili peppers</u> (Capsicum). Economic Botany 36:361-368.

# **Capsicum Newsletter**, 7 (1988), 27-28.

### GESITSPLASH RI-BSOURCRIS OF PAPRIKA EFFECT INDIA (KATRAIN)

# S. JOSHI, P.C.THAKURt T.S, VE1114A AID H.C&VERMA

Indian Agricultural Research Institute, Regional Stqtinn Katrain. Kullu. HP9 175129 (India)

The work on paprika improvement has been taken up at this station t; o meet the potential market of paprika in Indi!) and abroad by establishing superior genotypes /hybrids for commercial cultivation. The worlk has been initiated following action plan of IBFGR and with the intention to safeguard and make available the genetic variability of <u>Capsicum</u> genotypes for crop improvement.

The horticultural classification of the following (table) germplasm is based as has been reported by Smith et al. (1987). These collections bavebeen documented as per standard IEPGR descriptor list. A number of collection: which has been duplicated and the seeds of 74 genotypes will be sent to NIPGR hbw Delhi India, one of the genebankst as has been designted by IBPGR, Rome. A little quantity of seed can b- made available if required for paprika crop improvement by requesting through NIPGR, New Delhi.

Table - Horticultural classification of available paprika germplasm

thick fleshed. EC 19043 or conic al.  A.Dell group-Fruit EC. 119051 Turns red at large, 7.5-1 2.5 cm EC. 119058 matutiry, mostly long, blocky, blunt EC. 14 3567 non-pungent	1.Fruit lqrge smooth	EC.12202	blocky blunt
A.Dell group-Fruit	1 6		•
large, 7.5-1 2.5 cm			
long, blocky, blunt or rectanyular. EC. 14 3567 non-pungent or rectanyular. EC. 14 3570 Russian Yellow color green when FC-157029 AC-216 immature turning ied EC.160O93 AC-217 or orange yellow at EC.174852 Kt-Pl-1 2 maturity. Mostly yellow EC. 240610 Kt-Pl-16 pungent. B. Pimento group EC.109050 'California Wonder' Fruits heart shaped EC. 129392 'Yolo Wonder' 3.7-12 cm. long, EC. 1293931 'Arka Gaurav' smooth thick walled EC 157030 'Arka Mohini' mos tly non-pungent EC. 165 8 34 'Early Bounty' EC. 93056 EC.174857 'Suttons Gem Giant' Kt-PL-13 EC.202467 'Bharat' EC.203586 'Sweet Bullnose' EC.203586 'Sweet Bullnose' EC.203586 EC.203583 Kt-2 A. waxy conical group EC.203584 Kt-PL-5 Fruits large 7,5- EC.203585		EC. 119058	matutiry, mostly
or rectanyular.	<b>C</b> ,	EC. 14 3567	-
immature turning ied         EC.160093         AC-217           or orange yellow at maturity. Mostly yellow pungent.         EC. 240610         Kt-Pl-12           'California Wonder'         B. Pimento group         EC. 109050           'California Wonder'         Fruits heart shaped         EC. 129392           'Yolo Wonder'         3.7-12 cm. long,         E C. 1293931           'Arka Gaurav'         smooth thick walled         EC 157030           'Arka Mohini'         mos tly non-pungent         EC. 165 8 34           'Early Bounty'         EC. 93056         EC.174857           'Suttons Gem Giant'         Kt-PL-13         EC.202467           'Bharat'         EC.203586           'Sweet Bullnose'         EC.203582           HC-201         2.Fruits yellow when         EC.203583           HC-202         immature.         EC.203583           Kt-2         A. waxy conical group         EC.203584           K t- PL- 5         Fruits large 7,5-         EC.203585	<u> </u>	EC. 14 3570	Russian Yellow
or orange yellow at maturity. Mostly yellow EC. 240610 Kt-Pl-12 EC. 240610 Kt-Pl-16 pungent. B. Pimento group EC.109050 'California Wonder' Fruits heart shaped EC. 129392 'Yolo Wonder' 3.7-12 cm. long, E C. 1293931 'Arka Gaurav' smooth thick walled EC 157030 'Arka Mohini' mos tly non-pungent EC. 165 8 34 'Early Bounty' EC. 93056 EC.174857 'Suttons Gem Giant' Kt-PL-13 EC.202467 'Bharat' EC.203586 'Sweet Bullnose' EC.203586 EC.203581 HC-201 2.Fruits yellow when EC.203582 HC-202 immature. EC.203583 Kt-2 A. waxy conical group EC.203585	color green when	FC-157029	AC- 216
maturity. Mostly yellow       EC. 240610       Kt-P1-16         pungent.       B. Pimento group       EC. 109050         'California Wonder'       Fruits heart shaped       EC. 129392         'Yolo Wonder'       3.7-12 cm. long,       E C. 1293931         'Arka Gaurav'       smooth thick walled       EC 157030         'Arka Mohini'       mos tly non-pungent       EC. 165 8 34         'Early Bounty'       EC. 93056       EC.174857         'Suttons Gem Giant'       Kt-PL-13       EC.202467         'Bharat'       EC.203586         'Sweet Bullnose'       EC.203586         HC-201       2.Fruits yellow when       EC.203582         HC- 202       immature.       EC.203583         Kt-2       A. waxy conical group       EC.203584         K t- PL- 5       Fruits large 7,5-       EC.203585	immature turning ied	EC.160O93	AC-217
pungent.         B. Pimento group         EC.109050           'California Wonder'         Fruits heart shaped         EC. 129392           'Yolo Wonder'         3.7-12 cm. long,         E C. 1293931           'Arka Gaurav'         smooth thick walled         EC 157030           'Arka Mohini'         mos tly non-pungent         EC. 165 8 34           'Early Bounty'         EC. 93056         EC.174857           'Suttons Gem Giant'         Kt-PL-13         EC.202467           'Bharat'         EC.203586           'Sweet Bullnose'         EC.203581           HC-201         2.Fruits yellow when         EC.203582           HC- 202         immature.         EC.203583           Kt-2         A. waxy conical group         EC.203584           K t- PL- 5         Fruits large 7,5-         EC.203585	or orange yellow at	EC.174852	Kt-Pl-1 2
'California Wonder'       Fruits heart shaped       EC. 129392         'Yolo Wonder'       3.7-12 cm. long,       E C. 1293931         'Arka Gaurav'       smooth thick walled       EC 157030         'Arka Mohini'       mos tly non-pungent       EC. 165 8 34         'Early Bounty'       EC. 93056       EC.174857         'Suttons Gem Giant'       Kt-PL-13       EC.202467         'Bharat'       EC.203586         'Sweet Bullnose'       EC.203581         HC-201       2.Fruits yellow when       EC.203582         HC- 202       immature.       EC.203583         Kt-2       A. waxy conical group       EC.203584         K t- PL- 5       Fruits large 7,5-       EC.203585	maturity. Mostly yellow	EC. 240610	Kt-P1-16
'Yolo Wonder'       3.7-12 cm. long,       E C. 1293931         'Arka Gaurav'       smooth thick walled       EC 157030         'Arka Mohini'       mos tly non-pungent       EC. 165 8 34         'Early Bounty'       EC. 93056       EC.174857         'Suttons Gem Giant'       Kt-PL-13       EC.202467         'Bharat'       EC.203586         'Sweet Bullnose'       EC.203581         HC-201       2.Fruits yellow when       EC.203582         HC- 202       immature.       EC.203583         Kt-2       A. waxy conical group       EC.203584         K t- PL- 5       Fruits large 7,5-       EC.203585	pungent.	B. Pimento group	EC.109050
'Arka Gaurav'       smooth thick walled       EC 157030         'Arka Mohini'       mos tly non-pungent       EC. 165 8 34         'Early Bounty'       EC. 93056       EC.174857         'Suttons Gem Giant'       Kt-PL-13       EC.202467         'Bharat'       EC.203586         'Sweet Bullnose'       EC.203581         HC-201       2.Fruits yellow when       EC.203582         HC- 202       immature.       EC.203583         Kt-2       A. waxy conical group       EC.203584         K t- PL- 5       Fruits large 7,5-       EC.203585	'California Wonder'	Fruits heart shaped	EC. 129392
'Arka Mohini'       mos tly non-pungent       EC. 165 8 34         'Early Bounty'       EC. 93056       EC.174857         'Suttons Gem Giant'       Kt-PL-13       EC.202467         'Bharat'       EC.203586         'Sweet Bullnose'       EC.2023581         HC-201       2.Fruits yellow when       EC.203582         HC- 202       immature.       EC.203583         Kt-2       A. waxy conical group       EC.203584         K t- PL- 5       Fruits large 7,5-       EC.203585	'Yolo Wonder'	3.7-12 cm. long,	E C. 1293931
'Early Bounty'       EC. 93056       EC.174857         'Suttons Gem Giant'       Kt-PL-13       EC.202467         'Bharat'       EC.203586         'Sweet Bullnose'       EC.203581         HC-201       2.Fruits yellow when       EC.203582         HC- 202       immature.       EC.203583         Kt-2       A. waxy conical group       EC.203584         K t- PL- 5       Fruits large 7,5-       EC.203585	'Arka Gaurav'	smooth thick walled	EC 157030
'Suttons Gem Giant'       Kt-PL-13       EC.202467         'Bharat'       EC.203586         'Sweet Bullnose'       EC.2023581         HC-201       2.Fruits yellow when EC.203582         HC- 202       immature. EC.203583         Kt-2       A. waxy conical group EC.203584         K t- PL- 5       Fruits large 7,5-       EC.203585	'Arka Mohini'	mos tly non-pungent	EC. 165 8 34
'Bharat'       EC.203586         'Sweet Bullnose'       EC.2023581         HC-201       2.Fruits yellow when EC.203582         HC- 202       immature. EC.203583         Kt-2       A. waxy conical group EC.203584         K t- PL- 5       Fruits large 7,5- EC.203585	'Early Bounty'	EC. 93056	EC.174857
'Sweet Bullnose'       EC.2023581         HC-201       2.Fruits yellow when       EC.203582         HC- 202       immature.       EC.203583         Kt-2       A. waxy conical group       EC.203584         K t- PL- 5       Fruits large 7,5-       EC.203585	'Suttons Gem Giant'	Kt-PL-13	EC.202467
HC-201       2.Fruits yellow when       EC.203582         HC- 202       immature.       EC.203583         Kt-2       A. waxy conical group       EC.203584         K t- PL- 5       Fruits large 7,5-       EC.203585	'Bharat'	EC.203586	
HC- 202       immature.       EC.203583         Kt-2       A. waxy conical group       EC.203584         K t- PL- 5       Fruits large 7,5-       EC.203585	'Sweet Bullnose'		EC.2023581
Kt-2 A. waxy conical group EC.203584 K t- PL- 5 Fruits large 7,5- EC.203585	HC-201	2.Fruits yellow when	EC.203582
K t- PL- 5 Fruits large 7,5- EC.203585	HC- 202	immature.	EC.203583
£ ,	Kt-2	A. waxy conical group	EC.203584
K t-PL- 6 12.5 cm, long, EC.203587	K t- PL- 5	Fruits large 7,5-	EC.203585
	K t-PL- 6	12.5 cm, long,	EC.203587

EC.2023588	4. Fruits long slender	EC. 222247
EC.2023589	A. Anaheim chilli	5. Fruits elongated
EC.2023590	Group-Fruits medium	to 8.5 cm long,
B. Long waxy group	To dark green,	green when
fruit 8.5-17.5 cm	Smooth, 12-20 cm long,	immature.
long, poined or	Tapering to pointed	<ul> <li>A. Serrano group</li> </ul>
blunt, thick walled	Tip flesh medium	Fruits slender,
both pungent and	Thick, sweet mild	Cylindrical often
non-pungent, turns	And pungent forms.	Slightly const-
red at maturity.	Turns red at	Ricted near
EC.114366	Maturity.	Middle, highly
EC.157031	'Sweet Banana'	Pungent, turns
EC.202469	'Cubennele'	Red.
EC. 203592	'Harris Early Giant'	
EC.203593	AC-219	Serrano
EC. 203594	N-16	
EC.203595	Kt-PL-4	B. Small hot group
EC.203597	Kt-PL-14	Fruits slender,
EC.203598	Kt-PL-15	Medium to thin
EC.203599	N-106	Walled, less
EC.203600	Pt-19-3	Than 7.5 cm,
3. Fruit broad, smooth	Ec.109048	Highly pungent,
thin walled.	EC.119048	Immature fruits
A.Aucho group – Furuits	EC.165832	Green black or
8-15 cm long, heart	EC. 173372	Dark purple,
shaped, pointed,	EC. 173374	Turning red at
thin walled, fruits	EC. 174854	Maturity.
with sweet mild and	EC. 174862	Plant C-1
pungent forms, Green	B. Long thin cayanne	Local chilli
when immature,	Group. Fruits long slender,	'Gauhati Black'
turning crimson red	medium to dark green, 9.5-25	CA-586
at maturity.	cm, characteristically	LC-4
AC-215	wrinkled or	LC-6
AC-218	irregular in shape	EC.174858
Kt-1	thin walled, mostly	6. Fruits small,
KCP-1	pungent, mature	globular to oblate
CKP-2	fruits mostly red with	thick flesh.
Kt-PL-3	a few orange yellow.	A. Cherry group.
Kt-PL-7	NP-46-A	Cherry shaped
Kt-PL-8	'Hot Portugal'	Frutis green
Kt-PL-9	'Perennial'	Turning red
Kt-PL-10	'Cluster'	Pungent.
Sel-4	'Indesian Sel'	EC.203603
Vinedale	'Pach had Yellow'	B. Tomato shaped
EC.109054	'Bunchy Orange'	Thick fleshed
EC.119049	'Kalyanpur No. 1'	Waxy or green
EC.114360	1-65	Fruits, smooth
EC.114362	LCA-206	To corrugulated,
EC.129391	LCA-235	Red at maturity
EC.165831	Kt-PC-11	Sweet or moderately
EC.174816	LC-5	Pungent.
EC. 17467	LC-8	Sel-2
EC.202468		EC.203591
Pt-19-1-2		EC.203602
1 ( 1 ) 1 2		

# REFERENCE

Smith, P.G., Villalon, B. and Ville, P.L. (1987). Hort Science, 22(1):11-13.

#### Capsicum Newsletter, 7 (1988), 29.

#### MICROSPOROGENESIS IN POLLEN STERILE CAPSICUM ANNUUM LINN.

Y.R. Bhargava Ankur Agricultural Research Laboratory 27 - New Cotton Market Layout, Nagpur 440 018 (India).

During the ontogenic development of male gametophyte in one such case of <u>Capsicum</u> annuum, spontaneous disturbances offered a possibility of closer study of the interesting anomalies occurring during meiosis. These irregularities are assumed to be due to the genotypic imbalance resulting from the inbreeding that has accompanied cultivation.

Micro-preparations from the anthers of sterile plants exhibited an expression of the desynchronisation in the meiosis of pollen mother cells. The hetero-typical meiosis resembled with the fertile analogue, being characterised by synizesis. Further, during the bomeo-,typical meiotic development, the degeneration of tapetum, continued along with the abortion of the sporogenous tissue.

Discoveries of male sterility gives the evidence that product(s) of determinants occur through the tapetum (Vasil, 1967). Similar results concerning the development of the tapetal layer(s) in the course of pollen development and its share in the origin of self incompatibility in <u>Capsicum</u> annuum was observed in the present investigations. Moreover, tht abnormal functioning of the poly-nuclear tapetal layer together with the non-viable deformed micro-spores formed a substance, which got expressively stained with the plasmic pigments inside the cavity of the anther sac. Observations exhibit, that pollen sterility in hot pepper seems to be conditioned by the nuclear genes which shape the expression of the character in the interaction with plasmic hereditary determinants inter-linked with environmental modifiers.

Literature VASIL, I.K., 1967, Physiology and cytology of anther development, Biological Review, 42: 327-373.

# **Capsicum Newsletter**, 7 (1988), 30-31.

VIABILITY OF. SWEET PEPPER POLLEN STORED AT CRYOGENIC TEMPERATURES

A. BEZOMKOVA Research Institute of Vegetable Growing and Breeding, 772 36 Olomouc, Czechoslovakia

When producing hybrid seed of Czechoslovak sweet pepper cultivar Dora F our attention was paid to a possible exploitation of pollen cryopreservation. Reliable method of central cryopreservation of male CW-line pollen and its following distribution to propagating enterprises could eliminate unfavourable influence of some factors affecting hybrid seed production as well as could also be an economic contribution.

To determine pollen germination the liquid medium supplemented with sucrose (8 %) and 30 mg.1- H BO 3 has proved itself best. Pollen viability was identified using modified flu8rescent technique by Peterson, Taber (1987). Functional capacity of the pollen was tested carrying out control pollination under normal growing conditions.

Germination of CW-line pollen stored at -50 0 C, -20 0 C and 4 a C (Graph 1) was recorded at time intervals. 0 Germination of fresh pollen was observed as the control. CW-pollen stored at 4 C was found to keep its germination for 16 days, then intense decline occurred. There was no gtatistically significant difference in germination of CW-pollen stored at -50 and -20 C. Germination and full functional capacity (tested by control pollination) was kept approximately at the same level for 66 days followed by gradual decline, nevertheless, the pollen even germinated after 120 days. Initial increase in germination of pollen stored may be due to a slight increase in pollen quality owing to gradual drying-up of pollen under low air humidity conditions.

The viability of fresh CW-pollen was ranging from 19 % to 59 % in dependence on conditions under which the pollen originated.

Table I summarizes Nalues representing the viability of CW-pollen stored in liquid nitrogen (-196 C) and results of control pollination. During first 17 days of storage the pollen viability declined (by about 50 %), however, then it was kept at nearly constant level (Graph 2) over the period up to 82 days (maybe longer), but even after this period CW-line pollen appeared to be of full functional capacity.

Initial intense decrease of viability of pollen grains can be caused by freezing method and or pollen treatment before the freezing. Therefore, our further work is to be aimed at reduction in moisture content owing to pollen predrying-up to eliminate initial decrease in numbers of vigorous pollen grains.

PETERSON R. H., TABER H. G.) 1987, <u>Technique for vital stainino of tomato pollen</u> with fluorescein diacetat, Hort. Sci, 22, 953.

Graph I Dependence f germination in pollen (stored at various temperatures) on storage

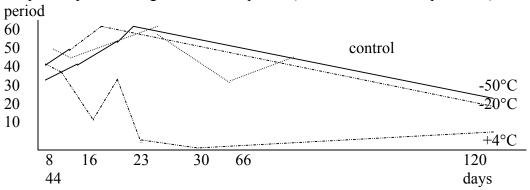
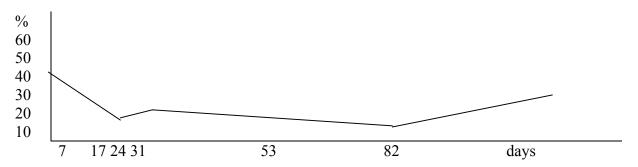


Table 1 Decline of viability of CW-line pollen stored in LN2 (-1960C) Results of control pollination

Storage	Pollen viability (%)'		Relative	Number of	Number of
period	before	after	decline of	flowers	fruits
(days)	storage	storage	viability (%)'	pollinated	obtained
0	51,36	-	-	25	22
7	59,00	40,99	30,51	5	5
17	45,11	23,16	48,66	5	5
24	52,51	23,13	55,95	5	5
31	45,11	22,38	50,36	-	-
53	53,22	20,99	61,87	5	4
82	53,22	25,33	52,40	5	5

Graph 2 Dependence of pollen viability on the period of storage in LN 2



# Capsicum Newsletter, 7 (19BB), 32.

# FUNCTIONAL MALE-STFRILITY IN CAPSICUM ANNUUM.L

N. Anand + and A.A.Deshpande +

+ Indian Institute of Horticultural Research Bangalore.

We are in the process of transferring resistance to powdery mildew (Leveillula taurica) from Capsicum baccatum var. pendulum into bell and chilli peppers, In one of the, segregating backcross progenies two plants were tallt vigoroust with a few dark green, wrinkled, blocky fruits weighing around 15g each. Closer scrutiny of the flowers revealed normal anthers which failed to dehisce. Pollen was collected from the anthers by slitting open the sides. Viability was assessed to be over 90Y.. Pollen ormination wall also normal. Ovules were observed in the ovary. However, the fruits did not yield any seeds indicating parthenocarpic develODMent. The style was almost non-existent and selfing was unsuccessful. Pollen of other lines also did not induce seed set. Pollinating styles grafted from normal flowers using lanolin paste was also of no avail.

Using pollen from this variantt successful seed set was obtained with bell and chilli pepper crosses. The flowers in F, were normal indicatinc; the recessive nature of this variant. With hopes of spotting plants with non-dehiscent anthers and v-ith normal gynceciumt the first segregating generation has been raised. Such a functional male sterile line would be of use in cutting down emasculation costs in hybrid seed production programnes.

# **Capsicum Newsletter, 7 (1988), 33-34.**

# L<sup>3</sup> GENE AS MARKER IN THE-NATURAL CROSS-POLLINATION EXPERIMENT

G. Csilldry and J. Rusk6

Research Institute for Vegetable Crops, Station Budapest Budapest P.O.Box 95., Hungary

Last three years we studied the natural cross-pollination percent in pepper, using the different not allelic anthocyanin less marker genes, and segregated to genic male sterility. The experiment fields were in Hungary and in Italy. The results suggested that the fertile flowers receiVed few pollen from the neighbour plants, that is the natural cross-pollination percent (ncp) were not so high. The minimum ncp was 1,1 %, the maximum ncp 11,3%, the average of ncp 3,8 % in the fertile plants. Csillery et al. 1986.

The separation of recessive anthocyanin less (al) hypocotyl from the dominant normal lilac <u>al+</u> hypocotyl is very simple, therefore these results came from the analysis of several thousends <u>al</u> and al+ seedlings. We hope that the results are correct, but we can not exclude that the anthocyanin less gene has some influence on the natural cross-pollination. For example in some biochemical component the <u>al</u> type of flowers, pollen or nectar are more favourable for the bees. Therefore we looked for another marker gene without any phenotypical differente.

The Aal ms-3 0 L+ line (100% anthocyanin less; 50% male sterile: 50% male fertile) - which we used in the former experiments- is TMV susceptible, but we have another line, which contain the same  $\underline{al}$  and  $\underline{M}$  gene, plus the dominant  $\underline{L3}$  gene, therefore it is homozygote TMV resistant.

The transplantation system was the following: 5 rows Aal ms-3 0 L3 items +

1 row Aal ms-3 D L+ item + 5 rows Aal ms-3 D L3 items + 1 row Aal ms-3 D L+ item etc. One row was 6 meter long and the total experiment consisted of 120 rows,.We harversted only the Aal ms-3 D L+ items, but we signed which plant was male sterile and male fertile. We measured the fruit size and then took out the seeds. The seeds were sown and the young seedlings were infected with ToMV-Ob strain in the cotyledon phase. The results are in the table 1.

it seems to me that the former results were correct and in the fertile plants the ncp is under 10% in Hungary.

Reference

CSILLERY,G. - SACCAROO, F. - UNCINI, L LEONE, A. - CHIARETTI, D. , 1986, Natural cross-pollination experiment in Italy, VIth Eucarpia Meeting on Genetics and Breeding on Capsicum and Eggplant. 45-50. p. Zaruguza (Spain)

Table 1. Natural cross-pollination experiment with Aal ms-3 0 L' and Aal ms-3 D  $L^3$  items in Nagyszenes ( Hungary ) 1988.

Items	Fruit size 11w in cm	Seed/fruit	Susceptible seedlings	Resistant seedlings	ncp %
154 fruits from sterile plants	16,2/3,6	80,5	3762	4285	100 (53,2 L <sup>3</sup> plants)
64 fruits from fertile plants	14,6/3,7	152,4	5157	79	1,5

### **Capsicum Newsletter**, 7 (1988), 35-36.

### RESULTS OF GENETIC ANALYSIS IN SWEET PEPPER (Capsicum annuum L.)

Subodb Joshi Indian Agricultural Research Institute Regionall Stationg Katrain, Kullu, H.P. 175129 India

Successful breeding programe for the crop improvement is largely related to availability of comprehensive information of the geretic architecture of plant characters sought to be improved. The present studies were therefore undertaken to work out genetic analysis in sweet pepper (a diallel set of 9x9 F1 crosses of the material planted as has been reported by Joshi, 1986) for evaluating different traits which will be helpful in evolving suitable variety(ies)/ F1 hybrids. The analysis of genetic variance components revealed significance of

both addittive and non-additive genetic variance for the expression of 11 characters studied. Genetic components of diallel have shown a relatively bigber estimates of domillant gene action and preponderance of over-dominance. This finding also gets support from the significant inbreeding depression noticed for many traits in most of the cross indicate to dominant type of gene action in sweet pepper which is a self pollinated crop, Joshi (1987). The comparative evaluation of the results on average degree of dominance for eleven characters (table) has a general agreement for major contribution by the dominance type of gene action. It is therefore sugested that heterosis breeding which is feasible in this crop because of prevalance of the high magnitude of non-addditive gene efffects for major yeild contributing traits as revealed by this study and also reported by Joshi (1986) and and many others. Imporvement by some form of recurrent selection method would also be most desirable breeding procedure for sweet pepper.

Table Comparative Evaluation of the results on average degree of dominance for eleven characters in 9x 9 diallel cross.

Characters	G raph i c al analysis	Va ri ance component anal ysis		ability variances		g Average degree of dominance	
		D	$H_1$	gca	sca	Wr-V	r (H1/D) graph
Days taken to 75 % flowering	Dominance	NS	NS	NS	HS	OD	OD
Plant height	Dominance	NS	S	HS	HS	PD	OD
Number of primary branches	Dominance	NS	NS	S	HS	OD	OD
Days to first	Dominane	NS	NS	HS	HS	PD	OD
picking	ъ.	NO	C	TIC	TTC	OD	OD
Early yield per plant	Dominance	NS	S	HS	HS	OD	OD
Length of the	Dominance	NS	S	HS	HS	PD	OD
fruit							
Circumference of the fruit	Dominance	S	S	HS	HS	PD	PD
Number of fruits	Dominance	S	S	HS	HS	PD	PD
per Kg	<b>.</b> .	3.70	3.70	***	***	-	0.5
Average frult weight	Dominance	NS	NS	HS	HS	PD	OD
Number of fruits per plant	Dominance	NS	S	HS	HS	OD	OD
Yield of fruits per plant	Dominance	S	S	HS	HS	OD	OD

S, Significant; HS, Highly significant; NS, Non-significant; PD, Partial Dominance; OD, over Dominance

# **REFERENCES**

Joshi, S., 1986, <u>Results of Heterosis breeding on sweet pepper (Capsicum anuum L.)</u>, Capsicum Newsletter, 5, p. 33.

Joshi, S., 1987. Extent of Heterosis retention and genetic varaiability in segregating generation in capsicum, Capsicum Newsletter, <u>6</u>.,

# **Capsicum Newsletter, 7 (1988), 37-38.**

### PATH COEFFICIENT ANALYSIS IN SWEET PEPPER

T. Depestrej Olimpia Gomez y J, Espinosa "LilAana Dimitrova" HorticulturalRosearch Institute Carr, Bejucal Km 33 1/20 L& Salud. Habanal Cuba

### **ABSTRACT**

A path coefficient analysis of the correlation between different characters was made using\*21 sweet pepper varietios.from different countries, planted in optimal season at "Liliana Dimitrova" Horticultural Research I.113titute. A causal system was used in which yield per plant was the effect. There were high direct effects of mean fruit weight, number of fruits per plant and fruit width on yield pointing out the Importance of these characters in pepper breading. The absence of corrolation of these characters with yield was due in this case to high negative indirect offects, on these characters studied in this paper.

Table 1. Direct and indirect effects on yield.

Plant	Plant	Fruit	Fruit	Total Length/	correlation Pericarp	Soluble	PH	No	Mean
height	width	length	width	width	thickness	solids		fruits/ plant	fruit weight
0,2369	0,2595	0,2159	-	0,1534	-0,2247	-0,0074	0,2270	0,3297	0,1485
			0,0883	Dire	ect effects				
0,0775	0,2053	0,4295	0,9182	-0,3243	0,2043	-0,1242	0,1803	0,9639	1,0946
0,0775	,	ntial effec	,	0,5215	0,2013		ffect: Plan		1,0010
	0,0409	-	-	-0,0140	-0,0462	0,0034	-0,0082	0,0125	0,0040
	,	0,0221	0,0075	,	,	,	,	,	,
		•		I.E. F	Plan Width				
0,1084		-	-	-0,0231	-0,1381	-0,0088	-0,0645	0,0479	-0,0271
		0,0735	0,7032						
					ruit Length				
-0,1229	-		-	0,3539	0,1484	0,0908	0,1886	0,0794	-0,0669
	0,1539		0,1003	I D D	<b></b>				
0.0000				1.E. F -0,6547	ruit Width 0,4609	0,0397	-0,0152	0.6590	0.7269
-0,0898	0,3145	0,2144		-0,0347	0,4609	0,0397	-0,0132	-0,6580	0,7368
	0,5145	0,2144		IFI	ength/width				
0,0589	0,3653	_	0,2312	1. L. L	-0,0042	-0,0420	0,0911	0,1781	-0,1881
0,000	0,5055	0,2673	0,2312		0,0012	0,0.20	0,0011	0,1701	0,1001
		*,= * / *		I.E. Peri	carp thicknes	S			
-0,1213	-	0,0703	0,1021	0,0025	1	0,0610	0,0338	0,1193	-0,0996
	0,1368								
					oluble solids				
-0,0055	0,0053	-	-	-0,0161	-0,0372		0,0064	0,0094	-0,0138
		0,0262	0,0053	_					
0.0001		0.0501			.E. PH	0.0002		0.0551	0.0255
-0,0991	-	0,0791	-	0,0506	-0,0299	-0,0093		-0,0551	0,0375
	0,0566		0,0029	LEM	o fruits/plant				
0,1559	0,2250	0,1782	_	0,5295	-0,5653	-0,0735	0,2947		-0,7533
0,1339	0,2230	0,1762	0,6908	0,3293	-0,3033	-0,0733	0,2347		-0,7333
			0,0700	I E Mea	an fruit weigh	nt			
0,0575	_	_	0,8784	-0,6352	0,5364	0,1221	-0,2282	-0,8555	
-,,-	0,1447	0,1704	-,-,-	-,	-,	-,- <b></b> -	-,- <b></b> -	-,	
	,	,							

# **Capsicum Newsletter**, 7 (1988), 39-40.

GENETIC, CONTRIBUTIONS TO HIGHER PRODUCTIVITY AND STABILITY OF YIELD IN RED PEPPER.

V.P. TEWARI Division of Genetics Indian Agricultural Research Institute, New Delhi\*

Chilli varieiy 'Posa JWalal possessing field tolerance to viral diseases with super heavy yield has pla ed a significant role in stabilising 'chilli production in India Trie role of 'Pusa JWalat and other Improved chillies is shown in histo ram in which the varieties under distribution by National Seeds Corporation are shown by solid lines. 'Pusa JWalal is a very popular variety with greater acreage as compared to other cultivars all over the country, The role of Improved chillies has been shown in three distinct phases of 6 years each:,. The increase in productivity and stability is seen in phase II and phase 114 the post release periods-of 'Pusa Jwalal; the superior charactors which have been mainly responsible for enhancing yield potential and the stability of production are given belows

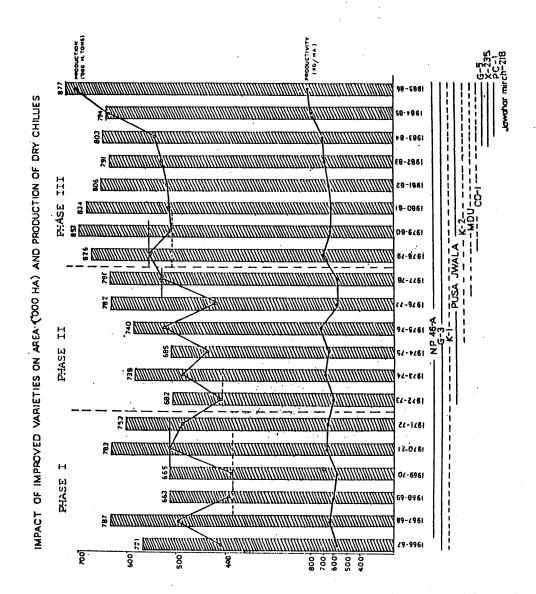
- 1. The virus tolerance of 'Pusa Jwalal ha's been mainly responsible for stabilizing production at National levelt since most of the varieties in cultivation we susceptible to viral diseases (Tewari,, g.Ramanujan, 1974).
- 2. 'Fusa Jviala I has given better performance when grown under better agronomic management practices as a result of greater respond to inputs (Tewari, 1987).
- 3. The higher harvest index has-also contributed to higher productivity of Pusa Jwalal as compared to other chilli cultivars (Monkar Rao & Gupta 1981).

### REFERENCES

Chhonkar, P. Rao Po Venkata and Gupta, C#R- (1981). Variability in harvest index (HI) and,the association of HI and economic sink with biological yield and components of non-economic sink in chilli (<u>Capsicum annuum L.</u>) Haryana J-P Hort& Sci. 10 (1-2): 107-110.

Tewari, VI.P. (1987) -11Pusa Chillies in stabilising chilli production (Abs.) pp. 21-22 National Symposium, "Science Industries – Present, Scenario, Problems and Prospects" Association of Food Scientists and Technologists, Delhi- Chapter.

Tewari, V.P. and Ramanujami Si (1974) Grow JWala - A disease-resistanto high-yielding chilli. Ind. Fmg. 24. (1): 20.



# Capsicum Newsletter, 7 (1988), 41.

GENETIC IMPROVEMENT OF CAPSICUM CONTENT IN HOT PEPPER (<u>Capsicum frutescens</u> L.)

V.P. TEVJARI Division of Genetics Indian Agricultural hesearch Institute, New Delhi.

Indian chillies have moderate pungancy with dapasaicin 0.2 TO 0.3 per cent and are not susitable for the manufacture of high capsicin oleoresin for pharmaceuticals and export. The capsaicin content of 'Pusa Jwala' is 0.7 per cent, thus is a prized raw material for manufacture of high capsaicin oleroesisn in the owrld market (Govindrajan 1985).

Almost all the chilli cultivars planted on field scale in India belong to Capsicum annuum. They are usually early maturing, grown as annual and are less pngent than perrenial chillies. The perrenial chillies. The perennial chilli and are rarely cultivated on field scale are known as 'bird chillies' and belong to <u>C. frutescens</u>. These highly pungent chillies are official the British pharmacopaea and find maxiumum use I pharmaceuticals. The production of 'bird chillies' is rather limited because of poor yields and difficulty in harvest.

Realising the value of bird chillies intensive efforts have been made to select superior lines in population of "bird chillies'. 'Pusa Sadabahar' (PSP-11) is a superior quality chilli with 12.0 per cent capsaicin content in oleoresin as copared to 8.0% of capsicin in besides use as green & dry chillies it can also be used for the manufacture of chilli oleoresin (Anonymous, 1986). This variety opened a new era in chilli deelopment, since the earlier demands of oleoresin chillies wit 3% capsaicin seems to have vanished but the demands for oleoresin wit 6-10% capsaicin is increasing in the owrld market. 'Pusa Sadabahr' with 50 per cent more capsaicin in oleoresin as compared to 'Pusa Jwala' may prove to be an outstanding raw material for the manufacture of high capsaicin oleoresin for export.

### REFERENCES

Anonymous. (1986). Annual Report, Indian Agricultural Research Institute, New Delhi.

Govindrajan, V.S. (1985). Capsicum - Production, Technology, Chemistry and Quality - Part H. Processed Products, Standards, World Production and Trade. CRC Critical Reviews in Food Science and Nutrition 21 (3) 207-288.

# **Capsicum Newsletter, 7 (1988), 42-43**

# HERITABILITY IN SWEET PEPPER

F.C. Thakur Indian Agricultural Research Institute Regional Station Katrain – 175129 India

The predirtive role of heritability values is an important function in genetic studies of lant characters. This apect can be usilized for aking selection in sweet pepper more effective. Estimates of hetitability for yield and its components were computed by the method proposed by Warner (1950); Right varieties of sweet pepper their F1, F2, BC1 and BC2 generations were used in the present investigablion conducted during the year 1980.

Estimate of heritability for days to first haresting was the highest. This was followed by average fruit weight, plant height, number of branches per lant, fruit shape index, number of fruits per plant, days to flowering and flesh thickness respectively (Table-1). Heritability estimates for early and total yield were medium which coincided with the findings of Abou-Kl-Fdl (1979). Since yield is a complex character it is liable to have more invironmental influence resulting in to low or medium estimates of heritability.

Sumarized informatio from the present studies indicated that selection for earliness based on days to flowering and days to flowering and days to first harveting would be quite effective. The prospects of imporvement in rest of the characters except early and total yield per plant are also high. Since average fruit weight and number of fruits per plant the major component of yield have higher estimates of heritability, selection based on these characters would bring considerable improvement in yield.

### References

About-51-Fadl, I.A. 1979. Improvement of some economic characters in chilli (<u>Capsicum minimum</u> Boxb) Alexandria J. Agric. Res. 27 (2): 471.

Warner, J.N. 1950. A method of estimating heritability. J. Agron., 44: 427-38.

Table –1 Estimates of heritability for yield and its components in sweet pepper.

	Character	Heritability
1.	Days to flowring	68.93
2.	Plant height	75.67
3.	Number of branches / plant	73.66
4.	Number of fruits / plant	70.72
5.	Average fruit weight	77.43
6.	Fruit shape index	71.03
7.	Flesh thickness	67.37
8.	Days to first harvesting	78.93
9.	Early yield / plant	54.79
10.	Total yield / plant	57.91

# **Capsicum Newsletter, 7 (1988), 44-45.**

RESULTS OF SOME QUALITY ASPECTS IN HOT PEPPER PROCESSING IN TUNISIA.

A. MOUGOU, N. FILALI, H. VERLODT & Y. HARBAOUI Laboratoire de Cultures Maraich6res Institut National Agronomique de Tunisie 43, Av. Charles Nicolle 1002 Tunis-Bdlvdd6re - Tunisie

Pepper is an important vegetable crops in Tunisia and is used as green pepper, red powder or as "Harissall, which is a hot paste. The pepper at complete maturity is very important for processing.

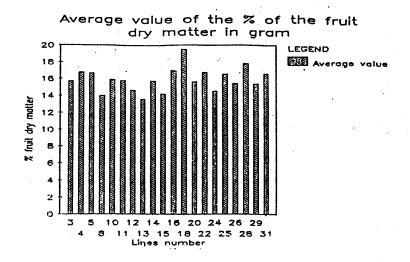
A genetic programme for a processing pepper started since 1978. The aim of this study is to create a variety easy to harvest including the genes ep(easy picking), up(straight fruit), fa(fasciculatum) and the gene c (high pigment concentration); and regarding the technology needed to produce "Harissall, the acidity is also taken into account.

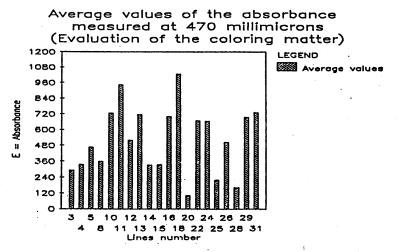
For this purpose, we made crosses between three varieties 'Anaheim Ml,'SM 477'( Var. fasciculatum) and'LPf.

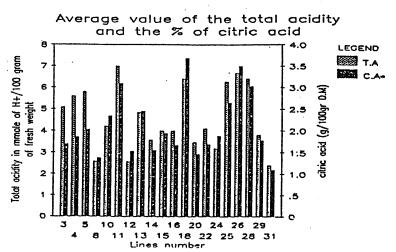
Twenty F breeding lines were selected for studying morphological anY biochemical parameters. We present hereinafter, three parameters nearly correlated with processing pepper, either red powder or "Harissall i.e. dry Matter, Absorbance and Acidity.

Preliminary observations show that the response of the lines tested is very heterogeneous. In fact, some lines presented good results in dry Matter and Absorbance but high level of Acidity; in this case, this lines have predisposition for red powder processing. As shown in Fig. 1 & 2, the lines 10, 11 and 18 presented good average values.

Some other lines further presented good values of Acidity. These Values satisfy the Tunisian norm's expressed as Citric Acid which do not exceed 1.8% of the dry Matter. The lines 22, 29, and 31 presented good results either for use as red powder or "Harissa" processing.







# Capsicum Newsletter, 7 (1988), 46.

GENOTYPIC VARIABILITY IN FRUIT CHARACTERISTICS OF PEPPER (<u>Capsicum</u> spp.)

S.U. Adamu and S.G. Ado

Department of Plant Sciencet Institute for Agricultural Researcht Ahmadu Bello University, P.M.B. 1044, Zariat Nigeria.

Ten cultivars of <u>Capsicum</u> annuum L. and fifteen cultivars of <u>C. frutescens</u> L. were grown in a randomized complete block design with four replications for <u>C. annuum</u> and three replications for <u>C. frutescens</u> at Samaru (11°11'N; 07°38'E).

Data were collected on six fruit traits for <u>C</u>. annuum and eight fruit traits for <u>C</u>. frutescens. The traits which showed high levels of variation were total fruit number per plantv weight per fruit and yield per plant in <u>C</u>. annuum while <u>in.C</u>. frutescenst the traits with high levels of variation were weight per fresh fruit, 100-seed weight\* fresh fruit yield per plant# total fruit number per plant and dry fruit yield per plant,

Analysis of variance indicated highly significant differences for all the traits in <u>C. annuum</u> but in <u>C. frutescens</u> total fruit number per plant and 100-seed weight did not show significant differences among the cultivars. The highly significant differences indicated the presence of genotypic variability in the cultivars.

### **Capsicum Newsletter**, 7 (1988), 47-48.

# PRELIMINARY SURVEY OF CHILI CULTIVARS (Capsicum spp)

Ricardo Gomez Fuentes1

Walter Canessa Mora<sup>2</sup>

- 1. Ministery of Agriculture and Cattle Raising, Costa Rica.
- 2. University of Costa Rica, Atlantic University Center; Turrialba.

In-the "Fabio Baudrit Agricultural Experimental Center" a farming study of twelve chili varieties was done. This survey took into consideration agronomic aspects such as some fruit characteristics and yield.

It was found that the "8995" and "6642" cultivars showed the largest amount of fresh fruits.

The greatest production of dry fruits with an average capsaicin content was obtained by growing the "781011 variety. But it proved a low yield of fresh fruits and undersirable properties in regard to blooming days and the poor visibility of the fruit exposure degree in plants.

The content of the capsaicin alkaloid in dry fruits was related to the diameter, length and thickness of fresh fruits. It was also discovered that there is an inverse relation between the alkaloid percentage and these characteristics.

Finally, it was not found any significative connection among the fresh fruit quantity and plant height to the capsaicin content.

AMANTHA S.T.S. et al., 1960. Capsaicin sontents of chili varieties, Current Science, 7:271.

BALBAR R. et al., 1968. The capsaicin content of capsicum fruis at different stages of maturity, Lloydia, 31:271.

FERNANDEZ S., 1984. <u>Caracterizacio'n gulmica agron6mica preliminar de 73 "tipos" de chile picante (Capsicum sP2) de la colección CATIE</u>. Tesis Lic. Tecnologla de Alimentos. San Josó, Costa Rica, Universidad de Costa Rica. 70 p.

KATOP, TANAKA N., 1977. <u>Studies on fruit set and development in Capsicum</u>. I Fruiting behaviour, Horticultural Abstracts, 43(4):221.

Table 1. Evaluation on chilli cultivar characteristics according to the 5% Duncan test.

			<u>VARA</u>	IABLES			
CULTIVARS	TOTAL	PLANT	FRUIT	FRUIT	FRUIT	DRY FRUIT	DRY FRUIT
	AMOUN	HEIGHT	DIAMETER	LENGTH	THICKNESS	YIELD BY	CAPSAICIN
	T	AVERAG	AVERAGE	AVERAGE	AVERAGE	KG/500 g	CONTENT
	TON/HA	E	cm	cm	mm	OF FRESH	%
		cm				FRUIT	
6642	10,68ab <sup>1</sup>	55,30bc	2,38b	7,15d	3,54a	0,08235f	0,1875d
7810	5,04c	56,70bc	1,04e	3,85gh	1,16gh	0,22078a	0,3700b
7813	7,83abc	50,62c	2,65a	7,93c	2,21d	X	X
8052	7,53abc	57,23bc	0,73f	5,34e	1,12gh	0,16255b	0,4275a
8064	4,09c	53,28bc	1,76c	5,29e	3,05b	0,10120e	0,2900c
8995	10,90a	53,49bc	1,89c	11,18a	1,70f	0,13502d	0,1225e
9115	8,77abc	56,97bc	2,69a	3,09i	2,09de	X	X
9925	6,86abc	57,62bc	1,12e	4,17g	1,35g	0,14175cd	0,4200a
10078	8,03abc	48,18c	1,47d	4,66f	2,62c	X	X
10628	7,43abc	58,23abc	0,74f	5,24e	0,99h	X	X
10916	7,86abc	63,06ab	0,84f	3,66h	0,89h	X	X
Malayo	8,05abc	68,79a	1,82c	10,02b	1,89ef	0,15032bc	0,1775d

<sup>1.</sup> Cultivars followed by the same letter do not show any statistical difference. \* No tests were done on these variables.

**Capsicum Newsletter, 7 (1988), 49-50.** 

**RESULTS OF HETEROSIS BREEDING ON CHILLI** (CAPSICUM ANNUUM L.)

R.S. Mishra, R. E. Lotha, S. N. 1.1ishra, PX. Paul and H.N-Mishra

Department of Horticulture, prissa University of Agriculture and Technology, Bhubaneswar-751003 (India)

In a diallel analysis, the performance of 45 F1 hybrids involving 10 chill-4 cultivars selected from divers, groups were compared to estimate the extent of heterosis for yeild nd its components. The material wa planted at Horticultural Research Station, Orissa University of Agriculture and Technology, Bhubaneswar during Rabi 1987-38. Results revealed (Table) that the mean of F1 hybrids was more than that of parents in all the characters except in days to 50% flowering and days to 50% maturity, because of early flowering and early maturity. The best performing F1 hybrids were in general better than their respective best parents. There was high degree of heterosis for dry yield per plant. In order of merit J-219 x C.A. 586 'Pusa Jwala' x 'Sindur' and B-R. 'Red' x G-4 hybridds appear to be best performing for dry yield per plant with 110.38, 98.11 and 89.79 per cent heterosis over their respective best parents. One of the significant findings of present study was that crosses of poor x poor yielding parents showed the maximum heterosis over fruits per plant. The same is also true with repsect to number of fruits per plant. It would be worthwhile to exploit heterosis of the best crosses fro dry yield per plant and number of fruits per plant through heterosis breeding which is quite feasible in this crop due to its per hectare low seed rate condiderable high number of seeds caan be obtained from a single fruit.

49

Table – Mean values in parents, F1 hybrids and their heterosis percentage for quantitiative characters in chilli

Character	Mean		Average heterosis percentage	Top parent (value)		heterosis (value)		Best perfe	orming F	F <sub>1</sub> hybrid
	Parent	$F_1$	percentage			Combination	Value	With heterosis % over better parent		
Plant height (cm)	42.33	43.40	2.527	K.C.S-1	(49.67)	Sindur x Lam-x-235	53.38	22.43**		
Plant spread (cm)	35.12	35.76	1.822	K.C.S-1	(44.45)	J-218 x S- 118-2	46.00	36.49**		
No. of primary branches	3.77	4.56	20.951	Pusa Jwala	(4.33)	Pusa Jwala x Lam-X-235	6.30	75.00**		
50% flowering (day)	29.53	25.88	-12.360	Pusa Jwala	(24.00)	J-218 x Lam-X-235	15.33	-45.23**		
50% maturity (day)	82.50	73.99	-10.315*	K.C.S-	(75.67)	K.C.S-1 x Sindur	63.00	-27.62**		
Fruit length (cm)	8.21	9.23	12.424	B.R. Red	(10.53)	J-218 x C.A. 586	11.79	63.85**		
Fruit circumference (cm)	3.15	3.46	9.841	Sindur	(3.80)	S-118-2 x Lam-X-235	4.02	47.07**		
No. of fruits per plant	30.03	33.26	10.756	Lam- X-235	(42.40)	J218 x C.A. 586	48.02	66.66**		
Weight of 10 fresh fruits (g)	31.40	32.35	3.025	K-2	(38.07)	B.RRed X S-118-3	43.43	50.98**		
Weight of 10 dry fruits (g)	.7.73	8.22	6.338	K-2	(9.33)	S-119-2 x Pusa Jwala	10.03	56.77**		
Dry yield per plant (g)	23.32	28.05	20.283	Lam- X-235	(31.19)	J-218 x C.A. 586	41.82	110.88**		
Seed weight per fruit (g)	0.36	0.39	8.34*	Sindur	(0.44)	S-118-2 x Pusa Jwala	0.47	85.52**		
No. of seeds per fruit	58.61	66.67	13.752**	J-218	(73.07)	S-118-2 x Pusa Jwala	85.57	80.01**		
Weight of 100 seeds (g)	0.57	0.61	7.017**	K-2	(0.64)	B.RRed x S-118-2	0.82	51.85**		

<sup>\*</sup> Significant at 5% level \*\* Significant at 1% level

# Capsicum Newsletter, 7 (1988), 51.

DEVELOPMENT OF A DETERMINATE9 CLUSTERED BELL PEPPER FOR ONCE-OVER HARVEST

Kenneth R. McCammon Phyto Dynamics, Inc., 624 S. 775 E., P.O. Box 5418 Lafayette, IN 47903 USA

'Efforts to develop a Bell Pepper cultivar suitable for once-over hand or mechanical harvest have been conducted by numerous researchers in the past. Problems associated with this plant archetype include small fruit size and sunscald of the fruit caused by poor foliar coverage.

Crosses made in 1985 between IMI-2211t a determinate "Umbrella" yellow banana pepper, and 'Early Thickset', a hybrid green bell pepper, have yielded several promising lines. These A and F7 lines exhibit early maturity, a concentrated set of 3-5 medium sized (approximately 6cm x 9cm), bell-shapedp yellow-green fruity and adequate foliar development to protect against sunscald. These lines would be suitable for short season, high density plantings.

Additional crosses between these and other lines are being evaluated in an effort to select higher yielding isolates with multiple disease resistances and dark green fruit color.

# References

Honma S., 1986. MI-221 and MI-600 PeP2er Breeding Population HortScience, 21(6):1469.

McCammon K.R., Honma S.9 1983. <u>The Inheritance of the "Umbrella" Branching Habit in Peppers</u>, Capsicum annuum L., Capsicum Newsletterp 2, 36.

# **Capsicum Newsletter, 7 (19B8), 52-53.**

GENE ACTION IN SIX CROSSES OF PEPPER (Capsicum annuum L.)

S.G. Ado

Department of Plant Science, Institute for Agricultural Researchq Ahmadu Bello University, Zaria, Nigeria.

Six different crosses were made between five parental varieties obtained from local farmers. The F 1 Is were raised and advanced to F 2 Is. The five parents, the six F 1 Is and their F 2 Is were grown in the field in order to find out the relation between the performance of the plants in the three generations under normal agricultural practice. The results were used to study the nature of gene action governing the three traits considered.

Table 1 shows mean performance of the three generations in the crosses. Yield per plant indicate that the F1 of the cross S02 x K.D3 was higher than either of the parents and intermediate between tile parents in the other five crosses. In all crosses the F1, yields were higher than the respective mid-parent values. This indicates partial dominance of the higher yielding pa'rants. The F2 yields were lower than the corresponding F1, yields in all crosses even though the differences were small. The absence of inbreeding depression in tile F2 Is relative to the F1 is suggests that considerable additive genetic variation is available for yield per plant in the crosses.

For plant height, in three crosses, the F1 is were shorter than their respective mid-parent values indicating partial dominanatof the short parents. In four of the crosses, the mean heights in the F2 Is were less than the F1 is indicating some degree of inbreeding depression.

For days to maturity, in two crosses, the F1 Is were later maturing than their late paxents indicating over-dominance for the character.

Table 1: Mean performance of three generations for three traits in six crosses of pepper (Capsicum annuum L.)

Characters					Character				
Cross	Genera	Yield/	Plant	Days	Cross	Genera	Yield/	Plant	Days
	tion	plant	height	to		tion	plant	height	to
		(g)	(cm)	flower			(g)	(cm)	flower
	P1*	236	60	87		P1	230	47	85
	P2	230	47	85		P2	236	60	87
KD3 x	F1	235	53	84	SO2 X	F1	240	55	84
SO2					KD3				
	MP	233	54	86		MP	233	54	86
	F2	234	50	83		F2	236	56	85
	P1	310	50	85		P1	245	57	87
	P2	236	60	87		P2	310	50	85
KD4 x	F1	235	64	88	KN3 X	F1	284	55	85
KD3					KD4				
	MP	273	55	86		MP	278	54	86
	F2	284	56	84		F2	283	54	84
	P1	210	50	85		P1	245	57	87
	P2	300	50	90		P2	230	47	85
KD4 x	F1	307	48	89	KN3 X	F1	240	56	89
SO1					SO2				
	MP	305	50	88		MP	238	54	86
	F2	305	46	88		F2	238	55	87

<sup>\*</sup>P1 = Parent 1, P2 = Parent 2 (male), F1 =  $1^{st}$  filial generation, MP = mid-parent, F2 =  $2^{nd}$  filial generation.

# **Capsicum Newsletter**, 7 (1988), 54-55.

PIGMENT FRUIT SPECTRMI OF F 1 AND 13C 1 P 2 ITYBRIDS BETWEEN  $\underline{\mathsf{CAPSICUM}}$ 

ANNUMI AND C.CHINENSE

M. Chalukovaq R. Pundeval E. Lukarsica Institute of Genetics, BAS Sofia 11139 Dulgaria

Carotenoid pigments of ripe F<sub>1</sub> and BC<sub>1</sub>P<sub>2</sub> hybrid fruits from the cross between red fruited C.annuum f.nigrut and orange fruited C..chinense were extracted and separated by TLC after the previously described method (Chalulcova et al. 1987). TLC carotenoid pigment spectra of the parental species and of a part of the investigated hybrid plants are given in Fig. 1. The pigment composition of F 1 was homogenous and similar to that of tho. red fruited parent with certain differences in the context ratio of some pigments. As compared to C.anxiuwn the part of component 3 was higher, while that of components 10-11 was lower. Two groups of fruit color segregation were observed in PC I P 2 0 Red fruited plants had the same qualitative carotenoid composition as the cultigens, but considerable quantitative differences were available. The share of 13-carotene and of yellow xanthopbyls increased on account of the red xanthopbyls. Orange fruited plants had the same qualitative pigment composition as C.chinense, but quantitative differences were also evident. The ratio between components 2 and Avas similar to that of C.annuum. and in some DC I P 2 plants the share of component 3 Was very high.. A part of the hybrids differed from one another and from C.chinense in their content of components h- $\theta$  as compared to the level of component group 7-9. The discussed experimental results show that hybridization between C annuum and C chinense leads to considerable changes in the phenotypical expression of the genes controling the separate stages of carotenoid biosynthetic pathway.

REIFERENCES C"ALUKOVA M. I PUNDEVA R. p LUICARSKA E. 9 19879 TLC-spectrzx of caroL-enoid fruit pigment-s in some 2epper speciesp Capsicum Newsletterp 6, 21-22.

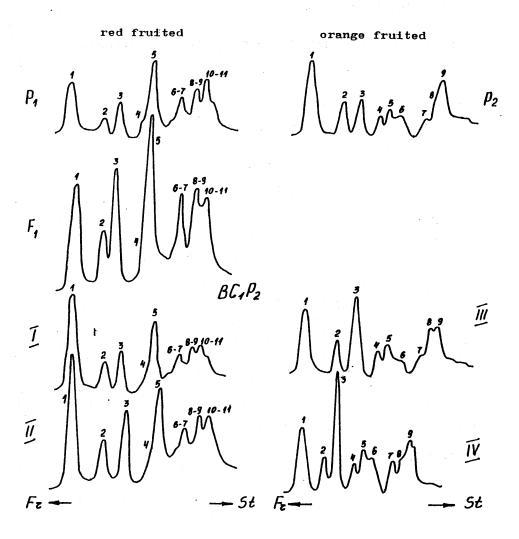


Fig 1. TLC-caratinoid fruit spectra of p1,  $P_2$ ,  $F_1$  and  $BC_1P_2$ . Pigments of red fruits:  $1-\beta$ -carotene; 2,3,7,9- yellow xanthophylls without epoxide groups; 4,5,6,8,10,11- red Xanthophyls (capsanthin, capsorubin, etc.). Pigments of orange fruits:  $1-\beta$ -carotene; 2-9- yellow xanthophylls: 2,3,8- without epoxide groups; 4,6,7- with one epoxide group; 5-9- with two epoxide groups. (Pigments with similar characteristics – mobility, colour, absorption spectra, are designated by the same number)

**Capsicum Newsletter**, 7 (1988), 56-57.

# RELATIONSHIP BETWEEN POSTHARVEST WATER LOSS AND EPICUTICULAR WAX OF PEPPER FRUITS

M. Banaras, N. K. Lownds, and P. W. Bosland Department of Agronomy & Horticulture, New Mexico State University, Las Cruces, New Mexico 88003-0003, U.S.A.

Water loss appears to be the major factor limiting postharvest longevity of pepper fruits (5) and, therefore, fresh market distribution. Marked varietal differences in rates of water loss were observed and must be understood to optimize postharvest life and marketability. Fruits, like other aerial plant parts, are covered with a cuticle, composed of biopolymer cutin and embedded wax with epicuticu I ar waxes on the outer surface, which serves as the major barrier to moisture loss (2, 3, 4, 6). Thus, differences in surface morphology of pepper fruits may affect water loss and postharvest longevity.

The epicuticular wax content and percentage weight loss of three pepper varieties, 'Keystone' (bell pepper), 'NuMex R Naky' (long green) and 'Santa Fe Grande' (yellow wax) were determined. Epicuticular wax content was determined by removing 250 disks (2 cm diameter) from mature fruits (4 disks per fruit) of each variety and rinsing the disks (outer surface only) for 5 seconds in 4 successive 80 ml portions of chloroform. The washings from 250 disks were evaporated to dryness at 400C and the weight of wax measured (1). Fruit weight loss was determined by recording the weight of six fruits of 'Keystone' and 'NuMex R Naky' and thirty fruits of 'Santa Fe Grande' divided into three replications. Data were collected daily and expressed as percent weight loss.

Our results indicate that of the three pepper varieties tested, 'Keystone' had the greatest amount of epicuticular wax and the lowest rate of water loss (Table 1). 'NuMex R Naky' and 'Santa Fe Grande' had markedly 1 ess epicuticular wax and lost water at considerably higher rates.

These findings suggest that developing pepper types with greater amounts of epicuticular wax will provide an approach to extending their postharvest life.

Table 1. Epicuticular wax content (at harvest) and percent weight loss for three pepper varieties stored at 80°C for 5 days.

Varieties	Epicuticular	Weight loss	
	wax		
	Vg/cm2		
Keystone	129.6	1.7	
NuMex R Naky	73.6	2.7	
Santa Fe Grande	19.5	4.4	

# Bibliography:

- 1. COREY, K. A., SCHLIMME, and CHANEY, N. A. 1988. <u>Changes in gpicuticu lar wax on watermelon fruits during ripening.</u> HortScience 24(4),730.
- 2. ESPELIE, K. E., CARVALHO, S. C. and KOLATTUKUDY, P. W. 1982. <u>Effects of commercial waxing on the content and composition of total wax and on diffusion resistance of 'Delicious' apples.</u> HortScience 17(5),779.
- 3. KOLATTUKUDY, P. E. 1980. Biopol-yester <u>membranes of plants: Cutin and suberin.</u> Science 208,990.
- 4. KOLATTUKUDY, P. E. 1980. <u>Cutin, suberin and waxes p. 571-645. 1 n: P. K. Stumpf</u> (ed.) Thg-biochemistry of plants. Vol: IV, Academic ~r-ess, New York.
- 5. LOWNDS, N. K. and BOSLAND, P. W. 1988. <u>Studies on postharvest storage of pepper</u> fruits. HortScience, 23(3),71.
- 6. SCHONHERR, J. 1976. <u>Water permeability of isolated cuticular membranes: The effect of cuticular waxes on diffusion of water</u>. Planta. 131,159.

### Capsicum Newsletter, 7 (1988), 58-59.

### EFFECT OF STORAGE PERIOD ON GERMINATION OF SWEET PEPPER SEEDS

P.C. Thakur, S. Joshi, T.S. Velma and K.S. Kapoor

Indian Auricultural Research Institute, Regional Station, Katrain – 175129 (H.P.) India

Germination of seed is affected by phsiological changes associated with aging and environmental factors like temperature and relative humidity. Somos (1984) has reported deterioration in germinating ability and vigour of paprika seed if stored longer than one or two years. Therfore, present investigation was concluded to find out the effect of aging and safe maximum storage period for sweet pepper seeds.

The sampls considered of 400 seeds of each cultivars of sweet pepper viz. 'California Wonder', 'Russian Yellow' and 'Vinedale' having 6-7 per cent mositure. Seeds in brown waxy paper envelops were stored in steel racks under room temperature )2-26C, RH 45-76%) for periods of 1-5 years at this station situated in temperature climate. Germination tests were carried out at  $20 \pm 2$  °C during 1989 as per procedure given by Aggarwal (1980).

Seed stored for various periods showed significant differences in germination (Table). Germination started from 6-8 days and was over after 16-18 days for the seed stored from 1-3 years, while 4 and 5 years of storage it began after 8-12 days and was completed in 22 days. The older seeds took more time for germination due to reduced vigour. Bognar (1959) also reported that six years storage of paprika seeds emerged in 22 days. Germination ranged from 29.0 – 92.0 per cent. The aging effect might have resulted into poor and slow rate of germination. The decline in germination for three years of storage varied fro 12.5 to 20.3 percent among varieties, however, there was steep decrease (51.9-68.4) in 5 years of storage.

Summarised information revealed that seed stored till third year under temperate climate may be utilized safely as it retains the optimum germination standard. Thereafter the aging process considerably reduces and delays germination.

#### REFERENCES

AGGARWAL, R.L., 1980, Seed Technology, Oxford and IBH New Delhi, p. 449-74.

BOGNAR V., 1959, Observations on germination of paperika originating from seeds of various age, size, and weight, Manuscript Budapest.

SOMOS, A., 1984, The Paprika. Kaltura, Budapest, p. 271.

**Capsicum Newsletter**, 7 (1988), 60-61.

# STUDIES ON BIMAIEMICAL CHANGES ON DETERIORATION IN BELL PEPPER SEEDS

# S.D.Doijode

# Indian Institute of Horticultural Research, Bangalore-560080;India

Bell pepper (<u>Capsicum annuum</u> L.) seeds are short; lived under ambient conditions. Reduction in germination is widely accepted criterion for the seed deterioration, which is predominantly governed by storage conditions. High temperature and mositure hasten the process of deterioration. It is also associated with changes at cellular level which increase electrolytes leaching (Doijode, 1985). The present experiment was conducted to enhance seed longevity by evaluating storage temperatures, and study biochemical changes in seed in relation to loss of viability.

#### Materials and Methods

Seeds of bell pepper cv 'Arka Mohint' were extra~ted from fully ripe fruits and dried to 6.5% moisture. These seeds were packed in paperfoil-polyethylene laminated bags and stored at 5°C-18°C and ambient temperature. Seeds were tested as per the ISTA procedtire and seedling vigour was compared by means of seedling dry weight. For biochem ical analysis seeds . were surface sterilized with 0.1% mercuric chloride, washed with sterile water, - dried and soaked In 10 nil sterile water for 18 h at 25°C. Electrical conductivity, soluble sugars and free amino acids were determined in seed leachates and dehydrogenase activity hi seeds after five years of storage.

### Restilts and Discussion

Seed longevity significantly differed with the storage temperatures. The germination was more than 96% in seeds stored at 5°Cand -18° C as compared to zero in ambient stored seeds (Fig. 1). Low temperature storage maintains seed viability for five years; the dry weight of seedling was higher in seeds stored at -18°C than 50 C. Leaching of electrolytes was more in ambient stored seeds. Similarly loss of soluble stigars and free amino acids were greater in the leachates of ambient stored seeds as compared to seeds stored at 5°C and -18°C.

Dehydrogenase activity was highest in seeds stored at -18°C followed by seeds stored at 5°C. Loss of gertninability was positively correlated with the extent of leakage, which was owing to the damage caused to the cell membrane (Schoettle and Leojold, 1984). These biochemical parameters are useful in quick determination of seed viability. Seed quiality was preserved by the low temperature in 'bell mpper and seed longevity was enhanced to five years by packing seeds in laminated bags stored at 5°C and -18°C.

### References

Doijode, S. 1). 1985. 006n seed quality in <u>relation to seed deterioration</u>. Vegetable Science, 12: 59-63.

Schoettle, A.W. and Leopold, A.G. 1984. <u>SoInte leakage</u> from artificially <u>aged</u> soybean seeds after <u>imbibition</u>. Grop Sci . 24:835--38.

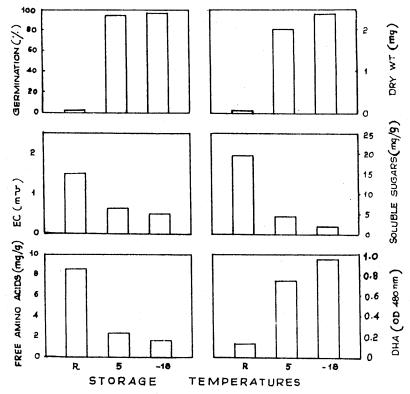


FIG.1 EFFECT OF STORAGE TEMPERATURE ON SEED VIABILITY AND BIOCHEMICAL CHANGES IN RELATION TO LOSS OF VIABILITY IN BELL PEPPER

# Capsicum Newsletter, 7 (1988). 62.

# PHYTOSTOP – A NEW CULTIVAR RESISTANT TO PHYTOPHTORA CAPSICI

+L. Milkova, M. Vitanov and +S. Daskalov

+ Institute of Genetics "Acad. D. Kostoff", Sofia

Institute of Plant Protection, Kostinbrod

The cultivar 'Phytostopl was released by the National Strain Testing Board in-1988. The new cultivar was developed through backcross breeding between the line 151-1 obtained from interspecific hybridization with <u>C. pendulum</u> and the line P-51 resistant to Phytophtora capsici.

The cultivar is possessing horizontal resistance to <u>Phytophtora capsici and Verticillium albo-atrium.</u>

The plants are about 70-80 cm tall with strong stem and 2-3 main branches.

The fruits are dark green, "Kapia" type, smooth, glossy, sweet, weighing 60-80 grams, 14-16 cm long, 4-5 cm wide, with 2-3 locules and the thickness of the pericarp is 3-5-4.0 mm.

The fruits are characterized by good transportability and possibilities for long storage.

The seeds are comparatively small in size.

The cultivar 'Phytostop' is suitable for middle early and late field production especially for areas which are vulnerable to Phytoptora capsici.

# **Capsicum Newsletter**, 7 (1988), 63-64.

THE EFFECT OF GROWING MEDIA ON NEMATODE EGG PRODUCTION WITH RESISTANT AND SUSCEPTIBLE PEPPER CULTIVARS

### E. Aguilar and P. W. Bosland

Department of Agronomy & Horticulture, New Mexico State University, Las Cruces, New Mexico 88003-0003, U.S.A.

In New Mexico, it is estimated that nematodes, <u>Meloidogyne incognita</u>, are responsible for a 15% economical loss in peppers, <u>CapsicuLn Annuum</u>. Nematodes may be controlled by nematdcides, but they are daily. A solution to the nematode problem is genetic r'esistance, which has been found in pepper (2). However, it is necessary to have a reliable screening technique for detecting root knot nematode resistance.

For evaluation of nematode resistance in pepper seedlings, a nematode resistant 'Carolina Cayenne' and a nematode susceptible 'NuMex R Naky' cultivar were grown in two different media, a soilless peat moss-vermiculite and a loamy sand soil. Flats were set on a thermostatically controlled heater mat, placed in a temperature controlled greenhouse with ai temperature of  $290 \pm 60$ C. Four-week-old plants growing in cells of 90.0 cm were inoculated with 2500 nematode eggs of M. incognita. Nematode eggs were obtained from infested roots of 'Rutgerl tomato by following the methodology described by Barker (1). Plants were evaluated 40 days after inoculation using a 0 to 5 disease severity scale. The formula (3) to calculate the gall index was:

# G.I. [(#plts in class 1 x 1)+...+(#Plts in class 5 x 5)] x 100 # plants in treatment x 5

Fewer nematode galls developed on the resistant 'Carolina Cayenne' as compared to the susceptible 'NuMex R Naky'. The gall indices for 'Carolina Cayenne' and 'NuMex R Naky' were 24% and 76%, respectively. Egg production was also evaluated for both pepper cultivars and growing media. A significant interaction was observed between those factors. Loamy sand soil was more effect for testing susceptibility to nematodes than soilless media. When the cultivars were observed in loamy sand soil, 'NuMex R Naky' was significantly greater in egg production than 'Carolina Cayenne'. Figure 1 depicts the interaction.

### Bibliography:

- 1. BAKER, K. R., 1985. <u>Nematode eqq extraction and bioassys</u>. An advanced treatise on Meloidogyne. Vol. II. Methodology. K. R. Barker, C. C. Carter and J. N. Sasser. Raleigh. North Carol ina State University Graphics.
- 2. FERY, R. L., DUKES, P. D. and 0 GLE, W. L. 1986. <u>Carolina Cayenne pepper</u>, HortScience, 21(2):330.
- 3. THE AMERICAN PHYTOPATHOLOGICAL SOCIETY and SOCIETY OF NEMATOLOGISTS. 1978. Methods for evaluating plant fungicides, nematicides, and bactericides. Eldon I. Zehr, et al. St. Paul, Minnesota: The American Society Phyphathology.

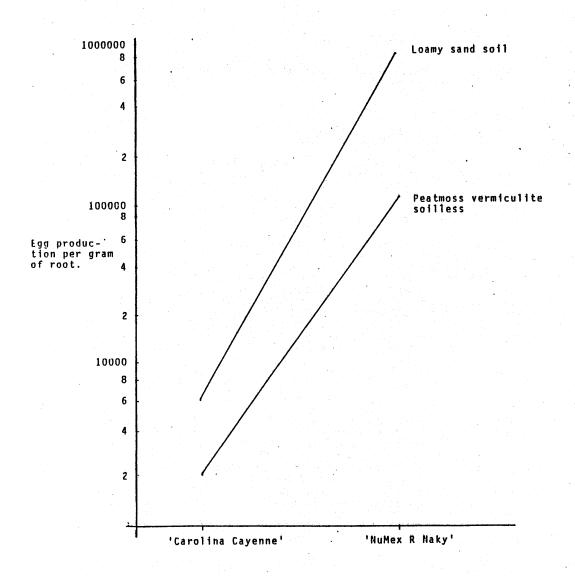


Figure 1.

Nematode egg production comparing effect of cultivars and growing media.

### **Capsicum Newsletter**, 7 (1988), 65-66.

### RESPONSE OF PEPPER TO TWO SPANISH ISOLATES OF CMV

R. Gil Ortega and M. Luis Arteaga S.I.A. - D.G.A., Apartado 727, 50080 Zaragoza, Spain.

The resistance of the variety 'Perennial' (SINGH and TAKHUR# 1977) to a Spanish isolate (CMV-1975) of Cucumber Mosaic Virus (CMV) obtained from 'Yolo Wonder' was reported by GIL ORTEGA and LUIS ARTEAGA (1982). Later, a new isolate of CMV (P-22-82) was obtained by the authors from an outdoor growing plant of 'Perennial' showing necrotic ring spot and mosaic symptoms.

In December 1986, some varieties reported as CMV-resistant CRM 21/83' and 'RM 32/83' from Smed. Palanka, Yugoslavia, '3522-2' ' from Vilmorin and 'Israel CMV' obtained from A.A.COOK) were inoculated with the two above mentioned isolates of CMV. Sensitive ('Morr6n INIA 1061) and tolerant ('Perennial') controls were included. Visual symptom recordings were performed during the following winter and spring. 'Perennial' continued showing the highest resistance level though displaying a certain heterogeneity for that character which should be more properly termed as tolerance, since the back-inoculations carried out from 'Perennial' plants without symptoms revealed the presence of the virus. This is in agreement with the results of POCHARD et al. (1983) and SHIFRISS and COHEN (1986). Among the remaining studied varieties, 'Israel CMV' and 'RM 32/83' could be pointed out by their tolerance though their response was clearly below the level of 'Perennial'.

The heterogeneity of the tolerance to CMV displayed by 'Perennial' had already been observed by us in previous inoculations. Thus, a pedigree selection for tolerance to CMV in 'Perennial' had already been carried out. Five lines selected in this way were included in the inoculations of December 1986. One of the five 'Perennial' lines behaved as the most tolerant but each one of them showed about the same level of tolerance to isolate 'CMV-1975' than to isolate 'P-22-821. Therefore we concluded that isolate 'P-22-82' should not be considered a specialization of the parasite to attack 'Perennial'. That suposition is supported by the fact that this variety, being tolerant and not resistant, could display slight symptoms on some plants under certain circumstances.

When making pedigree selection for higher tolerance to CMV in 'Perennial', logically, a higher homogeneity in other characteristics was obtained, in our case a more erect plant habit and a smaller fruit size.

In December 1986, the F 1 and F 2 of the crosses 'Morr6n INIA 106' x 'Perennial' and the reciprocal one were included in the inoculation with the isolate 'CMV-1975'. The responses of F 1 and F 2 agrees with the hypothesis that supposes the character studied as polygenic (RUSKO and CSILLERY, 1980; POCHARD <u>et al.</u>, 1983; SHIFRISS and COHEN, 1986).

According to the above results, it can be concluded that 'Perennial' continues to be the best material we know by its level of tolerance to CMV.

(1) Works presented here have been partially sponsored by CICYT and INIA

### LITERATURE

GIL ORTEGA, R., LUIS ARTEAGA, M., 1982. <u>Comportamiento del Pimiento en inoculacio'n artificial frente al virus del mosaico del pepino (Cucumber Mosaic Virus - CMV)</u>. IV Jornadas de Seleccio'n y Mejora de Tomate y Pimiento. INIA - CRIDA 03 (Zaragoza): 351-361.

POCHARD, E., DUMAS DE VAULX, R., FIORENT, A., 1983. <u>Linkage between partial resistance to CMV</u> and <u>susceptibility to TMV in the line 'Perennial': Analysis on androgenetic homozygous lines.</u> Capsicum Newsletter, 2: 34-35.

RUSKO,, J., CSILLERY, G.,1980. <u>Selection for CMV resistance in pepper by the !Rethod developed by Pochard.</u>' IVth Eucarpia Capsicum Meeting. Wageningen (The Netherlands): 37-39.

SHIFRISS, C., COHEN, S., 1986. <u>Resistance</u> to <u>Cucumber Mosaic Virus (CMV) and a linkage</u> with <u>small fruit size</u>. Capsicum Newsletter, 5: 48.

SHING, J., THAKUR, M.R., 1977. <u>Genetics of resistance</u> to <u>Tobacco Mosaic Virus</u>, <u>Cucumber Mosaic Virus</u> and <u>Leaf Curl Virus in hot pepper</u> (Capsicum annuum L.). IIIrd. Eucarpia Capsicum Meeting. Montfavet (France): 119-126.

# Capsicum Newsletter, 7 (1988), 67.

### HOT PEPPER VIRUS DISEASE IN THE GULF OF MEXICO

O. Pozo Campodonico and S. Quintero Montelongo Experimental Station Sur de Tamaulipas, Apartado Postal C-1, Suc. Aeropuerto, Tampico, Tam., Mexico

In Mexico, the first pepper virus disease was reported during 1966 at the Huasteca Region. Actually, virus diseases are affecting the production with about a 20 to 100% of infection levels in all the mexican pepper growing areas. The virus diseases are the most important problems affecting yield and quality of hot and sweet peppers.

Primarily, Tobacco Etch Virus was reported as the causal agent of the virosis. Latter, in 1974, a more virulent Tobaco Etch Virus strain was observed close to the Gulf of Mexico than the other reported in other areas of the country. Cucumber Mosaic Virus was another virus reported in pepper. Since 1974, several researchers have confirmed the presence of these two viruses, multiple infections are not uncommon. The identification methods used by the researchers were: host range, pathogenicity trials, electronic microscopy, viral inclusions, and ELISA. Other less important viruses observed were Tobacco Mosaic Virus and Tobacco Ring Spot Virus.

All studies indicated that the aphids were the main and most effective transmission method of pepper virus diseases; <u>Myzus persicae</u> has been shown to have a close relationship between its population and the virus disease.

A ten years of Myzus <u>persicae</u> research, has shown that this insect increases its population during later September or early October, when wheater conditions are favourable, then, the insect remain in the pepper growing area during all the pepper cycle until March-April. Consequently, the best control method avoiding pepper viruses diseases in the Gulf of Mexico, was the early planting dates during July-August, escaping to high aphid populations. In later pepper plantings, during October-November, a high virus diseases infection level was observed.

Actually, all the planting dates are severely affected, including the months of June and July when aphid populations are the lowest and the virus disease infection levels are high. This suggested that other vectors or different viruses were involved in the problem. During the autumn-winter of 1986-87 the 73% of the pepper growing area was lost due to a virus disease. Other areas from Mexico (Papantla, Veracruz and Tuxtepec, Oaxaca) showed a 60% virus disease infection level; the yield and quality of pepper decreased considerably.

# **Capsicum Newsletter**, 7 (1988), 68-69.

### WHITE FLY VIRUS VECTOR

0. Pozo Campodonico and S. Quintero Montelongo
Experimental Station Sur de Tamaulipas, Apartado Postal C-1
Suc. Aeropuerto, Tampico, Tam., Mexico

We found that whitefly was the most prevalent insect with high populations in pepper growing areas.

The first evidence of whitefly virus transmission was shown in 1986 when we put the insects, healty plants, and plants with virus symptoms, together in a mash fine cage. Some days later, healty plants showed virus symptoms. In later trials, we confirmed the whitefly transmission using a controlled environmental chamber. In these trials, first, we produced healty pepper plants in the green house; then we collected whiteflies from the affected pepper areas and put five insects per healty plant; we gave the insects 15, 30 and 60 minutes feeding periods. The results indicated a 4, 13.3 and 40% of virus transmission when the feeding periods were 15, 30 and 60 minutes, respectively (tab. 1). The fact that, the greater feeding periods, greater transmission percentage, suggests the virus involved could be a persistent or semi-persistent one.

The infected plants were used for graft and mechanical transmission. For that, we took leaves and root tissues and macerated them, in a buffer phosphate 0.1 M, pH 7.1. The extract was inoculated by rubbing. In graft transmission we used infected top sprouts.

This is a preliminary result, but we think this is a new pepper virus, whose vector is the whitefly. Other researchers are working with the virus, they used ELISA method and found that the new virus is different from Cucumber Mosaic Virus, Tobacco Mosaic Virus, Tobacco Etch Virus and Tobacco Ring Spot Virus.

The results indicate that the most efficient transmission technique was by graft, because the mechanical transmission by root was inefficient (tab. 2).

Finally, transmission studies were carried out with whitefly on pepper, tomato and bean infected plants. There was infection in all of them. In pepper a 92%, in tomato 16%, and in bean plants a 50%

The test with non infected whiteflies- in <u>Euphorbia</u> and in tomato plants, collocated, during two days feeding period with viruliferous plants, gave of a 40% of infection in the <u>Euphorbia</u> sp. plants and a 50% in the tomato plants.

Tab. 1 - Feeding periods evaluation with withefly pepper virus vector

Feeding	Inoculated	Whiteflies	%	
Period	Plants	per Plant	Transmission	Symptoms*
15	225	5	4	M,DF,P,S
30	225	5	13.3	M,DF,P,S
60	60	5	40	M,DF,P,S

\*M = Mosaic

DF = Distortion of foliage

P = Proliferation of sprouts

S = Shortening of internodes

NS = No symptoms

Tab. 2 - Transmission trials using inoculum of plants infected by whitefly

Treatment	Inoculated	0/0	Symptoms*
	Plants	Transmission	
Graft	75	91	M,DF,P,S
Mechanical by	75	1.3	M,DF,P,S
leaves extract			
Mechanical by	75	0	NS
root extract			

M = Mosaic

DF = Distortion of foliage

P = Proliferation of sprouts

S = Shortening of internodes

NS = No symptoms

Capsicum Newsletter, 7 (1988), 70-79. Invited paper

# THE USEFULNESS OF TAXONOMY FOR <u>SOLANACEAE</u> BREEDERS, WITH SPECIAL REFERENCE TO THE GENUS SOLANUM AND TO <u>SOLANUM MELONGENA</u> L. (EGGPLANT).

M.C. Daunay (\*) and R.N. Lester (\*\*)

Institut National de ]a Recherche Agronomique, Station dlam6lioration des plantes maraichires.

B.P.94, 84140 Montfavet, France.

Plant Biology Department, Univ. of Birmingham, Birmingham 815 2TT, U.K.

<u>Solanaceae</u> is one of the most important plant families as regards to the large number of species it contains (more than 3000) and its great use by man: III species (belonging to 22 genera) of the family are cultivated (Hammer, 1986) for various uses like food, condiment, medicine, drug or ornament (Heiser, 1969).

### I. TAXONOMY AT THE LEVEL OF THE SOLANACEAE FAMILY.

The taxonomic treatment of the Solanaceae family began in the XVII th century, and is still in progress (D'Arcy, 1979a). Revisions at almost all taxonomic levels (subfamilies, tribes, genera, subgenera, sections, series, species) continue to be published (D'Arcy 1979b, 1986a, 1987). These frequent revisions have their origin mainly in the discovery of new variability, the use of new classification criteria and the progressive control of the common use of numerous synonyms. These taxonomic revisions lead of course to variations, from one publication to another, of the number of constituents at each taxonomic rank. For example, the number of genera within the family varies from 83 (D'Arcy, 1979a) to 93 (D'Arcy, 1986b), and the number of species from "more than 2000" (Riley, 1983), linearly 3000" (D'Arcy, 1979a) to "some 3500" (D'Arcy, 1986a).

The Solanaceae family is split into three subfamilies (Solanoideae, Cestroideae and Nolanoideae), themselves split into several tribes (D'Arcy, 1979a).

The main classification criteria for all taxonomic ranks are the morphology of several organs of the plant, especially seed, embryo and flower structure, but also fruit, vasculature, branching pattern and so on. Chromosome counts, alkaloid chemistry, crossability studies (D'Arcy, 1979a), flavonoids (Whalen, 1979), izozymes (Rick, 1983), seed proteins (Pearce & Lester, 1979), spermoderm structure (Lester, 1988), hair type (Seithe, 1979), stomates (Bessis & Guyot, 1979), chloroplastic DNA (Olmstead, 1988), are either of more recent use or are restricted to the study of relatively few infrageneric taxa.

### II. TAXONOMY AT THE LEVEL OF THE SOLANUM GENUS.

The Solanum genus belongs to the Solanoideae subfamily, tribe Solaneae as do most other cultivated genera (e.g. <u>Capsicu</u>, <u>Cyphom ndra, Lycopersicon, Physali</u>), (Hunziker, 1979). Solanum is the biggest genus in the family

<u>Solanaceae</u>, with between 1000 (D'Arcy, 1988) and 1400 (Nee, 1988) species described under more than 3000 names (Nee, 1988). Persistent use of synonyms further complicates analysis of the literature. This paper attempts to introduce the reader systematically to some of the most important species, especially those allied to <u>Solanum melongen</u>. However, a comprehensive yet succint treatment of the plethora of species produced by the combined fertility of nature and taxonomists is at yet impossible!

## 2.1. Famous, known and neglected Solanum species

<u>Solanum</u> species are widely used throughout the world. <u>S. tuberosum</u> L. (the Potato) and S. melongena L. (the Eggplant) are the most famous Solanum used as food. But other common edible species do exist. For instance, <u>S. aethiopicum</u> L. <u>Aculeatum, Gilo, Kumba and Shum groups</u> (see Lester & Niakan, 1986 for the synonymous n~mes) and S <u>maciocarpo</u> L., among other species, are widely used as vegetables in tropical Africa (Jaeger & Hepper, 1986) but also in southeastern Asia U.B.P.G.R., 1981) and in some countries of South America O.N.P.A., 1985). S. <u>muricatum</u> Ait., <u>S. quitoense</u> Lam. and <u>S. sessiliflorum</u> Dun., among other species with sweet juicy fruits, are traditionally cultivated in South America (Heiser, 1969, 1985; Anderson, 1979; Riley, 1983). Several other more or less spontaneous minor species are eaten by man in different parts of the world for their fruits, shoots or leaves (Lawrence, 1960; Martin & Pollack, 1979; Peterson, 1979).

The second important use of Solanum species is pharmaceutical: <u>S. viarum Dun.</u> (= <u>S. khasianum Clarke var. chatterjeeanum Sengupta) and S. <u>laciniatum Ait.</u> (Bradley & al., 1979; Miller & Davies, 1979; Schreiber, 1979; Korneva & Esipova, 1983; Roddick, 1986) are cultivated, especially in India, Nepal and eastern Europe, for their high solasodine content, a precursor of the hormones used for human birth control.</u>

Several Solanum species are also used in medicine, rituals and divinations in South America (Schultes & Raffauf, 1988), Africa (Jaeger & Hepper, 1986), India (Mehra, 1979 Jain & Borthakur, 1986) and Australia (Peterson, 1979).

Some species are highly poisonous, like S. mammosum L. (Nee, 1979). other have an ornamental interest, for instance <u>S. jasminoides Paxt.</u>, S. <u>pseudocapsicu L.</u>, <u>S. sisymbrifolium Lam.</u> and S. <u>laciniatum (Bailey, 1947T. Some are troublesome like the' common weed <u>S. nigrum L.</u> because of its resistance to herbicides.</u>

#### 2.2. Taxonomy of Solanum species.

The main distinctive features of the genus have been described by Symon (1985). The basic chromosome number is x=12, but exceptions do exist. It is impossible to present here either a full list of the Solanum species or an exhaustive and satisfying taxonomic arrangement. The prime reason is that such lists or arrangements do not yet exist. We will limit our presentation to the main features of the taxonomic knowledge of the genus Solanum, and of some phylogenetic affinities between its taxonomic ranks.

Solanum genus comprises about 200 tuberous species (D'Arcy, 1986c) and between 800 and 1200 nontuberous species. It has been split into 7 subgenera by D'Arcy(1972).

## Subgenus Leptostemonum (Dun.) Bitt.

This is the biggest subgenus, with a number of species estimated f rom "about 450" (Whalen, 1984) or "about 600" (Whalen, 1986) to 307 (Diarcy, 1988). Among these numerous species are S. aethiopicum, S. campanulatum R. Br., S. linneanum Hepper & Jaeger (= S. sodomeum auct. non L.), S. hispidum Pers, S. warcewiczii Weick. ex Lambertye), S. incanum L., S. macrocarpon, S. melongena, S. quitoense, S. sessiliflorum (= S. topioro), S. sisymbrifolium, S. torvum Sw., S. viarum, etc.

The subgenus is recognized morphologically (Whalen, 1984) by attenuate anthers, stellate indumentum and the frequent presence of prickles on vegef-ative parts. Several sex forms are well developed in the subgenus (Symoa, 1979b; Whalen, 1984, 1986): hermaphroditism (hermaphoditic flowers on oa,- plant), andromonoecy (hermaphrodite flowers and also male flowers on one plant) and androdioecy (hermaphrodite flowers and male flowers on separate plants). Most of the species are self compatible (Whalen, 1984).

The taxonomic arrangement of the <u>Leptostemonum</u> subgenus is particularly difficult and submitted to frequent reorganizations. D'Arcy (1972) split it into 22 sections but more recently, Whalen (1984) split it into "about 33 groups" on the basis of morphological similarities and phylogenetic isolation of the species.

The subgenus is represented throughout the tropics and subtropics of the world, with a small extension into temperate regions. Whalen (1984) gave the following world distribution of the subgenus:

- 16 groups in South America (about 180 species),
- 14 groups in Meso and North America and in the Carribean (about 45 species),
- 8 groups in Australasia (about 100 species), F<sub>2</sub>, groups in Africa (about 80 species),
- 5 gioLips in southern Asia (about 20 species).

-D'Arcy (1972) placed S. <u>melongena</u> into the section <u>Melongena</u> (= section <u>An.Iromonoecum</u>) with <u>S. incanum</u>, S. macrocarpo, S. linneanum and other, species.

Whalen (1984) placed <u>S. melongena</u> in the <u>S. incanum</u> group, which comprises ,i dozen species. This group is centered in east Africa, but some species are found in tropical west Africa, southern Africa, the Middle East and Southern Asia. S. melongena has been domesticated in Southern Asia, but the distribution of its wild ancestor <u>S. incanum</u>, is more African (Lester & The "fairly complete but non exhaustive list" of the species of this group, given by Whalen (1984) is the following: <u>S. aculeastrum</u> cerasiferum Dun., S. incanum, <u>S. marginatum</u> L.f. and <u>S. melongena</u>. Wholen (1984) also included some species probably more distantly related: S. dasphyllum Thon., S. macrocarpon, S. richardii Dun., S. sesilistellatum Bitter and S. linneanum Hepper & Jaeger (= <u>S. xanthocarpum</u> Schrad. & Pendl.) also belongs here.

## Subgenus Potatoe (G. Don) D'ARCY

This is again a large subgenus with 226 species, belonging to 9 sections (D'Arcy, 1972; 1988), and represented mainly in South America. The subgenus is characterized by scandent species, pinnate leaves often with interstitial leaflets, lateral pendulous inflorescences and articulation of the pedicels above the base (D'Arcy, 1972). All the species are hermaphrodite, except one case of dioecy; gametophytic self-incompatibility is widespread (Whalen, 1986). Polyploidy is frequent. Most of the species belonging to this subgenus are tuberous.

<u>S. tuberosum</u> and other cultivated tuberous Solanum species belong to this subgenus, but also some non tuberous species, e.g. S. muricatum. Five other non tuberous <u>Solanum</u> species <u>(S. ochranthum Dun., S. juglandifolium Dun., S. ricki Corr., S. lycopersicoides Dun. and S. pennelli Corr.)</u> are closely related to tomatoes <u>(Lycopersicon species)</u> which also may be classified here as Solanum species, subgenus <u>Potatoe section Lycopersicon</u> (Child, 1979a).

## Subgenus Solanum.

This is also a large subgenus with 168 species belonging to 11 sections (D'Arcy, 1972; 1988). The center of origin is mainly the New World but the distribution is now worldwide. Main features of the subgenus are stout anthers, simple hairs, no prickles (D'Arcy, 1972) and hermaphroditism or andromonoecy (Symon, 1979b). Polyploidy is frequent in the section Solanum (Black nightshades, S. nigrum complex). S. pseudocapsic belongs to this subgenus.

## Subgenus Brevantherum (Seithe) D'Arcy.

Small subgenus with 58 species, belonging to 5 sections (D'Arcy, 1972; 1988), represented mainly in South America. It includes groups with stout anthers, entire leaves, dendritic or stellate hairs. All species are hermaphrodite (Symon, 1979b).

## Subgenus Bassovia (Aubl.) Bitt.

Small subgenus with about 20 species split into 3 sections, mainly represented in South America (D'Arcy, 1988).. It includes groups with stout anthers, simple hairs, no spines, pinnate leaves without interstitial leaflets, and in many cases axillary inflorescences and pointed fruits (D'Arcy, 1972). All species are hermaphrodite (Symon, 1979b).

#### Subgenus Archaesolanum Marzell.

This is a small subgenus, including a dozen species distributed in the South Pacific (Australia, New Guinea). They are almost glabrous, have no stellate hairs and no prickles, have large and variable leaves and succulent fruits with abundant stone cell masses (Symon, 1979a). Few of

these characters occur in the other subgenera. All species are

hermaphroditic (Symon, 1979b). The subgenus is unique in Solanum in having a basic chromosome number x = 23 (Symon, 1979a). Spec ies of Archaesolanum subgenus contain high levels of solasodine. S. aviculare Forst. F. and S. laciniatum belong to this subgenus.

## Subgenus Lyciosolanum Bitt.

Small subgenus with a sole species (S. guineense L.), recognized on the basis of elongate filaments and local distribution (South Africa) according to D'Arcy (1972); hermaphrodite (Symon, 1979b). This subgenus should be perhaps considered as a section of subgenus Solan (D'Arcy, 1972).

## 2.3. Taxonomy and evolution studies.

As the variability available in Solanum species gets more accurately described, taxonomists increasingly recognise distinctive features from primitive to more "advanced" states and propose possible evolutionary sequences. For instance, the primary level of organization for branching is furcate sympodia with plurifoliate sympodial units (Danert, 1967 translated by Child, 1979b). From this basic feature, taxa with monochasial sympodia and plurifoliate, trifoliate, difoliate and monofoliate sympodial units, have evolved. Evolutionary tendencies for characters of the stellate haired Solanum have been given by Symon (1979c): for instance geminate phyllotaxy, pinnate leaves, branched tomentum and solitary flowers are respectively more "advanced" characters than are alternate phyllotaxy, simple leaves, simple tomentum and paniculate inflorescences. Polyploidy is considered as a more "advanced" character than is diploidy (Symon, 1979c), andromoncecy than hermaphroditism and self-compatibility than self-incompatibility (Whalen, 1986). Recently a synthetic sequence of the evolution of the genus Solanum has been proposed (Nee, 1988).

### 2.4. Taxonomy and phylogenetic affinities.

The knowledge of the phylogenetic affinities between <u>Solanum</u> species is essential for those who want to drive forward breeding programs on cultivated species. The crossability between species belonging to distinct subgenera is very improbable. Thus, crossing attempts between such species is meaningless. Inside each subgenus, closely related species often occupy the same continental regions, and intercontinental relationships are exeptional. Such exceptions occur for instance in the subgenus <u>Leptostemonum</u>, which has the largest world distribution (Whalen, 1984).

We will limit here our comments to S. <u>melongena</u> (subgenus <u>Leptostemonum</u>). According to Whalen (1984) species closely related to eggplant must be sought preferentially among the Old World species. The analysis of the literature (Daunay & al., 1988) relative to crossability attempts between eggplant and <u>Solanum</u> species and relative to the search for disease resistances in <u>Solanum</u> species demonstrate that such advice is partially right. out of 19 species used throughout the world in crossability studies with eggplant, only four gave fertile progenies from partially fertile Fl hybrids. All of them are Old World species:

- <u>S. incanum, S. linneanum, and S. macrocarpo</u> (section <u>Melongena</u> sensu D'Arcy, 1972; <u>S. incanum group sensu Whalen, 1984),</u>
- S. aethiopic (section Oliganthes sensu D'Arcy, 1972; S. anguivi group sensu Whalen, 1984).

Fifteen other species when crossed with eggplant, gave partially fertile hybrids or no hybrids at all. They belong to 8 sections (sensu d'Arcy, 1972) or to 7 groups (sensu Whalen, 1984). Six of them have their origin in the Old World (S. campylacanthurn Hochst., S. marginaturn, S. pyracanthos Lam., S. tomentosurn L., S. violaceum Ort. and S. virginianum). Seven of these species are native from South America (S. grandiflorum Ruiz & Pavon, S. hispidum, S. mammosum, S. sisymbrifolium, S. stramonifolium Jacq., L. torvum, S. viarum). Lastly two of these species are native from Australasia (S. campanulatum and S. cinereum R. Br.).

The synopsis of Daunay & al. (1988) demonstrates that Old World origin and classification into the section Melongena (sensu D'Arcy, 1972) or into the <u>S. incanum</u> group (sensu Whalen, 1984) do not guarantee crossability between a <u>Solanum</u> species and eggplant. Crosses are sometimes successful between eggplant and species belonging to separate sections or groups. To summarize, it is very difficult to predict (with some reason able probability of success) the result of a crossing attempt.

Taxonomic research can be helpful for eggplant breeders, in assessing more or less relationships between species, , on a broad basis (geographical origin, morphological similarities, protein analysis, etc.). This can help the breeders to focus their interest on the species particularly related to eggplant, and dispersed through the 100 species native from the Old World and perhaps through the 350 other species, native from America, Africa, southern Asia and Australasia! Only 19 interspecific crosses have been yet attempted; several others need to be rationally investigated! This is the case for instance, of some andromonoecious species from Australia. Symon 0979a; 1988) and Whalen (1984) point out relationships between <u>S. chippendale!</u> Symon, <u>S. diversiflorum</u> F. Muell., <u>S. eburneum</u> Symon, <u>S. melanospermurn</u> F. Muell. and <u>S. phlomoides</u> Benth. and the <u>S. incanum</u> group (sensu Whalen, 1984).

Eggplant breeders are up to now, not so fortunate as plotato breeders who have at their disposal the book of Correll (1962): "The Potato and its wild relatives". But taxonomic research on species of the subgenus <u>Leptostemonum</u> is still in progress and one can hope for the publication, in the future, of the book "Eggplant and its wild relatives"

## **REFERENCES**

ANDERSON G.J., 1979: <u>Systematic and evolutionary consideration</u> <u>kf</u> <u>species of Solanum section Basarthrum, p.549-562</u> in The Biology and Taxonomy of the Solanaceae, ed. J.G. HAWKES,

R.N. LESTER and A.D. SKELDING, Linnean Society Symposium Series (7), Academic Press, London (GBR), 738p.

BAILEY L H., 1947: <u>The Standard Cyclopedia of Horticulture</u>, Publ. by Nacmillan, New York (USA), 3639p.,

- BESSIS J., GOVOT M., 1979: An at tempt to use stomata] characters in systematic and phylogenetic studies of the Solanaceae, p.321-326 in The Biology and Taxonomy of the Solanaceae, ed. J.G. HANKES, R.N. LESTER and A.D. SKELDING, Linnean Society Symposium Series (7), Academic Press, London (GBR), 738p.
- BRADLEY V., COLLINS D.J., EASTWOOD F.W., IRVINE N.C., SWAN J.M., 1979:

  <u>Distribution of steroidal alkaloids in Australian species of Solanum</u>, p. 203-209 in

  The Biology and Taxonomy of the Solanaceae, ed. J.G. HAWKES, R.N. LESTER and A.D. SKELDING, Linnean Society Symposium Series (7), Academic Press, London (GBR), 738p.
- CHILD A., 1979a: A review of branching patterns in the Solanaceae, p.345-356 in The Biology and Taxonomy of the Solanaceae, ed. J.G. HAWKES, R.N. LESTER and A.D. SKELDING, Linnean Society Symposium Series (7), Academic Press, London (GBR), 738p.
- CHILD A., 1979b: Branchin as an infrageneric group character in the genus Solanum L., Solanaceae Newsletter (6), 16-34.
- CORRELL D.S., 1962: The <u>Potato and its wild relatives</u>, Publ. by Texas 'Research Foundation, Renner, Texas (USA), 606p..
- DANERT S., 1967: Die <u>Verzweigung als infragenerisches Gruppen merkmal in der</u> <u>Gattung Solanum k., Kulturpflanze 15, 275-292.</u>
- D'ARCY W.G, 1972: <u>Solanaceae studies II: Typification of subdivisions of Solanum,</u> Ann. Missouri Bot. Gard, 59, 262-278.
- D'ARCY W.G., 1979a: The <u>classification of the Solanaceae</u>, p.3-47 in The Biology and Taxonomy of the <u>Solanacea</u>, ed. J.G. HAWKES, R.N. LESTER and A.D. SKELDING, Linnean Societt Symposium Series (7), Academic Press, London (GOR), 738p.
- DIARCY W.G., 1979b: Solanaceae: work in progress and work still to be accomplishe, Solanaceae Newsletter (6), 6-8.
- DIARCY W.G., 1986a: <u>Taxonomy and Biogeograph</u>, p.1-4 in <u>Solanaceae</u>: <u>Biology and Systematics</u>, ed. by N.G. DIARCY, New York (USA), Colombia Univ. Press, 603p.
- DIARCY N.G., 1986b: <u>The genera of Solanaceae and their type</u>, p.10-14 in Solanaceae Newsletter ?(4), ed. by W.G. DIARCY.
- D'ARCY N.G., 1986c: <u>Origin and distinctions of domesticates</u>, p.379-382 in Solanaceae: Biology and Systematics, ed. by W.G. D'ARCY, New York (USA), Colombia Univ. Press, p. 603.
- DIARCY W.G., 1987: The <u>circumscription of Lycopersicon</u>, Solanaceae Newsletter 2(5), 60-61.
- DIARCY W.G., 1988: <u>Solanaceae Taxonomy and Biogeograph</u>, III rd Internat. <u>SOLANACEAE</u> Congress, Bogota (COL) 1988/07/25-30, under press.
- DAUNAY N.C., LESTER R.N., LATERROT H., 1988: <u>The use of wild species for the geneti improvement of Eggplant (Solanum selongena L.) and Tomato (Lycopersicon esculentum tjL)</u>, III rd Internat. <u>SOLANACEAE</u> Congress, Bogota (COL) 1988/07/25-30, under press.
- HAMNER K., 1986: Solanaceae, p.1179-1223 in Rudolf Nansfelds Verzeichnis landwirtschaftlicher und girtnerischer Kulturpflanzen, ed. J. SCHULZE-MOTEL, Akademie Verlag, Berlin (GDR), 4 vol.

- HEISER C.B., 1969: Nightshades the paradoxical plant, ed. W.H. FREEMAN & Co., San Francisco (USA), 200P.
- HEISER C.B., 1985: Ethnobotany of the Naranjilla (Solanum quitoense) and its relatives, Economic Botany 39(1), 4-11,
- HUNZIKER A.T., 1979: <u>South American Solanaceae</u>: a synoptic survey, p.49-85 in The Biology and Taxonomy of the Solanaceae, ed. J.G. HAWKES, R.N. LESTER and A.D. SKELDING, Linnean Society Symposium Series (7), Academic Press, London (GBR), 738p.
- I.B.P.G.R., 1981: Vegetable, I rap. 23,6 x 15,8 cm, ed. I.B.P.G.R. Rome (ITA), 117p.
- I.N.P.A., 1985: <u>Resultados relevantes de pesquisas efetuadas no periodo de</u> 1975-1985, ed. by Institute Nacional de Pesquisas da Amazonia, Departamento de Ciencas Agronovicas, Manaus (BRA), 1 rapp. 21 x 29,7 cm.
- JAEGER P.M.L., HEPPER F.N., 1986: <u>Lhejenus ~olanuv in Africa, p.41-55 in Solanaceae:</u> Biology and Systematics, ed. by W.G. D'ARCY, New York (USA), Colombia Univ. Press, 603p.
- JAIN S.K., BORTHAKUR S.K., 1986: <u>Solanaceae in indian tradition</u>, p. 577-583 in Solanaceae: Biology and Systematics, ed. by W.G. D'ARCY, New York (USA), Colombia Univ. Press, 603p,
- KORNEVA E.I., ESIPOVA N.V., 1983: <u>Increasing fruit production in Solanum laciniatum Ait. b means of breedin</u>, Khimiko Farmatseyticheskii Zhurnal (SUN) <u>17(10)</u>, 1231-1235.
- LAWRENCE G.H.M., 1960: The cultivated species of Solanum, Baileya 8Q), 21-35.
- LESTER R.N., 1979: The use of protein characters in the taxonomy of Solanum and other of Solanaceae, p.285-303 in The Biology and Taxonomy of the Solanaceae, ed. J.G. HAWKES, R.N. LESTER and A.D. SKELDING, Linnean Society Symposium Series (7), Academic Press, London (GBR), 738p.
- LESTER R.N., 1988: <u>Spermoderm SEM of Toiato</u>, <u>Potato</u>, <u>Pepino and their wild relatives</u>, III rd Internat. <u>SOLANACEAE</u> Congress, Bogota (COL) 1988/07/25-30, under press.
- LESTER R.N., HASAN S.M.Z., 1988: Origin and domestication of the brinjal Eggplant, Solanu melq.qRjna L. from Solanum incanus L. in Africa and in Asia, III rd Internat. SOLANACEAE Congress, Bogota (COL) 1988/07/25-30, under press.
- LESTER R.N., NIAKAN L., 1986: Origins and domestication of the scarlet Eggplant, Solanum aethiopicum, from S. anguivi in Africa, P.433-456 in Solanaceae: Biology and Systematics, ed. by W.G. DIARCY, New York (USA), Colombia Univ. Press, 603p.
- MARTIN F.W., POLLACK B.L., 1979: <u>Vegetables for the hot, humid tropics. Part. 5. plant, Solanum melongena, Mayaguez Inst. of Trop. Agric. Sci. and Educ. Adm., U.S.D.A., New Orleans (USA), 18p,</u>
- MEHRA K.L., 1979: <u>Ethnobotany</u> of old <u>world Solanaceae</u>, p.161-170 in The Biology and Taxonomy of the <u>Solanaceae</u>, ed. J.G. HAWKES, R.N. LESTER and A.D. SKELDING, Linnean Society Symposium Series (7), Academic Press, London (GBR), 738p.

- KILLER L.M.F., DAVIES M.E., 1979: The characteristics of solasodine accumulation in Solanum khasianus C.B. Clarke var. chat te rjeeanum Sengupta and S. laciniatum Ait. grown under field conditions in Birmingham, P.231-236 in The Biology and Taxonomy of the Solanaceae, ed. J.G. HAWKES, R.N. LESTER and A.D. SKELDING, Linnean Society Symposium Series T7-), Academic Press, London (GBR), 738p.
- NEE, N., 1979: <u>Biogeography of Solanum section Acanthophor</u>, p.569-580 in The Biology and Taxonomy of the Solanaceae, ed. J.G. HAWKES, R.N. LESTER and A.D. SKELDING, Linnean Society Symposium Series (7), Academic Press, London (GBR), 738p.
- NEE M., 1988: <u>Solanum infrageneric classification</u>, III rd Internat. <u>SOLANACEAE</u> Congress, Bogota (COL) 1988/07/25-30, under press.
- OLMSTEAD R., 1988: The use of <u>chloroplast DNA in the systematics of the Solanaceae</u>, III rd Internat. SOLANACEAE Congress, Bogota (COW 1988/07/25-30, under press.
- PEARCE K., LESTER R.N., 1979: Chemotaxonomy of <a href="mailto:the-cultivated\_~jplant A new look at the taxonomic relationships of Solanue selongi-n-a L., p.615-628">the taxonomic relationships of Solanue selongi-n-a L., p.615-628</a> in The Biology and Taxonomy of the Solanaceae, ed. J.G. HAWKES, R.N. LESTER and A.D. SKELDING, Linnean Society Symposium Series (7), Academic Press, London (GBR), 738p.
- PETERSON N., 1979: <u>Aboriginal uses of Australian Solanaceae</u>, p.171-189 in The Biology and Taxonomy of the Solanaceae, ed. J.G. HANKES, R.N. LESTER and A.D. SKELDING, Linnean Society Symposium Series (7), Academic Press, London (GBR), 738p.
- RICK C.N., 1979: <u>Biosysteiatic studies in Lycopersicon and closely related species of Solanum</u>, p.667-678 in The Biology and Taxonomy of the Solanaceae, ed. J.G. HAWKES, R.N. LESTER and A.D. SKELDING, Linnean Society Symposium Series (7), Academic Press, London (GBR), 738p.
- RICK C.M., 1983: Tomato (<u>Lycopersicon</u>), p. 147-165 in Isozymes in Plant Genetics and Breeding, Part. B, ed. S.D. TANKSLEY & T.J. ORTON, Elsevier Science Pub]. B,V., Amsterdam (NDL), 472p,
- RILEY J.H., 1983: Solana, fruit of the future, California Rare Fruit Growers Yearbook 15, 4772.
- RODDICK J.G., 1986: <u>Steroidal alkaloids of the Solanaceae</u>, p. 201-222 in Solanaceae: Biology and Systematics, ed. by W.G. D'ARCY, New York (USA), Colombia Univ. Press, 603p.
- SCHULTES R.E., RAFFAUF R.F., 1988: <u>Ethnopharmacological and chemical notes on Solanaceous plants of the northwest Amazon</u>, III rd Internat. <u>SOLANACEAE</u> Congress, Bogota (COL) 1988/07/25-30, under press.
- SCHREIBER K., 1979: The <u>steroid alkaloids of Solanum</u>, p.193-202 in The Biology and Taxonomy of the <u>Solanaceae</u>, ed. J.G. HAWKES, R.N. LESTER and A.D. SKELDING, Linnean Society Symposium Series (7), Academic Press, London (GBR), 738p.
- SEITHE A., 1979: <u>Hair types as taxonomic characters in Solanum</u>, p.305-319 in The Biology and taxonomy of the Solanaceae, ed. J.G. HAWKES, R.N. LESTER and A.D. SKELDING, Linnean Society Symposium Series (7), Academic Press, London (GBR), 738p.
- SYMON D.E., 1979a: <u>The genus Solanum in Australia</u>, p.125-130 in The Biology and Taxonomy of the <u>Solanaceae</u>, ed. J,G. HAWKES, R.N. LESTER and A.D. SKELDING, Linnean Society Symposium Series (7), Academic Press, London (GBR), 738p.

- SYMON D. E., 1979b: <u>Sex forms in Solanum (Solanaceae)</u> and the role of pollen collectin insects, p.385-397 in The Biology and Taxonomy of the Solanaceae, ed. J.G. HAWKES, R.N. LESTER and A.D. SKELDING, Linnean Society Symposium Series (7), Academic Press, London (GOR), 738p.
- SYNON D.E., 1979c: <u>Character states in the stellate haired Solanums</u>, Solanaceae Newsletter (6), 12-15.
- SYMON D.E., 1985: The Solanaceae of New Guinea, J. Adelaide Bot. Gard. 8, 1-171.
- WHALEN N.D., 1979: <u>Speciation in Solanum section</u> Androceras, p.581-59 6 in The Biology and Taxonomy of the Solanaceae, ed. J.G. HAWKES, R.N. LESTER and A.D. SKELDING, Linnean Society Symposium Series (7), Academic Press, London (GBR), 738p.
- WHALEN N.D., 1984: <u>Conspectus of Species Groups in Solanum Subgenus Leptostemonue</u>, Gentes Herbarum <u>12M</u>, 179-282.
- WHALEN N.D., 1986: <u>Andromonoecy in Solanum</u>, p.284-302 in Solanaceae: Biology and Systematics, ed. by N.G. VARCY, New York (USA), Colombia Univ. Press, 603p.

## Capsicum Newsletter, 7 (1988), 80.

EVALUATION ANr) DOCUMENTATION OF EGGPLANT GENMPLASM
E. Vadival and JJT. Kannan Bapu.'

Agricultural Research Ststion, Palur - 607 113, Tamil Nadu Agricultural University - INDIA. Egg plant germplasm accessions are being collected and maintained Pit Agriculturql Research Station, Palur, Tamil Nadu, India. 140 typ9s of egg plant accessions collected both from Indigenous and exotic sources were evaluated and documented from 1984 to 1988. A large number or variation has been obsorved In all the quantitative characters. These accessions were documented into different groups based on the morphological traits, The accessions EP14, EP18, EP21 and EP23 recorded high yield potential and offer scope for furthur selection. EP9, EP17 and EP43 exhibited more number or fruits per plants Cluster bearing of fruits has been observed In the accessions EP59, EP65 and EP75. Based on fruit girth and length, the accessions could be grouped into round fruited,, long frulted and small fruited types.

The germplaem includes <u>S. indicum</u> and <u>S. Khasianum</u> which are resistant to <u>phomoedis</u> <u>blight</u> and other species like <u>S. macrocarpum</u>, <u>S. incanum</u>, <u>S. integrifolium</u>, <u>S.tarvum</u>. <u>S. aethlopicum</u> and S. SisImbrifollum.

## Capsicum Newsletter, 7 (1988), 81.

INTERRELATION BETWEEN WATER CONSUMPTION BY EGGPLANTS AND THE QUALITY OF THE PRODUCT OBTAINED

V.K. Andryushchenko and A.D. Pilipenko

Moldavian Inslv. for Research in Vegetable Growing

Mira Str.50, 278000, Tiraspol, Moldavia, USSR

Perennial data indicate that the highest yield of commercial eggplant product (50-60 tons per) was harvested on plots where the pre-irrigated soil moisture was Wo of least water capacity in 0-30cm. and 0-50 cm. layers. Because of heavy bitterness, fruit obtained'o+ non-irrigated background are not suitable to be used for food. A high background of water supply contribute@ -to -the decrease of the nitrate content - 113 mg./kg. of fresh matter on a non-irrigated background and 60-90 mg./kg. - on irrIgated areas.

One of the major requirements to eggplants as raw material for processing is the absence of bitter taste, which is induced by -the presence of solanine and some polyphenols in the fruit. Besides, the degree of maturity of the fruit, -the level of the solanine content in eggplant fruit is affected by the provision of plants with water. Thus, on growing the variety "Dnestrovetz" without irrigation, the solanine con-tent in fruit of technical ripeness comprised 27 mgl/o,while in a background of high water delivery - it was 7.7 mg%. In this case, the solanine content in different parts of the fruit varied by 10-20 times. Various levels of mineral nutrition did not affect significantly the solanine content in fruit.

For the purpose of carrying out breeding work for decreasing' the solanine content in eggplant fruit it is suggested for the estimation to take fruit of pre-biological or biological ripeness with the indication as to solanine *in* the flesh of the seed; vessel or *in* seed - where its content is at maximum. The use of any other part of tile fruit for testing sharply decreases the effectiveness of screening for this trait.

## **Capsicum Newsletter, 7 (1988). 82-83.**

# SINK SOURCE RELATIONSHIPS OF HIGH AND LOW YIELDING BRINJAL CULTIVARS

N.K.Srinivasa Rao, Indian Institute of Horticultural Research, Hessaraghatta Lake P.O., Bangalore-560 089 India,

Physiologically yield is a reflection of the assimilate supply(the source) to the fruit and the potential of the fruit to Recomodate the assimilate (the sink). The growth and yield of a higher yielding brinjal I, cultivar' Arka Havneet' were compared with a poor yielding one "Annamalaill. Both'Arka Navneet I and I Anna.malailreached the maximum leaf area of 51.66dm 2 and 46.14 dm 2 by 12 weeks after planting. Table i present the data on growth parametors. The leaf area ratio# the ratio of i-elative increments of leaf area and dry weights of the plant was maximum in'Arka 111avneet' by 30 days of plantinL., after which a decrease w(a.9 observed. Net assimilation rate and relative growth rates were high during initial growth stages and decreased as the season progressed. 'Arka llavneet'had the maximum NAR and RGR; but the cultivar differences were not significant. Significant differences for GGR were observed between the two cultivars. The specific leaf weight wns significantly higher in the high yielding cultivar from -the beginning of vegetative growth. The biological yield end, the harvest index in'Arka Navneet'(222 P'nd 78%) was nignificantly higher than infi Annamalai' (137 g and 65%). The fruit yield of 'Arka Navneet' (1.8 kg per plant) was double that of 'Annamalai' (0-95 kg per plant). It appears that a high yielding variety is characterised by a higher CGR, SLW, LAR and harvest index.

Table 1. Growth Parameters of the two brinjal varieties at different stages of growth.

Days after planting									
	16-30	31-45	45-60	61-75	76-90	91- 105	106-120	121- 135	136- 150
1.Leaf area ratio (dm2. g <sup>-1</sup> ) Arka Navneet Annamalai CD 5%	3.68 2.76 Variety	1.81 1.40 =	1.17 0.92 .119	0.98 0.72 Time	0.79 0.54 Interval	0.56 0.37 .17	0.27 0.24 Interactio	0.18 0.10 =	0.12 0.10 .25
2. Net assimilation rate (mg.dm2.date-									
Arka Navneet Annamalai CD 5%	42 28 Variety	72 57 =	92 74 N.S.	114 121 Time	102 88 Interval	79 65 = .25	58 48 Interactio	-36 -18 =	-26 -47 .35
3. Relative growth rate (gg <sup>-1</sup> . day-1) Arka Navneet	0.161	0.156	0.092	0.105	0.087	0.034	0.025		
Annamalai	0.127	0.126	0.083	0.99	0.073	0.029	0.020	0.004 - 0.004	0.005 - 0.004
CD 5%	Variety	=	N.S.	Time	Interval	= .009	Interactio n	=	.013
4. Crop growth rate (g.ground area-1 day-1) Arka Navneet Annamalai CD 5%	0.038 0.013 Variety	0.236 0.184 =	0.826 0.524 .97	4.25 2.78 Time	14.47 8.09 Interval	11.12 6.79 = 2.02	13.62 8.61 Interactio	-2.54 -1.25 =	-2.94 -1.69 2.84
5. Specific leaf wt.(g.dm-2) Arka Navneet Annamalai CD 5%	0.253 0.128 Variety	0.466 0.397 =	0.596 0.543 .03	0.620 0.607 Time	0.731 0.657 Interval	0.842 0.768 = .06	0.942 0.837 Interactio	0.955 0.826 = .08	0.919 0.860

**Capsicum Newsletter**, 7 (1988), 84-85.

CORRELATION STUDIES IN Solanum, melongena L.

E. Vadivel and 3.W. Kennon Bspu.

Agricultural Research Stationt Palur 607 1139 'Tamil Nadu Agricultural University – INDIA. For designing an effective plant brooding programme adequate knowledge about the magnitude and direction of association between yield and its component traits are essential particularly in different segregating generation of crosses. In the present study, the correlation coefficients between yield/plant yield and its component traits and the Inter correlation coefficients among the component traits were worked out in F2 generation of Brinjal cross EP47 x IEP220 yield/plant to positively correlated with number of fruits per plant, number of branchest rruit length and plant height (Table I). Days to first flowering exhibited negative correlation with yield per plant. Number of fruits per plant recorded negative correlation with fruit length and fruit girth. Plant height recorded positive correlation with number of branches. Number of branches and fruit number are directly correlated. Hence for getting significant result in yield improvementg number of fruits per plant and number of branches per plant may be rekoned as first order component and considered as selection criteria In yield improvement programmes.

Table 1. Correlation coeficient in F2 generation of Brinijal cross EP47 x EP22.

Character	Plant height	Number of branches	Number of fruits	Fruit girth	Fruit length	Yield/plant
Days to	0.0938	-0.1804	-0.2306	0.0407	0.0508	-0.1978
First						
flowering						
Plant	-	0.2705	-0.0133	-0.0320	0.0404	0.2701
height						
Number of	-	-	0.5102	0.0302	-0.0294	0.4023
branches						
Number of	_	-	-	-0.2230	-0.1422	0.9406
fruits						
Fruit girth	-	-	-	-	0.0344	0.1823
Fruit	-	-	-	_	-	0.3924
length						

## **Capsicum Newsletter, 7 (1988), 86-87.**

## HERITABILITY ESTIMATES IN SEGREGATING GENERATIONS OF EGG PLANT

E. Vadiwal and 31R. Kennon Bapu.

Agricultural Research Station, Palur 607-113 Tamil Nadu Agricultural University - INDIA.

Heritability and gonsti a advance for six traits in F2 populations of three crosses of egg plant were studied following the methods suggested by Johnson et al (1955). High heritability estimates are helpful in the selection of superior genotypes on the basis of phenotypic performance of quantitative characters. Heritability estimates were found to be Invariably moderate to high for all the economic characters In the three ebosses studied In F2 goneration. Days to first flowering registered moderate heritability with low genetic advance indicating the high Influence of environment over this character. Yield of fruits per plant recorded high heritability with high genetic advance and number of fruits per plant recorded moderate heritability with high genetic advance suggesting involvement of additive gone action. Yield increase could be achieved through the selections for number of fruits par plent In the early generation itself (Table, 1).

#### Literature

Johnson,, H.W. Robinson, H.F. and Comstock, R.E. 1955, Estimates of genetic and environmental variability in soybean Agron J., 471314-318.

Table 1. HERITABILITY AND GENETIC ADVANCE AS PERCENT OF MEAN IN EGG PLANT CROSSES.

Character	Crosses *	Heritability percent	Genetic advance as
			percentage of mean.
Plant height	1	83086	29.26
	2	81.86	26.08
	3	82.82	33.07
Days to first flowering	1	63.41	11.72
_	2	78.34	15.27
	3	57.69	9.59
Number of fruits per	1	41.33	48.41
plant			
_	2	60.66	48.39
	3	58.14	44.51
Fruit length	1	77.61	45.44
	2	80.92	28.59
	3	81.71	32.07
Fruit Girth	1	78.85	2884
	2	75.99	40.91
	3	79.89	33.37
Yield per plant	1	68.29	80.43
• •	2	80.59	52.47
	3	71.11	44.67

<sup>\*1.</sup> Ep 120 x EP107, 2. EP 181 x EP47 x EP 120

## **Capsicum Newsletter, 7 (1988), 88-89.**

STUDY OF RECURRENT AND REGULAR MUTANTS IN 36janum melinagia', L.

E. Vadivel and J.R. Kannan Bapu.

Agricultural Research Stationt Palur 607-113. Tamil Nadu fAgricultural University – INDIA.

The seeds of egg plant cv. 'Annamalai' were irradiated with gamma rays at 2,5, 15 and 25 Kr. The seeds of M3 progenies were reirradiated to got recurrent M 3 progenies. The regular M4 progenies and recurrent M3 Progenies Wave raised simultaneously and compared.

The Performance of both regular M4 and recurrent M3 generation was given In Table 1. In general, the variability is high in RM 3 progenies for plant height, fruit length and yield per plant when compared the M4 progenies, Plant height Increased while fruit length and girth decreased in RM3 than the M4 generation. The number of fruits and yield per plant have been negatively correlated with dose of gamma rays In regular M4 generation and positively correlated wl th gamma rays doses in RM3 generation.

Eventhough the recurrent mutants recorded high yield than the regular mutation progenies, it had deleterious effect on fruit length and fruit girth.

Table 1.

Performance of M4 and Recurrent M3 (RM3) mutants in Brinjal cv. Annamalai.

Character	Dose	Mean		Varia	bility
		M4	RM3	M4	RM3
Days to first	Control	42.2	-	14.46	-
Floweing	2.5 KR	43.73	41.67	46.07	16.04
	15 KR	45.07	41.27	37.78	30.64
	25 KR	48.40	44.00	30.82	22.28
Height (cm)	Control	95.93	-	74.35	-
	2.5 KR	41.13	98.80	134.98	172.31
	15 KR	94.53.	106.93	191.12	337.35
	25 KR	98.06	109.30	236.21	329.38
Fruit length	Control	9.19	-	0.58	-
(cm)	2.5 KR	7.40	7.14	1.53	1.62
	15 KR	7.92	6.17	1.51	1.58
	25 KR	8.86	6.51	2.74	3.24
Fruit Girth	Control	5.93	-	0.40	-
(cm)	2.5 KR	6.05	4.13	1.78	0.40
	15 KR	5.17	3.26	0.98	1.35
	25 KR	3.87	3.41	2.05	0.92
Number of	Control	32.33	-	17.28	-
Fruits	2.5 KR	34.87	22.93	34.70	25.70
	15 KR	22.30	18.93	31.84	25.83
	25 KR	20.33	29.33	25.27	31.69
Yield per	Control	1.22	-	0.03	-
Plant (kg)	2.5 KR	1.32	1.07	0.04	0.05
	15 KR	1.20	1.20	0.05	0.09
	25 KR	1.00	1.32	0.06	0.09

## **Capsicum Newsletter, 7 (1988), 90-91.**

## SOIL APPLICATION OF FUNGICIDE5 AGAINST WILT OF EGGPLANT

Ko Se Kapoor and S. Re ShMrMa I.A.R.I., R\*gional Stationg Katraing Kullu Valleys, H.P.-175.129

Soil sickness is one of the most important limiting factor for eggplant (4ojaggm,gglongena) seed production in Northern part of India. The principal cause is wilt caused by <u>Fusarjum-Solanj</u>. The characteristic symptoms are stunting of plants and withering of immature fruits, yellowing of leavost drooping of opical portion and ultimately drying of whole plant. Affected roots exhibit soft and watery appearencee

In the present studyg eleven fungicides were tried against wilt disease in a replicated sick field trial. Eggplant seedlings var. Pusa Purple Long# raised in sterlizod soil# were transplanted after dipping the roots for 20 min In the test solution of fungicides. One hundred oil solution of respective fungicidoe was applied four times around the vicinity of root zone of each plant at 15 days interval during the growing period. Control received water treatment only.

It is axiomatic from the table that all the fungicides were better than control. The mortality rate was least (2.,08) in daconil-2787\* The next best fungicides were bavistLn and rovral. All the fungicides except calizin and brassicol produced significantly more healthy fruits than control. The differences in fresh fruit weight were non significant among different treatments except calixin and brassicol which were found to be toxic, Considering different parameters daconil-2787 was found superior over other fungicides in controlling wilt of eggplant.

Table: Efficacy of different fungicides against Fusarium wilt of eggplant.

Fungicide	Conc.(%)	Average number of wilted plants	Average number of healthy fruits	-	Average fresh fruit weight (kg)	Average seed weight (gm)
Bavistin	0.2	4.17	65	22	11.317	238
Blitox	0.3	14.58	106	21	18.683	242
Brassicol	0.3	16.67	40	21	6.817	63
Calixin	0.1	16.67	40	38	3.667	48
Captan	0.3	6.25	104	30	17.817	125
Ceresean	0.2	10.42	102	32	17.517	245
Wet						
Cuman L	0.3	6.25	105	22	17.003	207
Dacconil- 2787	0.2	2.08	115	19	19.083	268
Difoltan-	0.2	6.25	103	32	18.167	220
80	0.0	4.17	104	26	11.022	100
Rovral	0.2	4.17	104	26	11.833	128
Zineb	0.3	18.75	111	29	18.217	202
Control	-	37.50	90	43	15.33	167
C.D. at 5%		9.6875	43.5321	N.S.	6.53499	10.1223
C.D. at 1%		13.1976	59.3046		8.90274	13.7898

## Capsicum Newsletter, 7 (1988), 92.

## <u>SCLEROTINIA SCLEROTIORUM</u> - A THREAT TO SEED PFIDDUCTION OF EGGRLANT

K. S. Kapoor

I.A.R.I. Regional Stationg Katrain2 Kullu Valley, H.P. - 175129

During September 1987, typical wilting of seed crop of eggplant variety Pusa Purple Cluster was observed at the above IrBtitute's faM7 situated at an altitude of 1676 m above sea. Level more than 40% plants in full bearing showed severe wilting and dried up within a monthts period. The initial symptoms were circular to elongate water soaked lesions closer to the inflorescence followed by watery soft rot. In the advance stages creamy coloured compact sclerntial initials as well as matured black sclerotia of varying sizes were evident on above grnund parts. The invaded stem and branches gave bleached appearence and fruits exhibited prbgressing sign of discoloration from calyx erd which, boweverg remained attached to the wilted plant, on an average each affected fruit was found to contain 3,400 g of fresh sclerotia which were as small as mustard seed or as large as 3.0 x 1.5 am, Roots did not show any sign of i nfec t io no

The characteristic signs and symptoms on the host and description of the pathogen given by Mordue and Holliday(1976) confirmed the identity of the fungus as <u>Sclerotinia sclerotiorum</u>.

The weigh of 1000 seed extracted from diseased and healthy fruits was ?00 and 3200 mg with their respective germination 0 and 100% under optimum conditions. Blotter method as recommended by International Seed Testing Association (1966) failed to establish the internal or external Seed-borne nature in affected eggplant seeds.

INTEMNATIONAL SEED TESTING ASSoCIATION, 19669 International rules for seed health testing. Proc. Internat. Seed Test. Assoc, 31, 1-152.

MORDUE, J,E.M, and P. HoLLIDAY 1976. <u>Sclerotinia sclerotiorum</u>. No. 513 in set of Description of Pathogenic Fungi and Bacteria Common. Mycol. Inst., Kew, Surrey, England.

## **Capsicum Newsletter**, 7 (1988), 93-94.

A VIRU8 DISEASE OF EGGPLANT IN TURKEY: EGGPLANT MOTTLED DWARF VIRUS

#### S.ERKAN

Department of Plant Protection, Agricultural Faculty, University of Ege, 35100 Bornova - izmir, Turkey

Eggplant is one of the most popular and profitable vegetable crops extensively grown in many regions of Turkey over an area of about 35000 ha. In recent years, the cultivation of eggplant in both field and glass-or plastic houses has been considerably increased. However, in the course of the past two growing seasons it was observed that a virus disease had become a serious problem in the production areas of eggplant over especially Southern and Western parts of Turkey. Affected plants showed chlorotic mottling, vein clearing and deformation on leaves followed by the reduction in leaf size. At the further stage, it was seen that foliar symptoms were accompanied by mild or severe stunting and poor fruit set.

To find out the host range of the virus involved mechanical transmission trials were performed by rubbing leaf extracts from diseased eggplants on celite-dusted leaves of certain indicator plants. The virus in question was maintained in N. tabacum L. "White Burley" and this species was also used as assay plants for determining the physical properties of the virus. The data from these studies are summarized in Table 1.

When the present virus from eggplants was tested with the antiserum to eggplant mottled dwarf virus (DIDV), it was observed a positive relationship. Although it has been still continued the works as to the examinations of the virus in the electron microscope, the preliminary results obtained showed that bullet-shaped rhabdovirus-Like particles could be present in foliar tissue of infected plants. Symptoms on the indicator plants, physical properties and first examinations in the electron microscope corresponded to those reported for EMDV (1,2,3,4). This identification was further confirmed by serological assays. Thus, the serious virus disease on eggplants can be attributed to EMDV which has been recorded to occur on eggplants in Italy and Tunisia (1,3).

Table 1. Symptoms caused by the virus from eggplants on certain indicator plants and the physical properties of the virus involved.

Indicator Plants	Symptoms
Chenopodium quinoa Willd	Yellowing
C.amaranticolor Coste and Reyn.	Yellowing
Datura stramonium L.	Chlorotic spots
Gomphrena globosa L.	Chlorotic spots
Lycopersicon esculentum Mill.	Yellow mottling, leaf deformation
Nicandra physaloides (L.) Gaern.	Yellow spots
Nicotiana debneyi Domin.	Yellow mottling
N. glutinosa L.	Yellow mottling, vein-clearing
N. rustica L.	Yellow mottling, Yellowing
N. tabacum L. "Maden"	Yellow mottling, Yellowing
N. tabacum L. "Xanthi"	Yellow mottling, stunting
N. tabacum L. "White Burley"	Yellow spots, vein-clearing, Yellowing
Solanum melongena L.	Yellow mottling, leaf deformation, vein-
	clearing, stunting.
DEP	1/1000 – 1/`10000
TIP	$55 - 60^{\circ}$ C
LIV	2 – 4 days

## Literature cited:

- 1. CHERIF, C. and G.P. MARTELLI, 1985, Mottled dwarf of eggplant in Tunisia. FAO Plant Prot.Bull. 33: 166-167.
- 2. MARTELLI, G.P. and C. CHERIF, 1987. <u>Eggplant mottled dward virus associated</u> with vein yellowing of honeysuckle. J. Phytopathology 119: 32-41.
- 3. MARTELLI, G.P. and M. CIRULLI, 1969. Mottled dward of eggplant (Solanum melongena L.), a virus disease. Ann. Phytopathol. 1: 393-397.
- 4. MARTELLI, G.P. and M. RUSSO, 1973. Eggplant mottled dward virus. CM I/AAB Description of Plant Viruses No:115, 4p.

## **ANNOUNCENENTS**

The Proceedings of the VIth Eucarpia Meeting on 'Genetics and Breeding on Capsicum and Eggplant' held in Zaragoza, Spain in 1986 are still available.

If you are interested in receiving them you can apply to:

R. Gil Ortega S.I.A. - D.G.A. Apartado 727 50080 Zaragozaj Spain

## **RECEIVED PAPERS**

## **Capsicum**

- ADIVER S.S., HIREMATH P.C., PATIL N.K., HEGDE R.K., DHARMATTI P.R., 1987 -Seed mycoflora of chilli and their role on seed germination -Current Research, 16 (5), 70-72.
- ALONI B., PASHKAR T., 1987 Antagonistic effects of paclobutrazol and gibberellic acid on growth and some biochemical characteristic of pepper (Capsicum annuum) transplants Scientia Horticulturae, 33 (3-4), 167-177.
- ANAND N., DESHPANDE A.A., RAMACHANDER P.R., 1987 Intra-group geometry in <u>Capsicum</u> annuum Genetica Agraria\*, 41 (4), 453-460.
- AVGELIS A.D., 1987 Viruses of pepper in plastic houses in Crete Netherlands Journal of Plant Pathology, 93 (4), 153-158.
- BHARGAVA Y.R., 1987 Female incompatibility in <u>Capsicum</u> annuum L. Plant Cell Incompatibility Newsletter, 19, 10-13.
- DEVADAS N., SADANANDAM A., RAO R.K., SUBHASH K., 1987 Induced somatic aberrations and chlorophyll mutations in <u>Capsicum</u> by insecticides Cytologia, 52 (2), 235-241.
- DIAZ I., MORENO R., POWER J.B., 1988 Plant regeneration from protoplasts of <u>Capsicum annuum</u> Plant Cell Reports, 7 (3), 210-212.
- ESCUDERO J., FORNARIS-RULLAN G., CARABALLO E., 1987 Yield and tolerance of bell pepper (Capsicum annuum L.) cultivars to potato virus Y isolate from Puerto Rico Journal of Agriculture of the University of Puerto Rico, 71 (3), 337-340.
- GERBER J.M., MOHD-KHIR I., SPLITTSTOESSER W.E., 1988 Row tunnel effects on growth, yield and fruit quality 'of bell pepper Scientia Horticulturae, 36 (3-4), 191-197.
- GLOBERSON D., FEDER Z., 1987 The effect of seed priming and fluid drilling on germination emergence and growth of vegetables at unfavourable temperatures Acta Horticulturae, 198, 15-21.
- HARINI I., LAKSHMI N., PRAKASH N.S., 1987 A note on colchicine-induced interchange heterozygosity in <u>Capsicum annuum L.</u> Current Science, India, 56 (20), 1075-1076.

- HEDGE D.M., 1987 Growth analysis of bell pepper (Capsicum annuum L.) in relation to soil moisture and nitrogen fertilization Scientia Horticulturae, 33 (3-4),179-187.
- HIBBERDA.M., BASSETT M.J., STALL R.E., 1987 Allelism tests of three dominant genes for hypersensitive resistance to bacterial spot of pepper Phytopathology, 77 (9), 1304-1307.
- HIBBERD A.M., STALL R.E., BASSETT M.J., 1987 Different phenotypes associated with incompatible races and resistance genes in bacterial spot diseases of pepper Plant Disease, 71 (12)0 1075-1078.
- KEARNEY B., RONALD P.C., DAHLBECK D.j STASKAWICZ B.J., 1988 Molecular basis for evasion of plant host defence in bacterial spot disease of pepper Nature, UK, 332 (61600 541-543.
- KUHN C.W., PADGETT G.B., NUTTER F.W.Jr., 1987 Resistance in pepper to tobacco etch virus Phytopathology, 77 (12), 1722.
- KUMAR O.A., PANDA R.C. RAO K.G.R., 1987 Cytogenetic behaviour of hybrids between <u>Capsicum annuum L.</u> and <u>Capsicum frutescens L.</u> Genetica Iberica, 39 (1-2), 147-157.
- KUMARI P.N., LAKSHMI N., 1987 First report on secondary trisomy in <u>Capsicum</u> annvum L. Proceedings of the Indian National Science Academy, B (Biological Sciences), 53 (2), 153-156.
- LAKSHMI N., NALINI P., 1987 Cytology of a tetrasomic plant of <u>Capsicum</u> annuum L. Current Science, India, 56 (22), 1181-1182i
- LAKSHMI N., POLAGANI V.R., 1987 Cytomorphological studies in two autotriploids of Capsicum annuum L. Cytologiat 52 (3), 661-666.
- LEE C.T., 1987 'Guam Super Hot' chili pepper HortScience, 22 (6), 1341.
- MEMANE S.A.0 JOI M.B.t KALE P.N.s 1987 'Screening of chilli cultivars against leaf curl complex Current Research Reporter, Mahatma Phule Agricultural University, 3 (1), 98-99.
- MORRISON R.A., 1987 Gametoclonal variation in pepper Dissertation Abstracts International, B, 48 (5), 1226 B.
- NIEDZ R.P., STEPHENS C.T., MURAKISHI H.H., 1987 Isolation of pepper (Capsicum annuum) protoplasts Phytopathology, 77 (12), 1747.

- NIELSEN T.H., VEIERSKOV B., 1988 Distribution of dry matter in sweet pepper plants (Capsicum annuum L.) during the juvenile and generative growth phases Scientia Horticulturae, 35 (3-4), 179-187.
- NOWACZYK P., 1987 Spontaneous and induced polyembryony in pepper (Capsicum annuum L.) Genetica Polonica, 28 (1-2), 109-125.
- NOWACZYK P., KRYGER H., 1987 The frequency of poly-embryony in F1 F2 and generations from mono- and two-embryonic seeds in pepper (Capsicum annuum L.) Genetica Polonica, 28 (3), 271-275.
- OSMAN O.A., GEORGE R.A.T., 1988 Controlled deterioration as a vigour test for sweet pepper seed Acta Horticulturae, 218, 109-114.
- PEZESHKI S.R., SUNDSTROM F.J., 1988 'Effect of soil anaerobiosis on photosynthesis of <u>Capsicum annuum</u> Scientia Horticulturae, 35 (1-2), 27-35.
- RAST A.T.B., STIJGER C.C.M.M., 1987 Disinfection of pepper seed infected with different strain of Capsicum Mosaic Virus by trisodium phosphate and dry heat treatment Plant Pathology, 36 (4), 583-588.
- SAXENA O.P., SINGH G., 1987 Osmotic priming studies in some vegetable seeds Acta Horticulturae, 215, 201-207 (also eggplant).
- SCHULTHEIS J.R., CANTLIFFE' D.J., 1987 Improved stand establishment in pepper with gel mix seeding Acta Horticulturae, 198, 141-148
- SCHULTHEIS J.R., CANTLIFFE D.J., BRYAN H.H., STOFFELLA P.J., 1988 Planting methods to improve stand establishment, uniformity, and earliness to flower in bell pepper Journal of the American Society for Horticultural Science, 113 (3), 331-335.
- SHIFRISS C., 1987 Segregation of seven traits in pepper HortScience, 22 (5), 944-945.
- SHIFRISS C., EIDELMAN E., 1987 Inheritance studies with nine characters in <u>Capsicum</u> annuum L. Euphytica, 36 (3), 873-875.
- SINGH R.N., ROY S.K., 1987 Meiotic abnormalities and pollen fertility in C and C generations of autotetraploid <u>Capsicum</u> Genetica Agraria, 41 (4), 137-347.
- SMITH P.G., VILLALON B., VILLA P.L., 1987 Horticultural classification of peppers grown in the United States HortScience, 22 (1), 11-13.

- SRIPICHITT P., NAWATA E., SHIGENAGA S., 1987 In vitro shoot-forming capacity of cotyledon explants in red pepper (<u>Capsicum</u> annuum L. cv 'Yatsufusa') Japanese Journal of Breeding, 37 (2), 133-142.
- SRIPICHITT P., NAWATA E.t SHIGENAGA S.~ 1988- The effects of exposure dose and dose rate of gamma radiation on in vitro shoot-forming capacity of cotyledon explants in red pepper (Capsicum annuum L. cv 'Yatsufusa') Japanese Journal of Breeding, 38 (1), 27-34.
- TANZI M., BETTI L., CANOVA A., 1988 Protection of pepper crops under glass with the mild mutant M-1 against PepMV spontaneous infections -Advances in Horticultural Sciences, 2, 67-70.
- WOLF J., PRUDEK M., 1987 Correlations among some measures of phenotypic stability in sweet pepper (Capsicum annuum L.) Archiv fUr Gartenbau 35 (4), 169-173.
- YAGISHITA N., HIRATA Y., 1987 Graft-induced change in fruit shape in <u>Capsicum</u> annuum L. 1. Genetic analysis by crossing Euphytica, 36 (3), 809-814.

## **Eggplant**

- ALCONERO L., ROBINSON R.W., DICKLOW B., SHAIL J., 1988 <u>- Verti Cil lium</u> wilt resistance in eggplant, related Solanum species, and interspecific hybrids HortScience, 23 (2)9 388-390.
- AWASTHI C.P., ABIDI A.B., DIXIT J., 1987 Biochemical constituens of promising cultivars of brinjal Indian Journal of Horticulture, 44 (3-4), 245-249.
- CHADHA M.L., HEDGE R.K., 1987 Graphic analysis of some agronomic characters in brinjal Indian Journal of Horticulture, 44 (3-4), 220-225.
- DHANKAR B.S., 1988 Progress in resistance studies in the eggplant Solanum <u>melongena</u> L.) against shoot and fruit borer <u>(Leucinodes orbonalis Guen.)</u> infestation Tropical Pest Management, 34 (3), 343-345, 366, 370.
- DIXIT J., GAUTAM N.C., 1987 Studies on hybrid vigour in eggplant (Solanum melongena Linn.) Indian Journal of Horticulture, 44 (1-2), 64-77.
- GOPINATH G., MADALAGERI B.B., Inheritance of certain physio-biochemical characters in eggplant (Solanum melongena L.) Mysore Journal of Agricultural Sciences, 21 (1), 47-49.

- KHAN A.N.A., SHETTY K.S., PATIL R.B., 1988 Multiplication of Pseudomonas solanacearum in rhizosphere and root tissue of susceptible and resistant varieties of Solanum melongena Journal of Phytopathology, 121 (4), 313-317.
- KHURANA S.C., SINGH G.R., THAKRAL K.K., KALLOO, PANDITA M.L., PANDEY U.C., 1987 Phenotypic stability for fruit yield in brinial Haryana Agricultural University Journal of Research, 17 (2), 189-191.
- LI H.P., GOTH R.W., BARKSDALE T.H., 1987 Increased tolerance to bacterial wilt in eggplant Phytopathology, 77 (6), 988.
- LI H.P., GOTH R.W., BARKSDALE T.H., 1988 Evaluation of resistance to bacterial wilt in eggplant Plant Disease, 72 (5), 437-439.
- MOHAMED E.I., LESTER R.N., MUMFORD P.M., 1088 Viability of eggplant seed -Tropical Agriculture, UK, 65 (3), 279-280.
- NISHIO T., SATO T., TAKAYANAGI K., 1987 Efficient plant regeneration from hypocotyl protoplast in eggplant (Solanum melongena L. and Solanum insanum L.) Japanese Journal of Breeding, 37 (4), 389-396.
- ROTINO G.L., FALAVIGNA A., FIUME F., NERVO G., RESTAINO F., 1987 -Possibility of eggplant (Solanum melongena L.) improvement through in vitro techniques Genetica Agraria, 41 (3), 314-315.
- RUDRAPAL D., NAKAMURA S., 1988 Use of halogens in controlling eggplant and radish seed deterioration Seed Science and Technology, 16 (1), 115-121.
- RUDRAPAL D., NAKAMURA S., 1988 The effect of hydration-dehydration pretreatments on eggplant and radish seed viability and vigour -Seed Science and Technology, 16 (1), 123-130.
- SIHACHAKR D., HAICOUR R., SERRAF I., BARRIENTOS E., HERBRETEAU C., DUCREUX G., ROSSIGNOL L., SOUVANNAVONG V., 1988 Electrofusion for the production of somatic hybrid plants of <u>Solanurh melongena</u> L. and Solanum khasianum C.B. Clark Plant Science, Irish Republic, 57 (3), 215-223.
- TUBEROSA R., SANGUINETI M.C., CONTI S., 1987 Anther culture of eggplant (Solanum melongena L.) lines and hybrids Genetica Agraria, 41 (3), 267-274.

## ANALYTICAL INDEX

## **Pepper**

Breeding	
Capsaicin content	41
Composite cross	
Cultivar	47
Days to maturity	52
Diallel crosses	
Fruit characteristic	44, 46
Heritability	42
Heterosis	49
Once over harvest	51
Plant height	52
Yield	37, 39, 52
Capsicum frutescens	46
Disease and pest resistance	
Fungi	
Phytophthora capsici	62
Nematodes	
Meloidogyne incognita	63
Viruses	
Cucumber Mosaic Virus	
Tobacco Etch Virus	
Tobacco Mosaic Virus	67
Tobacco Ring Spot Virus	67
Tobamoviruses	20
Transmission	68
Germplasm collection	· · · · · · · · · · · · · · · · · · ·
Interspecific cross	
Male-sterility	
Microsporogenesis	
Natural cross pollination	
Physiology	56
Pollen storage	30
Seeds storage	58, 60
Eggplant	
Breeding	
Heritability	
Solanine content of fruit	
Vield	82 84

Fungi	
Fusarium solani	90
Sclerotinia sclerotiorum	92
Viruses	
Eggplant Mottled Dwarf Virus	
93	
Germplasm collection	80
Mutagenesis	88
Taxonomy	

### LIST OF THE RECIPIENTS

#### **ALGERIA**

Dept. d'Agronomy Un6rale, Inst. National Agronomique, EL HARRACH-ALGER

#### **ARGENTINA**

Catedra de Fitotecnia, Fac. Ciencias Agrarias, (4700) CATAMARCA Estacion Experimental La Consulta, (I.N.T.A.), Casilla de Correo 8, 5567 La Consulta MENDOZA Inst. Botanico, Universidad de Cordoba, CORDOBA 5000

#### **AUSTRALIA**

Department of Primary Industries, G.P.O. Box 46, BRISBANE-Queensland 4001

Department of Primary Industries, Bundaberg Research Station, Mail Service

108, Ashfield Road, BUNDABERG-Queensland 4670

Department of Primary Industries, Horticultural Research Station, P.O.Box 538, BOWEN-Queensland 4805

Department of Primary Industries, Plant Pathology Branch, Meiers Road,

INDOOROOPILLY Queensland 4068 Department of Primary Industries, Redlands Horticultural Research Stat.,

P.O.Box 327, CLEVELAND-Queensland 4163

#### **AUSTRIA**

Inst. fUr Pharmakognosie, Universitdt Wien, Wdhringerstrasse 25, 1090 WIEN

#### **BOLIVIA**

Centro Fitogenetico Pairumani, A.A. 128, COCHABAMBA

#### **BRASIL**

DELLA VECCHIA Paulo T., Rua Teodoro Sampaio 2550-41 andar, 05406-SAO PAULO-SP

Dept. de Fitotecnica, Universidade Federal de Vigosa, 36.570 VICOSA M.G.

Dept. de Genética, ESALQ, Caixa Postal 83, 13.400 PIRACICABA - SAO PAULO

EMBRAPA, Iica-Cenargen, C.P. 10.2372, 70.000 BRASILIA DF

EMBRAPA-CNPH, C.P. 07.0218, 70.359 BRASILIA DF

EMBRAPA-UEPAE-Belen, C.P.130, BELEM - PARA 66.000

Fundação Inst. Agronomico di Paran&, Area de Documentagão, Rodovia Celso Garcia Cid - km 375, Caixa Postal 1331, 86100 LONDRINA-PARANA'

Inst. Agronomico de Campinas, Cx Postal 28, 13028 CAMPINAS SP

#### **BULGARIA**

Institute of Genetics and Plant Breeding, 1113 SOFIA

Institute of Introduction, and Plant Resources, SADOVO 4122

Institute of Plant Physiology, of Bulgarian Academy of Sciences\$ Academican Bouchevstr. 6, SOFIA Institute of Plant Protection, KOSTINBROD 97113

MARITZA, Vegetable Crops Research Institute, 4003 PLOVDIV

V. KOLAROV, Higher Institute of Agriculture, PLOVDIV

#### **BURKINA FASO**

IRAT, B.P. 910, BOBO DIOULASSO

#### **CANADA**

Agriculture Canada, Research Station, P.O.Box 1000, AGASSIZ-B.C. PADATA, 627 Aquarius Rd. Ri 2, VICTORIA - BRITISH COLUMBIA

Stokes Seeds Limited, Research Center, 39 James St.-P40.Box 10, ST. CATHARINES-Ont. L2R 6R6

#### **CAPE VERDE**

INTA, C.P. 84, PRAIA

#### **CHILE**

CASSERES Ernesto, La Pastora 181 Dep. 140, SANTIAGO 10

Universidad Austral de Chile, Inst. de Producion Vegetal, Facultad de Ciencias Agrarias, Casilla 567, VALDIVIA

#### **COLOMBIA**

I.C.A., A.A. 51764, MEDELLIN

I.C.A., Programa Hortalizas, A.A.233, PALMIRA

Universidad Nacional de Colombia, Apartado Aereo 237, PALMIRA

#### **COSTA RICA**

CATIE-MIP, 7170 TURRIALBA

Proyecto Regional Maneyo Integrado, De Plagas-Coordinaduria Costa Rica, Apdo. 843-2050 San Pedro, MONTES DE OCA-SAN JOSE'

Sede Universitaria Regional, del Atl&ntico, Universidad de Costa Ricat Apdo 119, TURRIALBA Unidad de Recursos Genéticos, CATIE, TURRIALBA 7170

#### **CUBA**

Centro Agronomico Tropical, de Investigacion y Ensenahza, Apartado 74, TURRIALBA Centro de Informacion, y Documentacion Agropecuarioj Gaveta Postal 4149, LA HABANA 4 Dept. de Proteccion de Plantas, INIFAT calle I esquina 2j (Santiago de Las Vegas), CIUDAD DE LA HABANA

Horticultural Inst. Liliana Dimitrova, km 33--Y2 Carretera de Bejucal A Quivican, LA SALUD-LA HABANA

Inst. de Investigaciones Fundamentales, en Agricultura Tropical, calle 1 esq. a 2 (Santiago de Las Vegas), CIUDAD HABANA

#### **CZECHOSLOVACKIA**

Dept. of Genetic Resources, Div. of Genetics and Plant Breedingi Inst. of Plant Production, Ruzyn6 507, 161 06 PRAGUE 6

Inst. of Experimental Botany, Czechoslovak Academy of Science# Sokolovska\* 6, 772 00 OLOMUC Research and Breeding Insti, for Vegetable and Special Plants, 94701 HURBANOVO

Research Inst. of Vegetable Growing, and Breeeding# 772 36 OLOMOUC

Slachttitelska Stanica, PSC 925 24, PRALOVA PRI-SENCI

Vyskumny a slaschtitelsky, ustav zeleniny-VRBANOVO, Slachtitelska stanica, 93041 KVETOSLAVOV

#### **EGYPT**

Faculty of Agriculture, P.O.Box 84, KAFR-EL-SHEIKH

#### EL SALVADOR

Centro Nacional, de Tecnologia Agropecuaria, Km 33-Y2 carretera a Santa Ana, SAN ANDRES-LA LIBERTAD

#### **ETHIOPIA**

Bako Agricultural Research Center, P.O.Box 3, BAKO SHOA

Horticultural Development Project, P.O.Box 62320, ADDIS ABEBA Plant Genetic Resources Center, P.O.Box 30726, ADDIS ABEBA

#### **FRANCE**

Centre de Recherche T6zier, Domaine de Maninet, Route de Beaumont, 26000 VALENCE CIRAD-IRAT, 34000 MONTPELLIER

Ecole Nat. Sup. d'Horticulture, 4 rue Hardy, 78009 VERSAILLES

Ets Asgrow-France, B.P. n.5, Saint Martin le Beau, 37270 MONTLOUIS-SUR-LOIRE

Ets Gautier, B.P. n.2, 13630 EYRAGUES

Griffaton Seeds, Mas d'Aptel, 30510 GENERAC

HENNART J.W., 26 bis Puech du Teil, 30000 NIMES

I.N.R.A., Station d'Am6lioration, des Plantes Maraich4res, B.P. 94, 84140 MONTFAVET

I.N.R.A., Station de Pathologie V6g6tale, B.P. 94, 84140 MONTFAVET

I.N.R.A.-G.E.V.E.S., Domaine d'Olonne BP 1, Les Vigneres, 84300 CAVAILLON

IART-CIRAD-Reunion, 97487 Saint-Denis Cedex, REUNION (Ile De La Reunion)

Institut de Recherches Vilmorin, LA MENITRE, 49250 BEAUFORT EN VALEE

Institut de Recherches Vilmorin, Centre de la Costi&re, Ledenon, 30210 REMOULINS

Institut de Recherches Vilmorin, La Menitre, 49250 BEAUFORT EN VALEE

Laboratoire de Phytomorphologie, Exp6rimentale-Universit6 de Provence, 3

Place V. Hugo, 13331 MARSEILLE CEDEX 3

Laboratoire du Phytotron, C.N.R.S., 91190 GIF-SUR-YVETTE

Les Graines Caillard S.A., Domaine du Moulin, 84260 SARRIANS

MINISTERE de 11AGRICULTURE, Groupe d'Etudes des Varietes, et Semences-Domaine d'Olonne, B.P. I-Les Vigneres, CAVAILLON 84300

ORSTOM, 2051 Av. du Val de Mont Ferrand, B.P. S045, 34032 MONTPELLIER

POCHARD E.-INRA, Station d'Amélioration, des Plantes Maraichéres, B.P. 94, 84140 MONTFAVET

Royal Sluis France Society, Mas de Rouzel-Chemin des Canaux, B.P. 1431, 30017 NIMES

Soci6t6 Clause, 91220 BRETIGNY-SUR-ORGE

Soci6t6 Clause, Mas St. Pierre-La Galine, 13210 ST. REMY DE PROVENCE

Station d'Am6lioration des Plantes, I.N.R.A.-C.N.R.A., Route de Saint Cyr, 78000 VERSAILLES

T6zier, Centre de Recerche, Domaine de Maninet, Route de Beaumont, 26000 VALENCE SUR RHONE

## FRENCH WEST INDIES

INRA-CRAAG, BP 1232, 97184 POINTE-A-PITRE-GUADELOUPE

#### **EAST GERMANY**

Zentralinstitut fUr Genetik, und Kulturpflanzenforschung, Corrensstrasse 3, 4325 GATERSLEBEN

#### **GREAT BRITAIN**

C.A.B. International, Plant Breeding Abstract, Wallingdorf, OXON OX10 8DE

Dept. of Agricultural Botany, Plant Sciences Laboratories, University of Reading, READING RG6 2AS

Plant Biology Dept., Birmingham University, P.O.Box 363, BIRMINGHAM B15 2TT

Schering Agrochemicals Ltd., Chesterford Park Research Siat., SALLRON

WALDEN-Essex CBIO 1XL

Scottish Crop Research Inst., Invergowrie, DUNDEE DD2 5DA

#### **GREECE**

Greek Gene Bank-Cereals Inst., North Greece Agric. Res. Center, THESSALONIKI Inst. of Vegetable Crops, HERAKLION-CRETE 711 10 LEPENIOTIS C., P.O.Box 10637, 54110 THESSALONICHI Plant Protection Inst., 71110 HERAKL16N-CRETE

#### **GUATEMALA**

ICTA, Ave. La Reforma P-60, Zona 9, Edificio Galerias Reforma, GUATEMALA Agricultural Sciences, Technology Inst. and Agronomy School# of Universidad de Sn. Carlos

#### **HONDURAS**

Escuela Agricola Panamericana, Box 93, TEGUCICALPO

#### HUNGARY

Agricultural Research Inst. of, the Hungarian Academy of Sciences, Marx t6r 2, 2462 MARTONVASAR

ANDRASFALVY A., Research Inst. for Vegetable Cropsi Budat6t6ny Station, Park u. 2-P.O.B. 950 1775 BUDAPEST

Institute for Fruit, and Ornamental Growing, FERTOD H-9431

Institute of Vegetable Growing, University of Horiculture, M6nesi ut. 44, 1118 BUDAPEST

Library, Seed Production and Trading Company, P.O.Box 41t 6601 SZENTES

Research Centre for Agrobotanyo N.I.A.V.I.T., 2766 TAPIOSZELE

Research Inst. of Vegetable Crops, Budat6t6ny Stationj Park u. 2-P.O.B, 95, 1775 BUDAPEST

Research Institute, Seed Production and Trading Company, P.O.Box 41, 6601 **SZENTES** 

Research Station, of Agricultural University, P.O.Box 3, 4014 PALLAG-DEBRECEN

University of Agriculture, Dept. Plant Research, 8361 KESZTHELY

Vegetable Crops Institute, Red Pepper Research Station, Obermayar t6r 9, KALOCSA 6300

Vegetable Crops Research Institute, P.O.Box 116, 6001 KECSKEMENT

#### **INDIA**

Ankur Agric. Research Laboratories, 27 New Cotton Market Layout, NAGPUR 440 018 M.S.

Ankur Seeds Port. Ltd, 27 New Cotton Market Layout, Opp Bus Stop, NAGPUR 440 018 Burdwan University, BURDWAN 713 104

Central Experimental Station, Wakawali, DAPOLI 415 712 (Dist. Ratnagiri -Maharashtra)

CHES HINOO HOUSE, Shukla Colony, RANCHI - Biharstate

Dept. of Biochemistry, Institute of Science, 15 Madame Cama Road, BOMBAY 32

Dept. of Botany, Dharmpeth Science College, Near Ambazari Garden, NAGPUR 440 010

Dept. of Botany, Nagarjuna University, NAGARJUNA NAGAR 522 510

Dept. of Botany, University of Rajasthan, JAIPUR - 302 004

Dept. of Horticulture, Banaras Indu University, VARANASI 221 005

Dept. of Plant Pathology, Punjab Agricultural University, LUDHIANA Punjab 141 004

Dept. of Vegetable Crops, Landscaping and Floriculture, Punjab Agricultural University,

**LUDHIANA - 141 004** 

Dept. of Vegetable, Crops & Biochemistry, Punjab Agricultural University, LUDHIANA 141 004

#### **INDIA**

Div. of Mycology, and Plant Pathology, I.A.R.I., NEW DELHI 110 012

Div. of Plant Physiology and Biochem., Indian Inst. of Hortic. Sciences, Hessaraghatta Lake P.O., BANGALORE 560 089

Div. of Vegetable Crops, Indian Inst. of Horticultural Res., Hessaraghatta Lake P.O., BANGALORE 560 089

I.A.R.I. Library, NEW DEHLI - 110 012

I.A.R.I., Regional Sótion, KATRAIN - Kullu Valley - HP 175 129

I.A.R.I., Division of Genetics, NEW DEHLI 110 012

I.C.A.R., Krishi Bhavan, NEW DELHI 110 001

Indian Inst. of Hort. Research, 255 Upper Palace Orchards, Post Box 8025, BANGALORE 560 080

Indo-American Hybrid Seeds, NO. 214 Palika Bhavan R.K. Puram, Sector XIIIj NEW DEHLI - 110 066

Kerala Agricultural University, College of Horticulture, P.O. Vellanikkara-680 654, TRICHUR - KERALA -

Library, Tamil Nadu Agricultural University, COIMBATORE 641 003

Library, University of Horticultureo and Forestry, SOLAN (P.O.: NAUNI) - 173 230 H.P.

NATH SEEDS Ltd., Adalat Road, AURANGABAD 431005

NEHRU Library, Haryana Agricultural University, HISSAR

Orissa University, of Agriculture and Technology, Dept. of Horticulture, BHUBANESWAR 751 003

Regional Agric. Research Station, Lam - GUNTUR 522 034

Regional Fruit Research Station, Cuddapah District A.P., ANANTHARAJUPET 516 105

Sher-e-Kashmir University, of Agricultural Sc. and Tech., Shalimar, SRINAGAR 191 121

Tamil Nadu Agricultural Univ., Agricultural Research Station, South Arcot District, TAMILNADU - PALUR 607 113

Tamil Nadu Agricultural Univ., Faculty of Horticulture, COIMBATORE 641 003

V. Ramsundar, 7 Karla Kara Vilai, East of Clock Tower, NAGERCOIL 629001

#### **INDONESIA**

Balai Penelitian Hortikultura, Jln. Tangkuban Perahu 514, LEMBANG - BANDUNG 40391

#### **ISRAEL**

Agricultural Research Org., Gilat Regional Exp. Station, MOBILE POST NEGEV

Dept. of Medicinal, Spice ed Aromatic Plants, The Volcani Center, P.b.Box 6, BET DAGAN 50250

Dept. of Plant Pathology, The Volcani Center, P.O.Box 6, BET DAGAN 50250

Dept. Plant Genetics and Breeding, The Volcani Center, P.O.B. 6, BET DAGAN 50250

Div. Virol., The Volcani Center, P.O.Box 6, BET DAGAN

Hazera Seed Company, Mivhor Farm, POST SDE GAT 79570

SHIFRISS Chen, The Volcani Center, P.O.Box 6, BET DAGAN

#### **ITALY**

BASOCCU Luigi, Istituto Scienza delle Coltivazioni, Via Giuria 15, 10126 TORINO - TO Biblioteca, Istltuto Agronomia Generale, Via Filippo Re 6-8, 40126 BOLOGNA - BO

Cattedra di Miglioramento Genetico, FacoltA di Agraria, 80055 PORTICI - NA

Consorzio SEMENCOOP, Via Calcinaro 1430, 47020 MARTORANO DI CESENA - FO

DIAMATO Francesco, Via del Borghetto 80, 56100 PISA - PI

DE DONATO Mariano, Istituto Scienza delle Coltivazioni, Via Giuria 15, 10126 TORINO - TO

Dipartimento di Biologia, Sezione Genetica e Microbiologiao Via Celoria 26, 20133 MILANO - MI

Dipartimento di Genetica, e di Microbiologia, UniversitA, Via S. Epifanio 14, 27100 PAVIA - PV

Ditta SEMENTI NUNHEM, Via Ghiarone 2, 40019 SANTIAGATA BOLOGNESE - BO

ENEA - Biblioteca, c/o CRE Casaccia, 00060 S. MARIA DI GALERIA - RM

ENEA Casaccia, Dipartimen-Ito FARE, C.O. 2400-Via Anguillarese 301, 00100 ROMA. - RM

Facolth di Agraria, Via Michelangelo 32, 10126 TORINO - TO

Istituto del Germoplasma, Via Amendola 165/A, 70126 BARI - BA

Istituto di Agronomia Generalej e Coltivazioni Erbacee, Facolt& di Agraria,

Via Filippo Re 6-8, 40126 BOLOGNA - BO

Istituto di Agronomia, P.le delle Cascine, 50144 FIRENZE - FI

Istituto di Agronomia, Via Amendola 165/A, 70126 BARI - BA

Istituto di Agronomia, Via Celoria 2, 20133 MILANO - MI

Istituto di Agronomia, Via E. De Nicola, 07100 SASSARI - SS

Istituto di Agronomia, Via Gradenigo 6, 35100 PADOVA - PD

Istituto di Allevamento Vegetale, B,go XX Giugno, 06100 PERUGIA - PG

Istituto di Botanica Agraria e Genetica# Facolt& di Agraria# Universita Cattolica, 29100 PIACENZA - PC

Istituto di Coltivazioni Arboree, Via Donizetti 6, 50144 FIRENZE - FI

Istituto di Genetica, Via Selmi 2, 40126 BOLOGNA - BO

Istituto di Miglioramento Genetico, e Produzione delle Sementi, Via P.Giuria 15, 10126 TORINO – TO

Istituto di Miglioramento Genetico, Facolth di Agraria, 80055 PORTICI - NA

Istituto di Miglioramento Genetico, Facolt& di Agraria, Universit& Tuscia, 01100 VITERBO - VT

Istituto di Nematologia Agr. Appl., Via Amendola 175/A, 70126 BARI BA

Istituto di Orticoltura e Floricoltura, V.le Scienze, 90122 PALERMO PA

Istituto di Orticoltura e Floricolturat Via delle Piagge 23, 56100 PISA PI

Istituto di Orticoltura e Floricoltura, Via Valdisavoia 5, 95123 CATANIA CT

Istituto di Patologia Vegetale, Via Filippo Re 8, 40126 BOLOGNA - BO

Istituto di Patologia Vegetale, Via P. Giuria 15i 10126 TORINO - TO

Istituto di Patologia Vegetale, Facolt& di Agraria, 80055 PORTICI - NAPOLI

Istituto di Patologia Vegetale, Facolt& di Agraria, B.go XX Giugno' 06100 PERUGIA - PG

Istituto Ricerche, Orto-Floro-Frutticoltura, 22070 MINOPRIO - CO

Istituto Sperimentale per l'Orticoltura, Via Conforti 11, 84100 SALERNO - SA

Istituto Sperimentale per l'Orticoltura, Seziono Operativa, 63030 MONSAMPOLO DEL TRONTO - AP

Istituto Sperimentale per l'Orticoltura, Sezione Operativa, Via Paullese 60, 20075 MONTANASO LOMBARDO - MI

Istituto Sperimentale Valorizzazione, Tecnologica Prodotti Agricoli, Via G.

Venezian 26, 20133 MILANO - MI

Laboratorio Fitovirologia Applicata, C.N.R., Via Vigliani 104, 10135 TORINO - TO

Laboratorio Valorizzazione, Colture Industriali, ENEA-CASACCIA, 00060 S.

MARIA DI GALERIA - ROMA

OLTER Sementi, C.so Venezia 93, 14100 ASTI - AT

PETO ITALIANA s.r.l., Centro di Ricerca, Via Canneto di Rodi, 04010 BORGO SABOTINO, - LT Plant Production and Protection, Division C 706, *FAO/IBPGR*, *Via* delle Terme di Caracalla, 00100 ROMA - RM

S.A.I.S. S.p.A., Centro Ricerche, e Miglioramento Genetico, Via Ravennate 214, 47023 CESENA - FO

#### **IVORY COST**

Faculty of Science, 04 B.P. 322, ABIDJAN 04

#### **JAPAN**

Inst. of Agriculture and Forestry, University of Tsukuba, Tsukuba, IBARAKI - KEN Facolty of Agriculture, Kagawa University, Miki-machi - Kida-gun' KAGAWA - KEN Agriculture Forestry and, Fisheries Research Council, Kosumigoseki - Chiyoda' TOKYO DAI-ICHI SEED Co. Ltd., P.O.Box 16 Tamagawa, TOKIO Dept. of Breeding, Vegetable & Ornamental Crops, Research Station, M.A.F.F.,

KUSAVA - AGE - MIE 514-23

Dept. of Greenhouse Cultivation, V.O.C.R., TAKETOYO CHISTA - AICHI

Faculty of Agriculture, Nagoya University, Chikusa, NAGOYA 464

Faculty of Gen. Ed., Tokyo University, of Agriculture and Technology, FUCHU TOKYO 183

Kihara Inst. for Biological Res., Yokohama City Univ., Kanagawa-ken 232, YOKOHAMA-SHI

Laboratory of Horticulture, Kyoto University, Shimogano Sakyo-ku, KYOTO 606

Morioka Branch, V.O.C.R.S., Shimokuriyagawa, MORIOKA 020-01

National Inst., of Agrobiological Resources, Tsukuba Science City# YATABE IBARAKI

National Research Inst. of Veget., Ornamental Plants and Tea Lab., of

Breeding Solanaceous Vegetables, ANO AGE-GUN MIE 514-23

SAKATA SEED Corp., Plant Biotechnology Center, 358 Uchikoshi, SODEGAURA

Seed Storage Laboratory, Div. of Genetics, Dept. of Physiology and Genetics, National Inst. of Agric. Sciences, TSUKUBA IBARAKI 305

Shizuoka Agricultural, Experimental Station\* 678-1 Tomioka -Toyota Iwatat SHIZUOKA

T. SAKATA Company, C.P.O.Box Yokohama n. 11# YOKOHAMA 220-91

The Nippon Shinyaku Institute, for Botanical Research, Oyake Sakenotsuji-cho 39, Yamashina-ku, KYOTO 607

YUKURA Yasuo, 46-7 3-Chome, Miyasaka Setagaya-Ku, TOKYO

#### **KOREA**

Breeding Institute, Choong Ang Seed Co., 14 Bangkyo Dongtan, HWASUNG KYOUNGGI Dept. of Horticulture, College of Agriculture, Kyungpook National University, TAEGU 635 Dept. of Vegetable Breeding, Horticultural Experiment Station, Office of Rural Development, Imokdong 475, SUWEON 170 Horticultural Experiment Station, 20 Gandong-dong Buk-gu, PUSAN 57111

#### **LEBANON**

Plant Breeding Dept., Agricultural Research Inst., P.O.Box 923, TRIPOLI

#### **LIBERIA**

Central Agricultural Res. Inst., P.O.Box 32, GBARNGA-BONG COUNTY

#### **LIBYA**

National Bureau for Agricultural, Consultations and Studies, P.O.Box 27610 TRIPOLI

#### **MALAYSIA**

Dept. of Agronomy and Horticulture, University of Agriculture Malaysia, SERDANG - SELANGOR

Dept. of Genetics & Cellular Biology# University of Malaya# KUALA LUMPUR 22 11

MARDI Tanah Rata 39007, Cameron Highlands - PAHANG

MARDI, P.O.Box 12301 - G.P.O. 50774f KUALA LUMPUR

MARDI, Research Station JALAN KEBUN, P.O.Box 186 - 41720 Klang, SELANGOR

## **MARTINIQUE**

I.R.A.T.-C.I.R.A.D., B.P. 427, FORT DE FRANCE

#### **MEXICO**

Centro de BotAnica, Colegio de Postgraduados, 56230 CHAPINGO-Estado de Mexico Centro de Ihvestigaciones, Agricolas de el Bajioi INIA-SARH# Apartado Postal 112, CELAYA-GTO 38000

Empacadora GAB, Guanajuato 117# CELAYA-GTOi 38040

Instituto Nacionali de Investigaciones Agricolas, Apartado Postal C-1, Suc. Aeropuerto, TAMPICO

Library C.I,F.A.P.t Campo Experimental del Sur de Tamaulipas~ Apartado Postal

C-1, Km 55 Carretera Tampico Mante, TAMPICO

#### **NEW ZELAND**

J. WATTIE CANNERIES Ltd, King Street-P.O.Box 439, HASTINGS The Librarian (serials), Massey Universityt PALMERSTON NORTH

#### **NICARAGUA**

Istituto Superior Ciencias Agropecuarias, REGEN, Km 12.5 Carretera Norte, MANAGUA

#### **NIGERIA**

Dept. of Botany, Nigeria University, NSUKKA

Dept. of Crop Sciencei University of Nigeria, NSUKKA

Dept. of Plant Science, Inst. for Agricultural Research# Ahmadu Bello University, P.M.B. 1044, ZARIA

National Horticultural Research Inst., Idi-Ishin PMB 5432t IBADAN

## **NORTH YEMEN**

Hits Yemen (Cal Poly), P.O.Box 379, SANAIA Y, A; R.

#### NORWAY

Dept. of Vegetable Crops, the Agricultural University of Norway, Box 220 1432 AAS-NLH

#### **PAKISTAN**

Vegetable Research Institute, FAISALABAD

#### PERU'

Dept. de Fitopatologla, Universidad Nacional Agraria, Apartado 456, LA MOLINA-LIMA

Dept. de Horticultura, Universidad Nacional Agraria, Apartado 456, LA MOLINA-LIMA HOLLE Miguel, Choquehuanca 851, SAN ISIDRO-LIMA 27

#### **PHILIPPINES**

Dept. of Agriculture, College of Agriculture, Un. of the Philippines at Los Banos, College – LAGUNA 3720 Inst. of Plant Breeding, University of the Philippines, at Los Banos, LAGUNA 3720

#### **POLAND**

Academy of Agriculture, Inst. of Genetics and Plant Breeding, WOJBka Polsiego 71, 60-625 POZNAN

ANDRZEJEWSKI R.P., Ul. Mottego 11/8, 60-723 POZNAN

Inst. of Plant Genetics, Polish Academy of Sciences, Ul. Strzeszynska 34, 60-479 POZNAN

#### CHINA P.R.

Northwestern Agric. University, WUGONG - Shaanxi

#### **PORTUGAL**

I.N.I.A., Estagao Agronomica Nacional, Quinta do Marques, OEIRAS

#### **PUERTO RICO**

Univ. de Puerto Rico Rec. de Mayaguez, Colegio de Ciencias Agricolas, ESTACION EXP. AGR. Subest. de Isabela, Apartado 506, ISABELA

#### **RORMIA**

Research Inst. for Vegetable, and Flower Growth, VIDRA Jud. GIURGIU

#### **SOUTH AFRICA**

Division of Plant and Seed Control, Pvt. Bag X 179, PRETORIA 0001

#### **SPAIN**

ASGROW SEED Company, Apartado 175, 04720 EL EJIDON - ALMERIA C.R.I.A., La Alberca, MURCIA

Clause Iberica S.A., Apartado 162, PATERNA (Valencia)

Department Protection Vegetal, I.N.I.A.-CRIDA 03, Apartado 202, ZARAGOZA 16

Escuela de Capacitación Agraria, Apartado 71, DON BENITO (Badajoz)

I.N.I.A., Estacion Experimental La Mayora, ALGARROBO-COSTA MALAGA

ORTEGA GIL R., D.G.A.-S.I.A., Apartado 727, 50080 ZARAGOZA

SANCHEZ FLORES Manuel, Apartado Correos 832, ALMERIA

Semillas Fit6, Avda Marques de Argentera 19, 08003 BARCELONA

Semillas Fit6, Crtra N-2, BELLPUIG (L8rida)

SEMILLAS RAMIRO ARNEDO, C/Avda del Pilar 3-8 B, CALAHORRA-LOGRONO

Servicio de Investigación Agraria, Apartado 727, 50080 ZARAGOZA

Sluis & Groot Semillas, Apdo de Carreos 57, EL EJIDO-ALMERIA

Universidad Politecnica de Valencia, Departamento de Genetics, Camino de Vera 14, VALENCIA 22

#### **SRI LANKA**

Agricultural Research Station, MAHA ILLUPPALLAMA

Food Technology Section, Ceylon Inst. of Scientific, and Industrial Research, P.O.Box 787, COLOMBO

#### **SUDAN**

Agricultural Research Corporation, Box 126, WAD MEDANI

#### **SUISSE**

Nestec S.A., Av. Nest16 55, CH-1800 VEVEY

#### **TAIWAN - ROC**

Asian Vegetable Research, and Development Center, P.O.Box 42, SHANHUA - TAINAN 74199 DAIS. 350 Lin-Sed Road See. 1. TAINAN

Dept. of Horticulture, Nat. Chung Hsing Univ., 250 Kuokuang Road, TAICHUNG, 40227

Dept. of Horticulture, Nat. Taiwan University, TAIPEI

Fengshan Tropical Hort, Exp. Stat., Fengshan - KAOHSIUNG

Library, The Asian Vegetable Research, and Development Center\* P.O.Box 42, SHANHUA TAINAN 74199

National Chiayi Inst. of Agriculture, CHIAYI

Taiwan Seed Improvement, and Propagation Station, Shinshieho TAICHUNG

Library, Taiwan Agric. Research Inst., 189 Chung-cheng Road, WAN-FENG WU-FENG TAICHUNG

#### **THAILAND**

APTA, Phaya Thai Court, Soi Golit - Phaya Thai Road, BANGKOK 10400

AVRDC, Thailand Outreach Program, Kasetsart University, P,O.Box 91010, BANGKOK 10903

(Kasetsart)

CHIA TAI Company Limited, 299-301 Songaawad Road, BANGKOK 10100

Div. of Horticulture# Dept. of Agriculture, Bagkhen - BANGKOK

Faculty of Agriculture, Chiang Mai University, CHIAN MAI

#### THE NETUERLANDS

Bruinsma Hybrid Seed Co., P.O.Box 24j NAALDWIJK AA 2670

Chronica Horticulturae, CH-ISHS. De Dreijen 6, 6703 BC WAGENINGEN

De Ruiter Zonen b.v., Naaldwijkseweg 400, 2691 RA IS GRAVENZANDE

Enza Zaden, P.O.Box 7, 1600 AA ENKHUIZEN

EUCARPIA, P.O.Box 128, 6700 AC WAGENINGEN

Glasshouse Crops Research, and Experiment Stationj P.O.Box 8, 2670 AA NAALDWIJK

Institute of Horticultural, Plant Breeding# Mansholtlaan 15-P.0,Box 16, 6700 AA WAGENINGEN

Leen de Mos BV, P.O.Box 54, 2690 AB IS GRAVENZANDE

Nickerson Zwaan b.v., Gebroken Neeldijk 74-P.O.Box 19, 2990 AA BANRENDRECHT

Nunhems Zaden BV, P.O.Box 4005, 6080 AA HAELEN

Rijk Zwaan B.V., P.O.Box 40, 2678 ZG DE LIER

Royal Sluis, P.O.Box 22, 1600 AA ENKHUIZEN

Scientia Horticulturae, P.O.Box 330, AMSTERDAM

Sluis en Groot B.V., P.O.Box 13, 1600 AA ENKHUIZEN

Sluis en Groot Research, Blaker 7j 2678 LW DE LIER

Van der BEEK J.G., c/o Min. of Foreign Affairsi P,O.Box 20061, 2500 EB DEN HAAG

#### **TUNISIE**

Ecole Superieure d'Horticulture, CHOTT-MARIEM-SOUSSE

Inst. National Agronomique de Tunisie, Avenue de 111ndependance, 2049 ARIANA

Inst. National Agronomique de Tunisie, Lab. Cultures Maraich6res et Florales, 43 Avenue Charles Nicolle, 1002-TUNIS BELVEDERE

Station d'Appui de la Medjerda, 2010 MANOUBA

#### **TURKEY**

U.S.A.

Aegean Regional Agricultural, Research Inst., P.O.Box 9, MENEMEN-IZMIR

Ankara University, Faculty of Agriculture, Department of Horticulture, ANKARA-Diskapi AtatUrk Horticultural Research, Yalova Inst., ISTAMBUL

Department of Horticulture, Fac. Agriculture-Univ. Of Cukurova, C.U. Ziraat

Fakltesi, Bahge Bitkileri BdlUmU, ADANA Ege Universitesi, Ziraat FakUltesi, Bitki Koruma BblUmU, BORNOVA 35100-IZMIR

ASGROW SEED Company, P.O.Box 667, ARVIN-California 93203

Uludag Univ., Faculty of Agric., Dept. of Horticulture, BURSA

ASGROW SEED COMPANY, Pacific Coast Breeding Station, P.O.Box L, SAN JUAN BAUTISTA - California 95045

Chili-Queen, 6336 Oracle Rd. Suite 326.319, TUCSON - ARIZONA 85704

College of Agricultural Sciences, University of Delaware, Department of Plant Sciences, NEWARK - Delaware 19717-1303

College of Agriculture, and Home Economics, Box 3530, LAS CRUCES - New Mexico 88003

College of Agriculture, University of Guam, UOG Station-Mangilao, GUAM 96923

Cornell University, Albert R. Mann Library, ITHACA - New York 14853-4301

DE MARS Lawrence, 5017 York Ave. So., MINNEAPOLIS-Minn 55410

Dept. of Agr. Engineering, Michigan State University, EAST LANSING -Michigan 1 48824-1323

Dept. of Agronomy and Horticulture, New Mexico State University, LAS CRUCES-New Mexico 88003-0003

Dept. of Biology, Indiana University, BLOOMINGTON - IN 47405

Dept. of Botany, Miami University, OXFORD - Ohio 45056

Dept. of Horticultural Sciences, New York Agricultural Expt. Stat., GENEVA-New York 14456

Dept. of Horticulture and, Plant Genetic Engineering Laboratory, New Mexico State University, LAS CRUCES - NM 88003-0003

Dept. of Horticulture, Louisiana Agricultural Exp. Stat., 137

Agronomy-Horticulture Building, BATON ROUGE - LA 70803-2120

Dept. of Horticulture, Michigan State University, EAST LANSING - Michigan 48824

Dept. of Plant Pathology, University of Florida, GAINESVILLE - Florida 32611

Dept. of Vegetable Crops, Cornell University, Plant Science Building, ITHACA - N.Y. 14853-0327

Dept. of Vegetable Crops, University of California, DAVIS - California 95616

Dept. Plant Breeding & Biometry, Cornell University, 252 Emerson Hall, ITHACA - N.Y. 14853-1902

Dept. Plant Pathology, and Crop Physiology, Louisiana Agricultural

Exp. Station, Louisiana State University, BATON ROUGE - Louisiana 70803

Desert Botanical Garden, Richter Library, 1201 North Galvin Parkway, PHOENIX - ARIZONA 85008

DNA Plant Technology Corporation, 2611 Branch Pike, CINNAMINSON-New Jersey 08077

Extension-Research Center, P.O.Box 189, ATTAPULGUS-Georgia 31715

Genetics Department, North Carolina State University, Box 7614, RALEIGH-NC 27695

Harris Moran Seed Company, P.O.Box 2508 - Mace Blvd., EL MACERO - CA 95618

Hortinnova Research Inc., 910 Duncan Ave., SAN JUAN BAUTISTA -California 95045

IFAS, University of Florida, ARES BELLE GLADE - Florida 33430

IFAS, University of Florida, Agric. Research and Education Center, P.O.Box 248, FORT PIERCE - Florida 33454

IFAS, University of Florida, Agronomy Department, Building 1640 GAINESVILLE -Florida 32611 Institute of Food and Agricultural Sciences, University of Floridaj 345 South Congress Avenue, DELRAY BEACH-Florida 33444

Library CORNELL University, New York State Agricultural# Experiment-Station. GENEVA-New York 14456

National Seed Storage Laboratory, U.S. Dept. Agriculture, Colorado State University, FORT COLLINS-Colorado 80523

NORTHRUP KING Co., 10290 Greenway Road, NAPLES - Florida 33962

Pepper Research Inc., 980 S.E6 4th Street, BELLE GLADE-FL 33430

Petoseed Florida Research, P.O.Box 249, FELDA - Florida 33930

Petoseed Woodland, Rt. 4 - P.O.Box 1255, WOODLAND - California 95695

Phyto Dynamics Inc, 624 S. 775 E. - P.O.Box 5418, LAFAYETTE - IN 47903

Suburban Experiment Stationo University of Massachussets, 240 Beaver Street, WALTHAM-Ma 02254

Texas Agr. Exp. Station, The Texas University, 2415 East Hwy. 83, WESLACO -Texas 78596-8399 The New York Botanical Garden, BRONX-N.Y, 10458

Universal Foods-Chili Products Div., P.Oi Drawer H, GREENFIELD-CA 93927

USDA, Rt. 1 Canta Line Rd., DOZIER - AL 36028

USDA, National Agricultural Library# Current Serial Records Rm 002, BELTSVILLE - Maryland 20705

USDA-ARS Southern Regional, Plant Introduction Station, EXPERIMENT-Georgia 30212

USDA-ARS, Germplasm Resources Unitj New York State Agric. Exp.Stat., Cornell University, GENEVA - New York 14456-0462

#### U.S.S.R.

Bolshoy Haritoniewsky, Perenlok Dom 21, MOSKVA B-78

Inst. of Ecological Genetics, of the Academy of Sciences, Lesnaya 20, KISHINEV-277018 Moldavian Inst. for Research, in Irrigated Agriculture &j Vegetable Growing, Mira str. 50, 278000 TIRASPOL-MOLDAVIA

N.I. Vavilon All-Unionj Inst. of Plant Industry# Herzen Street 44, 190 000 LENINGRAD Opytnaya stantslya, V.I.R., MAIKOP

Research Inst. on Vegetable Crop, Breeding and Seed Production, Moscow region, 143080 ODINTSOV district

## **WEST GERMANY**

AGRI-Saaten GmbH, P.O.Box 28 03 65, 2000 HAMBURG 28

Bundesforschungsanstalt, fUr Gartenbauliche PflanzenzUchtung, Bornkampsweg, 2070 AHRENSBURG (Holst.)

Inst. fUr Obst und GemUsebau (370)# Universitdt Hohenheim, Peregrasweg, 17100 STUTTGART 70

Plant Physiology Inst., Technical University of Munich, 8050 FREISING-WEIHENSTEPHAN

#### **YUGOSLAVIA**

Inst. za Povrtarstvo Palanka, Karadjordjeva 71, 11420 SMEDEREVSKA PALANKA

The Editorial Staff of "Capsicum Newsletter" wishes to thank the CON.VA.SE. (consorzio per la conservaione in Purezza delle Varieta di Sementi), Bologna, Italy, for his financial support to this issue.