
# and the states and the second second



University of Turin DI.VA.P.R.A. Plant Breeding And Seed Production

# CAPSICUM & EGGPLANT NEWSLETTER

<u>NUMBER12</u>

1993

DI.VA.P.R.A.

Plant Breeding and Seed Production

Via P. Giuria, 15 - 10126 Turin - Italy

#### EDITORS

P. Belletti, L. Quagliotti

DIM.P.R.A. - Plant Breeding and Seed Production

University of Turin

Via P. Giuria, 15 - 10126 Turin - Italy

Fax: ++/11/650.27.54

#### SCIENTIFIC COMITTEE

- A. Andrasfalvy, Hungary - R. Gil Ortega, Spain

- A. Palloix, France - L. Quagliotti, Italy

- C. Shifriss, Israel

#### **SUBSCRIPTION**

Annual subscription rate: U.S.\$ 20 or Dfl. 35 (normal) and U.S.\$ 100 or Dfl. 175 (supporter) including carriage charges. Subscription to be sent to EUCARPIA Secretariat (P.O.Box 315, 6700 AH WAGENINGEN, The Netherlands). Payment can be done:

1. by creditcard of Visa, Eurocard, American Express or Diners Club for the netto amount in <u>Dutch currency;</u>

2. by Eurocheque for <u>the netto amount in Dutch currency;</u>

3. by banktransfer or postal giro in Dutch <u>currency</u>. In this case an <u>extra amount of Dfl. 20 is</u> requested to cover the bank costs;

4. by cheque in U.S.\$. In this case an <u>extra amount of U.S.\$</u> 10 is requested to cover the bank costs.

EUCARPIA bank relation is: ABN-AMRO bank, 6707 AA Wageningen, The Netherlands (postal giro no. 824184), Eucarpia account no. 53.91.28.090. <u>Please, always specify</u> your name and the cause of the payment.

#### J U N E 1993

The picture in the cover is derived from the "Herbario nuovo di Castore Durante", Venetia, MDCXXXVI

#### Printed in Italy

## **CONTENTS**

| Contents                  |     |
|---------------------------|-----|
| Foreword                  | 5   |
| List of the authors       | 7   |
| List of the contributions | 9   |
| Contributions             | 13  |
| Literature review         | 97  |
| Order form                | 103 |
| Voucher                   | 105 |
| Analytical index          | 107 |
| Mailing list              | 109 |

#### FOREWORD

As you have probably noticed, according to the decision taken during the EUCARPIA Meeting of Rome (September 1992), our Newsletter has changed both the title and its look. In fact, we believed that the old cover seemed a little old-fashioned (after ten years of honourable service ... ) and decided to add eggplant to the title of the journal, since for a long time we have been including also articles on this Solanaceous plant.

Another important change is the enlargement of the space available for each contribution: since many Authors complained that two pages were too little, now you have at your disposal four pages per article (tables, graphs and literature included).

This issue includes three invited papers. Two of them deal with the preservation of pepper and eggplant germplasm and the breeding for quality in <u>Capsicum</u>. They have been written respectively by Liwayway M. Engle and Paul W. Bosland: we thank them very much for their kind co-operation. The third invited paper inaugurates a new survey: the situation of pepper and eggplant breeding in different countries. The first report has been writ-Len by our Referee Ramiro Gil Ortega and concerns Spain. We will appreciate any ideas on countries to be considered in the next issues and people to contact for writing the articles.

Please, remember that a subscription fee to the Newsletter will be very appreciated. The fees have not been changed and are still U.S.\$ 20 for normal subscribers and U.S.\$ 100 for supporters. Remember also that now it is possible to book your own copy of the journal: just fill in the order form you will find on page 103 and send it to us. In the meantime your subscription fee should be paid directly to EUCARPIA Secretariat (please note that the address has been again modified: the new one is P.O.Box 315, 6700 AH Wageningen, The Netherlands). We call the attention of our subscribers to the possibility to pay the fee by

American Express, Diners Club, Eurocard and Visa. In this case the fee must be paid in Dutch currency (Dfl. 35 for normal and Dfl. 175 for supporter subscription). People who decide to pay with their credit card have to send their card number, the expiring date, the issuing bank and their signature to the EUCARPIA Secretariat (you can use the voucher on page 105). We prefer this way of paying because of the high bank charges for each payment coming from abroad. Please, definitely do not send cheques to us in Turin, as we are not allowed by Italian law to run any financial activities.

As usual, we have not modified any of the accepted and published papers: therefore, the Authors themselves are responsible for both the scientific content and the form of their own reports.

Again, we have to complain about the lack of attention paid by many Authors to the instructions on the enclosed sample sheet. Please, cooperate with us and follow these instructions very carefully. Otherwise we will not accept the contributions and they will be sent back to the Authors.

A"literature review' is again present in this issue. We hope it will be useful and we would like to remind you to send us a copy of your articles, especially those published in journal of limited circulation.

Lastly, we are happy to announce that, starting from the present issue, co-operation between our Newsletter and the Food and Agriculture Organization (FAO) has started. We hope that in this way the journal's circulation will become more wide-spread.

We remind you that the deadline for the submission of articles to be included in the next issue of the Newsletter (No. 13, 1994) is February 28, 1994.

Piero Belletti and Luciana Quagliotti

Turin, 31st May 1993

## LIST OF THE AUTHORS

| Alcantara T. P.       83         Atibalentja N       69         Baralieva D.       57         Bechir A.M.       81         Boiteux L.S.       75, 76, 79         BoslandP.W.       25, 39, 83, 85         Camino V.       73         Cohlukova M.       57         Colaukova M.       57         Deavia M.       90         Daskalov S.       57         Deonton L.       42         Depestre T.       73         DeshpandeA.A.       94         Duis A.N.       75         Engle L.M.       13         Gebre Selassie K.       73         Gil Ortega R       32, 67         Gonzalez-SalanM.M.       85         Lovel I G.       39         Lovel I G.       39                                   |                    |               |
|--|--------------------|---------------|
| Atibalentja N       69         Baralieva D       57         Bechir A.M.       81         Boiteux L.S.       .75, 76, 79         BoslandP.W.       .25, 39, 83, 85         Camino V.       .73         Cole P.S.       .73         Cole P.S.       .75         Cole P.S.       .76         D'Alessadndro A.       .75         Ded Vilacssadndro A.       .90         Daskalov S.       .75         DervitaA.C.       .75         Depostre T       .73         Depestre T       .73         DeshpandeA.A.       .94         Dusi A.N.       .75         Engle L.M.       .73         Gil Ortega R       .32, 67         Gonzalez-SalamM.M       .85         Henz G.P.       .79         Janamico V.       .90         Joshi S.       .50         Lima M.F.       .79         Lovell G.       .39         Luis Arteaga M.       .67         Matinde M.J.       .42         Matinde M.J.       .42         Matinde M.J.       .42         Matinde M.J.       .63         Palloix A       .77 <td></td> <td>53</td> |                    | 53            |
| Baralieva D.       57         Bechir A.M.       81         Boiteux L.S.       .75, 76, 79         BoslandP.W.       .25, 39, 83, 85         Camino V.       .73         Chalukova M.       .73         Chalukova M.       .73         Cole P.S.       .39         Cupertino F.P.       .76         D'Alessadndro A.       .90         Daskalov S.       .57         Deonton L.       .42         Depestre T.       .73         DeshpandeA.A.       .94         Dusi A.N.       .75         Eigle L.M.       .13         Gebre Selassie K.       .73         Gil Ortega R       .32, 67         Gonzalez-SalanM.M.       .85         Henz G.P.       .79         Lima M.F.       .79         Lovell G.       .39         Lukarska E.       .57         Matkinde M.J.       .42         Matkinde M.J.       .42         Matkinde M.J.       .42         Parera K.D.A.       .43         Parera K.D.A.       .44         Perrone D.       .44         Perrone D.       .44         Polilowsky M.                  |                    |               |
| Bechir A.M.       81         Boitaux LS.       .75, 76, 79         BoslandP.W.       .25, 39, 83, 85         Camino V.       .73         Chalukova M.       .75         Cole P.S.       .39         Cupertino F.P.       .76         D'Alessadndro A.       .90         Daskalov S.       .57         DeAvilaA.C.       .75         Depostre T.       .73         Depstre T.       .73         DeshpandeA.A.       .94         Dusi A.N.       .75         Engle L.M.       .13         Gebre Selassic K.       .73         Gil Ortega R       .32, 67         Gonzalez-SalanM.M.       .85         Henz G.P.       .79         Joshi S.       .50         Lima M.F.       .79         Lukarska E.       .57         Mathung H.       .67         Matsunaga H.       .77         Nonma S.       .77         Pagata T.       .75         Pako P.       .67         Pako P.       .67         Pako J.       .42         Matsunaga H.       .77         Nonma S.       .77      <                                 |                    |               |
| Boiteux L.S.       .75, 76, 79         BoslandP.W.       .25, 39, 83, 85         Camino V.       .73         Chalukova M.       .77         Cole P.S.       .39         Cupertino F.P.       .76         D'Alessandro A.       .90         Daskalov S.       .57         DeAvilaA.C.       .75         Deonton L.       .42         Depestre T.       .73         DeshpandeA.A.       .94         Dusi A.N.       .75         Engle L.M       .13         Gebre Selassie K.       .73         Gonzalez-SalanM.M.       .85         Henz G.P.       .90         Jashi S.       .50         Luiwa M.F.       .90         Lusi A.R.       .90         Joshi S.       .50         Luiwa M.F.       .79         Lukarska E.       .57         Mathanga H.       .77         Monma S.       .77         Nonno-Womdim R.       .69         Paelol: A.       .69         Paelo: A.       .69         Paelo: A.       .60         Purone D.       .90         Poulos JM.       .44    <                                 |                    |               |
| BoslandP.W.       .25, 39, 83, 85         Camino V.       73         Chalukova M.       57         Cole P.S.       39         Cupertino F.P.       76         D'Alessadndro A.       90         Daskalov S.       57         DeAvilaA.C.       75         Deonton L.       42         Depestre T.       73         DeshpandeA.A.       94         Dusi A.N.       75         Engle L.M.       13         Gebre Selassie K.       73         Gil Ortega R       32, 67         Gozalez-SalanM.M.       85         Henz G.P.       79         Iannamico V.       90         Joshi S.       50         Lima M.F.       79         Lovell G.       39         Luis Arteaga M.       67         Lukarska E.       57         Madhavy Reddy K.       94         Makinde M.J.       42         Makinde M.J.       42         Makinde M.J.       42         Makinde M.J.       67         Pae D.H.       63         Pae D.H.       63         Pael D.H.       63         P   |                    |               |
| Camino V.       73         Chalukova M.       57         Cole P.S.       39         Cupertino F.P.       76         D'Alessadndro A.       90         Daskalov S.       57         DeAvilaA.C.       75         Deonton L.       42         Depestre T.       73         DeshpandeA.A.       94         Dusi A.N.       75         Engle L.M.       13         Gebre Selassie K.       73         Gil Ortega R       32, 67         Gozalez-SalanM.M.       85         Henz G.P.       79         Lannamico V.       90         Joshi S.       50         Lima M.F.       79         Luvis Arteaga M.       67         Lukarska E.       57         Mathunga H.       77         Magata T.       75         Nonma S.       71         Nagata T.       75         Nono-Wordim R.       69         Pael D.H.       63         Pailoix A.       73         Pasko P.       67         Perrone D.       90         Poluos J.M.       44, 47   |                    | · ·           |
| Chalukova M       57         Cole P.S.       39         Cupertino F.P.       76         D'Alessadndro A.       90         Daskalov S.       57         DeAvilaA.C.       75         Decotton L.       42         Depestre T.       73         DeshpandeA.A.       94         Dusi A.N.       75         Engle L.M.       13         Gebre Selassie K.       73         Gonzalez-SalanM.M       85         Henz G.P.       79         Iannamico V.       90         Joshi S.       50         Liwa Arteaga M.       67         Lukarska E.       57         Madhavy Reddy K.       94         Makinde M.J.       42         Matsunaga H.       77         None-Wordmin R.       63         Palloix A.       73         Pasko P.       67         Perrone D.       90         Pollos J.M.       44   |                    | 3, 85         |
| Cole P.S.       39         Cupertino F.P.       76         D'Alessadndro A.       90         Daskalov S.       57         DeAvilaA.C.       75         Deonton L.       42         Depestre T.       73         DeshpandeA.A.       94         Dusi A.N.       75         Engle L.M.       13         Gebre Selassie K.       73         Gil Ortega R.       32, 67         Gonzalez-SalanM.M.       85         Henz G.P.       79         Iannamico V.       90         Joshi S.       50         Lima M.F.       79         Lovell G.       39         Lukarska E.       57         Matsunaga H.       77         Mongata T.       73         Pae D.H       63         Pailoix A.       73         Pasko P.       67         Pulovsky M.       88         Poulos J.M.       44   |                    | 73            |
| Cupertino F.P.       76         D'Alessadindro A.       90         Daskalov S.       57         DeAvilaA.C.       75         Deonton L.       42         Depestre T.       73         DeshpandeA.A.       94         Dusi A.N.       75         Engle L.M.       73         Gil Ortega R.       32, 67         Gonzalez-SalanM.M.       85         Henz G.P.       79         Iamamico V.       90         Joshi S.       50         Luima M.F.       79         Lovell G.       39         Lukarska E.       57         Makinde M.J.       42         Matsunaga H.       77         Nono-Womdim R.       69         Pae D.H       63         Palloix A.       73         Pasko P.       67         Perrone D.       90         Pilowsky M.       44   |                    |               |
| D'Àlessadndro A.       90         Daskalov S.       57         DeAvilaA.C.       75         Deonton L.       42         Depestre T.       73         DeshpandeA.A.       94         Dusi A.N.       75         Engle L.M.       13         Gebre Selassie K.       73         Gil Ortega R       32, 67         Gonzalez-SalanM.M.       85         Henz G.P.       79         Iannamico V.       90         Joshi S.       50         Lima M.F.       79         Lovell G.       39         Lukarska E.       57         Madhavy Reddy K.       94         Makinde M.J.       42         Matsunaga H.       77         Nono-Womdim R.       69         Pae D.H.       63         Palloix A       73         Pasko P       67         Perrone D.       90         Polos J.M.       44, 47  |                    | 39            |
| Daskalov S.       57         DeAvilaA.C.       75         Deonton L.       42         Depestre T.       73         DeshpandeA.A.       94         Dusi A.N.       75         Engle L.M.       13         Gebre Selassie K.       73         Gil Ortega R       32, 67         Gonzalez-SalanM.M.       85         Henz G.P.       79         Iannamico V.       90         Joshi S.       50         Lima M.F.       79         Lovell G.       39         Lukarska E.       57         Madhavy Reddy K.       94         Maxinde M.J.       42         Matsunaga H.       77         Nono-Womdim R.       69         Pae D.H       63         Palloix A.       73         Perera K.D.A.       44, 47         Perrone D.       90         Pilowsky M.       44, 47   | 1                  |               |
| DeAvilaA.C.       75         Deonton L.       42         Depestre T.       73         DeshpandeA.A.       94         Dusi A.N.       75         Engle L.M.       13         Gebre Selassie K.       73         Gil Ortega R       32, 67         Gonzalez-SalanM.M.       85         Henz G.P.       79         Iannamico V.       90         Joshi S.       50         Lima M.F.       79         Lovell G.       39         Luis Arteaga M.       67         Lukarska E.       57         Madhavy Reddy K.       94         Matsunaga H.       77         Nogata T.       75         Nono-Womdim R.       69         Pae D.H.       63         Palloix A.       73         Pasko P.       67         Perrena K.D.A.       44, 47         Perrone D.       90         Pilowsky M.       88         Poulos J.M.       44, 47   |                    |               |
| Deonton L.       42         Depestre T.       73         DeshpandeA.A.       94         Dusi A.N.       75         Engle L.M.       13         Gebre Selassie K.       73         Gil Ortega R       32, 67         Gonzalez-SalanM.M.       85         Henz G.P.       79         Iannamico V.       90         Joshi S.       50         Lima M.F.       79         Lovell G.       39         Lukarska E.       57         Madhavy Reddy K.       94         Matsunaga H.       77         Nono-Womdim R.       69         Pael D.H       63         Pailoix A       73         Pasko P       67         Perrone D.       90         Pilowsky M.       88         Poulos J.M.       44, 47  |                    |               |
| Depestre T.       73         DeshpandeA.A.       94         Dusi A.N.       75         Engle L.M.       13         Gebre Selassie K.       73         Gil Ortega R       32, 67         Gonzalez-SalanM.M.       85         Henz G.P.       79         Iannamico V.       90         Joshi S.       50         Lima M.F.       79         Lovell G.       39         Lukarska E.       57         Madhavy Reddy K.       94         Matsunaga H.       77         Nono-Womdim R.       69         Pasko P.       67         Percena K.D.A.       44, 47         Perrone D.       90         Pilowsky M.       88         Poulos J.M.       44, 47  | DeAvilaA.C         | 75            |
| DeshpandeA.A.       94         Dusi A.N.       75         Engle L.M.       13         Gebre Selassie K.       73         Gil Ortega R       32, 67         Gonzalez-SalanM.M.       85         Henz G.P.       79         Iannamico V.       90         Joshi S.       50         Lima M.F.       79         Lovell G.       39         Luis Arteaga M.       67         Lukarska E.       57         Madhavy Reddy K.       94         Makinde M.J.       42         Matsunaga H.       77         Nono-Womdim R.       69         Pae D.H.       63         Palloix A.       73         Pasko P.       67         Perrone D.       90         Pilowsky M.       88         Poulos J.M.       44, 47  | Deonton L.         | 42            |
| Dusi A.N.       75         Engle L.M.       13         Gebre Selassie K.       73         Gil Ortega R       32, 67         Gonzalez-SalanM.M.       85         Henz G.P.       79         Iannamico V.       90         Joshi S.       50         Lima M.F.       79         Lovell G.       39         Luis Arteaga M.       67         Lukarska E.       57         Madhavy Reddy K.       94         Makinde M.J.       42         Matsunaga H.       77         Nonma S.       77         Nagata T.       75         None-Womdim R.       69         Pael D.H.       63         Palloix A       73         Pasko P.       67         Perrone D.       90         Pilowsky M.       88         Poulos J.M.       44, 47  | Depestre T         | 73            |
| Engle L.M.       13         Gebre Selassie K.       73         Gil Ortega R       32, 67         Gonzalez-SalanM.M.       85         Henz G.P.       79         Iannamico V.       90         Joshi S.       50         Lima M.F.       79         Lovell G.       39         Luis Arteaga M.       67         Lukarska E.       57         Madhavy Reddy K       94         Makinde M.J.       42         Matsunaga H.       77         Nono-Womdim R.       75         Palloix A.       73         Pasko P.       67         Perera K.D.A.       44, 47         Perrone D.       90         Pilowsky M.       88         Poulos J.M.       44, 47  | DeshpandeA.A       | 94            |
| Gebre Selassie K.       73         Gil Ortega R       32, 67         Gonzalez-SalanM.M.       85         Henz G.P.       79         Iannamico V.       90         Joshi S.       50         Lima M.F.       79         Lovell G.       39         Luis Arteaga M.       67         Lukarska E.       57         Makinde M.J.       42         Matsunaga H.       77         Nono-Womdim R.       69         Pae D.H       63         Palloix A.       73         Pasko P.       67         Perera K.D.A.       44, 47         Perrone D.       90         Pilowsky M.       88         Poulos J.M.       44, 47  | Dusi A.N.          | 75            |
| Gil Ortega R       32, 67         Gonzalez-SalanM.M.       85         Henz G.P.       79         Iannamico V.       90         Joshi S.       50         Lima M.F.       79         Lovell G.       39         Luis Arteaga M.       67         Lukarska E.       57         Madhavy Reddy K.       94         Makinde M.J.       42         Matsunaga H.       77         Nono-Womdim R.       69         Pae D.H       63         Palloix A       73         Pasko P       67         Perera K.D.A.       .44, 47         Perrone D.       90         Pilowsky M.       88         Poulos J.M.       .44, 47   | Engle L.M.         | 13            |
| Gonzalez-SalanM.M.       85         Henz G.P.       79         Iannamico V.       90         Joshi S.       50         Lima M.F.       79         Lovell G.       39         Luis Arteaga M.       67         Lukarska E.       57         Madhavy Reddy K.       94         Makinde M.J.       42         Matsunaga H.       77         Nonma S.       77         Nagata T.       75         Nono-Womdim R.       63         Palloix A.       73         Pasko P.       67         Perera K.D.A.       .44, 47         Perrone D.       90         Pilowsky M.       88         Poulos J.M.       .44, 47   | Gebre Selassie K.  | 73            |
| Henz G.P.       79         Iannamico V.       90         Joshi S.       50         Lima M.F.       79         Lovell G.       39         Luis Arteaga M.       67         Lukarska E.       57         Madhavy Reddy K.       94         Makinde M.J.       42         Matsunaga H.       77         Nonoma S.       77         Nagata T.       75         Nono-Womdim R.       69         Pae D.H       63         Palloix A       73         Pasko P       67         Perera K.D.A.       44         47       90         Pilowsky M.       88         Poulos J.M.       44, 47   | Gil Ortega R       | 2, 67         |
| Henz G.P.       79         Iannamico V.       90         Joshi S.       50         Lima M.F.       79         Lovell G.       39         Luis Arteaga M.       67         Lukarska E.       57         Madhavy Reddy K.       94         Makinde M.J.       42         Matsunaga H.       77         Nonoma S.       77         Nagata T.       75         Nono-Womdim R.       69         Pae D.H       63         Palloix A       73         Pasko P       67         Perera K.D.A.       44         47       90         Pilowsky M.       88         Poulos J.M.       44, 47   | Gonzalez-SalanM.M. | 85            |
| Iannamico V.       90         Joshi S.       50         Lima M.F.       79         Lovell G.       39         Luis Arteaga M.       67         Lukarska E.       57         Madhavy Reddy K       94         Makinde M.J.       42         Matsunaga H.       77         Nonoma S       77         Nagata T       75         Nono-Womdim R.       69         Pae D.H       63         Palloix A       73         Pasko P       67         Perera K.D.A.       44, 47         Perrone D.       90         Pilowsky M.       88         Poulos J.M.       44, 47   |                    | 79            |
| Lima M.F.       79         Lovell G.       39         Luis Arteaga M.       67         Lukarska E.       57         Madhavy Reddy K.       94         Makinde M.J.       42         Matsunaga H.       77         Monma S.       77         Nagata T.       75         Nono-Womdim R.       69         Pae D.H       63         Palloix A.       73         Pasko P.       67         Perera K.D.A.       44, 47         Perrone D.       90         Pilowsky M.       88         Poulos J.M.       44, 47   |                    | 90            |
| Lima M.F.       79         Lovell G.       39         Luis Arteaga M.       67         Lukarska E.       57         Madhavy Reddy K.       94         Makinde M.J.       42         Matsunaga H.       77         Monma S.       77         Nono-Womdim R.       69         Pae D.H       63         Palloix A.       73         Pasko P.       67         Perera K.D.A.       44,         90       90         Pilowsky M.       88         Poulos J.M.       44,  | Joshi S.           | 50            |
| Luis Arteaga M.       67         Lukarska E.       57         Madhavy Reddy K.       94         Makinde M.J.       42         Matsunaga H.       77         Monma S.       77         Nagata T.       75         Nono-Womdim R.       69         Pae D.H.       63         Palloix A.       73         Pasko P.       67         Perera K.D.A.       44, 47         Perrone D.       90         Pilowsky M.       88         Poulos J.M.       44, 47  |                    | 79            |
| Lukarska E.       57         Madhavy Reddy K       94         Makinde M.J.       42         Matsunaga H.       77         Monma S       77         Nagata T       75         Nono-Womdim R.       69         Pae D.H       63         Palloix A       73         Pasko P       67         Perera K.D.A.       44, 47         Perrone D.       90         Pilowsky M.       88         Poulos J.M.       44, 47   | Lovell G.          | 39            |
| Madhavy Reddy K       94         Makinde M.J.       42         Matsunaga H.       77         Monma S       77         Nagata T       75         Nono-Womdim R.       69         Pae D.H       63         Palloix A       73         Pasko P       67         Perera K.D.A.       44, 47         Perrone D.       90         Pilowsky M.       88         Poulos J.M.       44, 47  | Luis Arteaga M.    | 67            |
| Madhavy Reddy K       94         Makinde M.J.       42         Matsunaga H.       77         Monma S       77         Nagata T       75         Nono-Womdim R.       69         Pae D.H       63         Palloix A       73         Pasko P       67         Perera K.D.A.       44, 47         Perrone D.       90         Pilowsky M.       88         Poulos J.M.       44, 47  | Lukarska E         | 57            |
| Makinde M.J.       42         Matsunaga H.       77         Monma S       77         Nagata T       75         Nono-Womdim R.       69         Pae D.H       63         Palloix A       73         Pasko P       67         Perera K.D.A.       44, 47         Perrone D.       90         Pilowsky M.       88         Poulos J.M.       44, 47   |                    | 94            |
| Matsunaga H.       77         Monma S       77         Nagata T       75         Nono-Womdim R.       69         Pae D.H       63         Palloix A       73         Pasko P       67         Perera K.D.A.       44, 47         Perrone D.       90         Pilowsky M.       88         Poulos J.M.       44, 47   |                    | 42            |
| Monma Š       77         Nagata T       75         Nono-Womdim R.       69         Pae D.H       63         Palloix A       73         Pasko P       67         Perera K.D.A.       44, 47         Perrone D.       90         Pilowsky M.       88         Poulos J.M.       44, 47   |                    | 77            |
| Nagata T       75         Nono-Womdim R.       69         Pae D.H       63         Palloix A       73         Pasko P       67         Perera K.D.A.       44, 47         Perrone D.       90         Pilowsky M.       88         Poulos J.M.       44, 47  | •                  | 77            |
| Nono-Womdim R.       69         Pae D.H       63         Palloix A       73         Pasko P       67         Perera K.D.A.       44, 47         Perrone D.       90         Pilowsky M.       88         Poulos J.M.       44, 47  |                    |               |
| Pae D.H       63         Palloix A       73         Pasko P       67         Perera K.D.A.       44, 47         Perrone D.       90         Pilowsky M.       88         Poulos J.M.       44, 47  |                    | 69            |
| Palloix A       73         Pasko P       67         Perera K.D.A.       44, 47         Perrone D.       90         Pilowsky M.       88         Poulos J.M.       44, 47   |                    | 63            |
| Pasko P       67         Perera K.D.A.       44, 47         Perrone D.       90         Pilowsky M.       88         Poulos J.M.       44, 47  |                    | 73            |
| Perera K.D.A.       .44, 47         Perrone D.       .90         Pilowsky M.       .88         Poulos J.M.       .44, 47   |                    | 67            |
| Perrone D.         90           Pilowsky M.         88           Poulos J.M.         44, 47  |                    |               |
| Pilowsky M.         88           Poulos J.M.         44, 47  |                    | <sup>90</sup> |
| Poulos J.M   |                    |               |
|  |                    |               |
| $\operatorname{QIII} \Lambda$  | Qin X              | -             |

| Reifschneider F.J.B.                    |    |
|---|----|
| Rotino G.L                              |    |
| Sadashiva A.T                           |    |
| Sakata J                                |    |
| Shah G.A                                | 53 |
| Shifriss C                              |    |
| Sing R                                  |    |
| Tanki M.1                               | 53 |
| Thakur P.C                              |    |
| Verma H.C                               |    |
| Verma T.5                               | 50 |
| Yoon J.Y                                | 63 |
|   |    |
| • |    |
| ••••••••••••                            |    |
|   |    |
|   |    |
|   |    |
|   |    |
|   |    |
|   |    |
|   |    |
| • |    |
| •••••                                   |    |
| •••••                                   |    |

# LIST OF THE CONTRIBUTIONS

| L.M. Engle<br>The preservation of pepper and eggplant germplasm<br>(invited paper)                           | 3   |
|--|-----|
| P.W. Bosland<br>Breeding for quality in Capsicum (invited paper)   | 25  |
| R. Gil Ortega<br>Pepper growing in Spain (invited paper)   | 32  |
| P.S. Cole, G. Lovell and P.W. Bosland<br>Evaluation and increase of USDA Capsicum germplasm                  | 39  |
| Deonton and M.J. Makinde<br>Variation among landraces of peppers in Nigeria                                  | 42  |
| K.D.A. Perera and J.M. Poulos<br>Studies on stigma position of seventeen pepper accessions                   | 44  |
| K.D.A. Perera and J.M. Poulos<br>Studies on percent outcrossing in 'closed flower'<br>line 'UFBG 8209-11     | .47 |
| S. Joshi, P.C. Thakur, T.S. Verma and H.C. Verma<br>Selection of spice paprika breeding lines                | 50  |
| N. Ahmad, M.I. Tanki and G.A. Shah<br>Inheritance of earliness in red pepper (Capsicum annuum L.)            | .53 |
| P.C. Thakur<br>Correlation studies in sweet pepper (Capsicum annuum L.)                                      | .55 |
| M. Chalukova, S. Daskalov, E. Lukarska and D. Baralieva<br>Beta-orange mutant in pepper (Capsicum annuum L.) | .57 |
| X. Qin and G.L. Rotino<br>Anther culture of several sweet and hot pepper genotypes                           | .59 |

| D.H. Pae and J.Y. Yoon<br>Use of detached leaves and shoots for screening pepper<br>germplasm for resistance to major diseases   |
|--|
| M. Luis Arteaga, R. Gil Ortega and P. Pasko<br>Presence of PVY-1-2 pathotype in pepper crops in Spain  |
| R. Nono-Womdim and A. Atibalentja<br>Identification and characterization of a pepper venial<br>mottle virus strain in Cameroon   |
| <ul> <li>T. Depestre, A. Palloix, V. Camino and K. Gebre Selassie<br/>Identification of virus isolates and of Tobacco Etch Virus<br/>(TEV) pathothypes infecting green pepper in Caujeri Valley<br/>(Guantanamo, Cuba)</li></ul> |
| L.S. Boiteux, T. Nagata, A.N. Dusi and A.C. de Avila<br>Natural occurence of two Tospovirus species infecting<br>Capsicum spp. in Brazil   |
| L.S. Boiteux, F.P. Cupertino and F.J.B. Reifschneider<br>Capsicum chinense PI 159236: a source of resistance to<br>Phytophthora capsici and Tomato Spotted Wilt Virus (TSWV)   |
| H. Matsunaga, Y. Sakata and S. Monma<br>Screening sweet pepper accessions for resistance<br>to bacterial wilt  |
| <ul> <li>G.P. Henz, L.S. Boiteux and M.F. Lima</li> <li>Reaction of Capsicum spp. fruits to Colletotrichum</li> <li>gloeosporioides</li></ul>  |
| <ul> <li>A.M. Bechir</li> <li>Evaluation of pepper genotypes to <u>Leveillula taurica</u></li> <li>Lev. (Arn.) resistance in Tunisia</li></ul>   |
| T.P. Alcantara and P.W. Bosland<br>A seedling screening technique for foliar blight<br>(Phytophthora capsici) of Capsicum  |

| M.M. Gonzólez-Salk and P.W. Bosland<br>Enhanced Capsicum germplasm resistant to Verticillium wilt |    |
|---|----|
| C. Shifriss and M. Pilowsky   |    |
| Production of hybrid pepper seeds with.Bombus terrestris  |    |
| as pollenizer   |    |
|   |    |
| V. lannamico, D. Perrone, A. D'Alessandro and G.L. Rotino   |    |
| Preliminary results on regeneration and genetic   |    |
| transformation of Solanum sodomeum  |    |
| A.T. Sadashiva, A.A. Deshpande, K. Madhavi Reddy and Roopali Singh                                |    |
| New sources of resistance to bacterial wilt in eggplant   | 94 |
| ivew sources of resistance to bacteriar with in eggptant  |    |

Capsicum and Eggplant Newsletter, 12 (1993). 13-24. Invited paper.

#### THE PRESERVATION OF PEPPER AND EGGPLANT GERMPLASM

Liwayway M. Engle Genetic Resources and\* Seed Unit, Asian Vegetable Research and Development Center, P.O. Box 42, Shanhua, Tainan, Taiwan

#### Introduction

Pepper and eggplant are two of the principal crops of the Asian Vegetable Research and Development Center (AVRDC). The inclusion of these two crops among the principal crops of the Center was partly based on the crops' popularity in the tropics, nutritional value, adaptability to the hot wet tropics, potential to increase farmer's income, and adaptability into the existing cropping systems. To support research activities on these two crops, AVRDC maintains a germplasm collection both for distribution and conservation. As of the January 1993, there were 5,959 accessions of <u>Capsicum</u> consisting of nine species and 194 accessions of the Center's new principal crop <u>Solanum melongena</u> and related species. The Center has been designated by the International Board for Plant Genetic Resources (IBPGR) to store the duplicate global base collection, for distribution purposes, complements about a third of the base collection at AVRDC. These materials are available in limited quantities for germplasm exchange. Requests should be accompanied by the proper import permit so that seed treatment can be applied, if necessary, and a phytosanitary certificate issued.

The preservation of assembled germplasm is the core of genetic conservation (Chang, 1985). For species with orthodox seeds, like pepper and eggplant, seed preservation is the most efficient means of maintaining large numbers of accessions and making them available for distribution.

The goal in seed preservation is to maintain genetic integrity of the population and to maximize the longevity of the stored seeds at minimal cost. Longevity is affected by two factors: the status of the seeds before entry into storage and the conditions surrounding the seeds during storage. This paper will discuss these two factors along with other considerations in the conservation of germplasm. Many of the factors discussed are general to plant genetic conservation. However, where special procedures apply to pepper and eggplant, these are presented.

#### Quantity of seeds to produce

New introductions frequently arrive with insufficient quantity of seeds to be directly stored for preservation. This is especially true of peppers collected from home gardens and wild populations where only a few mature fruits can be collected (Pickersgill, 1986). At least one cycle of seed multiplication is needed to produce sufficient and viable seeds for preservation and distribution.

It is best to produce large quantities of seed sufficient for preservation and distribution in as few cycles as possible. Frequent regeneration of seeds is not only costly but may also result to questionable genetic fidelity (Breese, 1989) possibly due to mechanical errors, genetic drift when the sample size is small as well as genetic shifts caused by loss of unadapted genotypes.

For genetically uniform material, IBPGR recommends storage of 4,000 seeds, with a minimum of 3,000 (Hanson, 1985). The recommended amount for heterogeneous material is 12,000 with 4,000 as minimum. At AVRDC, the practice is to produce at least 20,000 seeds per accession of pepper and eggplant. This quantity is divided into two groups: 12,000 for the base collection under long-term storage condition and the remainder for the active collection under medium-term preservation. To produce the target amount of seeds, 30 plants of each accession need to be established if the accession is uniform.

#### Preserving genetic structure

The seed increase operation should consider the need to preserve the genetic structure of the original population.

All the domesticated peppers are self-compatible. Predominant self-pollination ensures that cultivars and landraces usually appear quite uniform (Pickersgill, 1986). However, varying degrees of natural cross-pollination has been known to occur. Quagliotti (1979) in a survey of literature reported 1 to 68% natural cross-pollination. Tanksley (1984) reported a high of 91%. The degree of cross-pollination is influenced by distance of plants, wind direction and insect activity with the last contributing the most to crosspollination (Murthy and Murthy, 1962; Francheschetti, 1972). Eggplant is also a predominantly self-pollinated crop but cross-pollination had been reported from 0.2 to 47% (Quagliotti, 1979) with insects playing a major role. Selfing can be greatly increased by hand pollination. To preserve the genetic integrity of each population, cross pollination between different accessions should be prevented. At AVRDC, peppers and eggplants are multiplied under insect-proof nylon net cages to prevent the entry of insects that may cause cross pollination. A row between plots is left vacant to separate accessions. Furthermore, plants are staked and pruned if necessary to prevent intermingling of branches. These procedures also minimize the possibility of mixing fruits harvested from adjacent plots.

The use of net cages however has posed several problems. Aside from being expensive and laborious to construct, the shading that results affects the growth of the plants and may distort characterization data. The environment inside the net cage is also so favorable to mites that severe infestation is frequent and often difficult to control even with repeated spraying of miticides. On the other hand, growing in net cages results in the exclusion of insects that can cause damage to

the fruits, e.g. fruit borer that would cause reduced seed yields as well as reduced seed vigor (Krishnasamy, 1990).

Several workers reported that peppers normally show a great amount of phenotypic variation and although some accessions may look uniform based on morpho-agronomic traits, they may carry hidden heterogeneity, evidenced by heteromorphy for chromosomal markers (Quagliotti et al., 1972; Pickersgill, 1986). Our data show that out of 2118 accessions characterized 60% can be considered as homogeneous and only 6% as highly heterogeneous.

For a heterogeneous population the number of plants used in seed increase should be sufficient to preserve its genetic composition. In cases where a sample showing distinct morphologic variants, e.g., red versus yellow mature fruits, is separated into two accessions a second planting may be necessary to meet the required amount of seeds. An inherently heterogeneous population is harvested as a bulk.

Systematic characterization using morpho-agronomic characteristics may begin with the first seed increase. Such characterization data not only provides information on the potential utility of the accession but serves as identifying information that can be used to check on the correct identity of the accession during regeneration.

#### Processing and handling seeds for preservation

The aim of preservation is maintenance of high seed viability. High viability not only helps maximize the possibility of an adequate number of healthy, vigorous seedlings being established, but also minimizes the risk of genetic damage that have been observed in several instances (Ellis, 1991). Many national genebanks consider loss of seed viability during storage one of their most serious problems, even though some of them have good storage facilities. It appears that improper pre storage processing may be the cause of such rapid loss of viability (Engle and Chang, 1991).

Precautions during processing and handling are not only meant to maintain high viability but also to avoid mechanical mixtures.

Harvesting. Harvested fruits should be transported and dried in net bags to minimize accidental mixing of different accessions. Each accession should be processed separately from the others.

One of the factors that affect longevity of stored seeds is the quality at harvest. Seeds should therefore be harvested at stage of highest quality. In both pepper and eggplant, better quality seed is obtained from a slightly advanced harvest than from a delayed harvest. For 'Tabasco' type pepper (Capsicum frutescens), germination was greater and faster in red fruits harvested early than in

15

immature orange fruits or those harvested post red mature in the growing season (Edwards and Sundstrom, 1986). Some seed producers leave the fruit on the plant until the abscission layer just behind the calyx is fully developed. However, over-ripe fruits should be avoided. In domesticated peppers which lack dormancy, the seeds may germinate within the moist interior of the fruit while it is still on the mother plant. Such pregerminated seeds will be inviable when dried for storage (Pickersgill, 1986).

Recently, experiments by Demir and Ellis (1992) contradict the widely accepted hypothesis of Harrington (1972) that a seed attains its highest quality (i.e., viability and vigor and therefore storability) at physiological maturity and that deterioration as a result of aging starts thereafter. Their experiments showed that in  $\underline{C}$ . annuum maximum potential longevity was achieved 63 to 65 days after anthesis. This is 10 to 12 days after mass maturity that they defined as the end of the seed-filling phase. Similar results in tomato led them to conclude that delayed harvesting results in little or no reduction in seed quality in those seed crops in which seed m.c. is maintained naturally within fruits at values approaching those of fully imbibed seeds.

Seeds for preservation should be free from injury, surface infestation by microbes, or insect infestation. In addition, they should be harvested from plants that have not suffered stress due to water deficit, water excess, or nutritional deficiency in the field.

Seed-borne mycoflora has been described in several publications. Among seedborne mycoflora, <u>Fusarium moniliforme</u> caused 6 to 8% loss in germination of pepper seeds (Hashmi, 1989). Pepper seed infected with <u>Colletotrichum</u> spp. often has poor germination or viability (Grover and Bansal, 1970).

Leaving the seeds in the fruit for a month after harvesting before removing them greatly increases the germination percentage in pepper although 1000 seed weight remains practically unchanged. The minimum post-harvest ripening time that can be considered effective is 20 days. On the other hand, it is worth prolonging the post-harvest ripening period to 30 days (Quagliotti, 1977). In 'Tabasco' pepper optimum post-ripening occurred after 21 days at 250C (Edwards and Sundstrom, 1986).

In eggplant, the germinability of seed occurs 40 days post anthesis on the plant and increased germinability can be observed after 20 days post harvest ripening at room temperature applied to the fruit harvested 40 days after anthesis. When 100 seeds fresh and dry weight approach maximum values, germination rises abruptly from below 10% to above 80% within a very short period (Osman, 1989).

Seed extraction. For large-fruited and low yielding accessions of pepper the fruits are usually split open with a knife and the seeds extracted manually.

Hot peppers cause a big problem during extraction. Capsaicinoids can irritate the hands of those who do the extraction manually and indirectly the eyes, nose, and other sensitive tissues of the body. Dried fruits when processed produce highly irritating fine particles. Even fresh fruits in large quantities release fumes that irritate the lining of the nose and cause watery eyes. Many workers find it uncomfortable to wear gloves and masks when extracting seeds. They prefer to work outside the building or to use fans that can minimize the discomfort caused by the strong fumes. For sensitive hands, we have tried dipping hands in starch, milk and soapy water after work. Starch seems to alleviate the discomfort. A mild solution of Chlorox has also been suggested (Poulos, personal communication) but is also harsh on sensitive skin. Doing the extraction inside table top cabinets with fume absorbers may help.

For small-fruited and high yielding accessions of pepper, a meat grinder can be used to cut the fruits into small pieces and the seeds collected by water extraction (Tay, 1989). Alternatively, the fruits inside the net bags can be threshed in water by trampling. The seeds are then washed clean of the accompanying pulp. During washing, underdeveloped seeds usually float and can be removed.

Eggplant fruits can be softened by beating or rolling for easier extraction. Seeds can then be manually separated from the pulp and washed dean with water.

At every step, care should be exercised to minimize deterioration and mechanical damage to the seeds or mixtures.

Drying seeds. Seed moisture content (m.c.) is one of the principal factors in determining seed longevity. Lowering the moisture content of seeds result in improved seed longevity. For example, for many crops when m.c. is decreased from twelve to five percent, the seed storage life is increased 127 times (Zhang and Tao, 1989).

The relationship between longevity and m.c. is logarithmic i.e., the benefit to longevity of one per cent reduction in m.c. increases as m.c. is lowered., However, once the lower critical m.c. is reached, a change in m.c. has very little effect on longevity. There is therefore a practical limit to desiccation for seed storage. For a wide range of species the critical values of seed moisture are close to those in equilibrium with 10% RH (Ellis et al., 1989). Equilibrating seeds against RH of 25% or lower greatly extends seed longevity, even at ambient temperature (Ellis et al., 1989, 1990; Vertucci and Roos, 1990). Equilibrium m.c. for eggplant at 250C is 6.3% at 30%RH and 11.9% at 75%RH (Hanson, 1985).

As a rule of thumb, for every one percent increase in seed m.c., the life of the seed is halved. This rule applies to a range between five and 14% (Harrington, 1972).

For long-term preservation seeds must be dried down to  $5\% \pm 1$  m.c., wet basis (Cromarty et al., 1985). More recently drying to less than three percent is recommended for some oily seeds (Ellis et al., 1990). It is not known if such ultra dried condition would provide added benefit to the preservation of pepper or eggplant seeds.

Drying can be achieved by use of heat, dehumidifier or desiccant.

The use of heat at 35 to 450C, however, could result in seed deterioration, particularly for certain vegetable seeds (Tao, 1988). IBPGR recommends that seeds are best dried in a drying room maintained at 150C and 10 to 15 %RH with good circulation. At AVRDC, this condition is attained with the use of a sorption type air dehumidifier with refrigeration to lower the temperature and remove heat generated by the air dehumidifier. The pepper and eggplant seeds in net bags are placed in open trays inside the drying room for two weeks to dry down to at least 8% m.c. Pepper and eggplant are among the species whose seed m.c. should be determined by modified low constant temperature oven method (Hanson, 1985).

Another method is to use silica gel for drying. Seeds are placed with silica gel in a closed container. The seeds are kept in porous bags to separate them from the silica gel. Depending on species, seed m.c. can be lowered to three to seven percent within a month. A 1:1 seed to silica gel ratio (by weight) is generally used (Zhang and Tao, 1989).

Freeze-drying has been reported as another method to lower seed moisture to the two to five percent range by avoiding potential damage due to heat and over desiccation. Seed storability at warm temperatures may be improved by this technique (Woodstock et al., 1983).

Emphasis on lowering seed m.c. to below 10% and the availability of free solar energy has prompted many to sun-dry or to use mechanical drying temperatures that exceed 400C (Engle and Chang, 1991). This could lower longevity of seeds. Experience at AVRDC reveals that temperature of cement floors exposed to the sun can attain temperatures of 420C even on a cool-dry day (min 14.60C, 48%RH, max 250C, 98%RH ambient conditions). Such temperature can have deleterious effect on the viability of the seeds during storage.

**Packaging**. Packaging is done to keep each accession separate, to prevent contamination of the seeds from insects and diseases and to minimize absorption of water by the dried seeds. Most seeds are hygroscopic, and under refrigerated conditions, RH may fluctuate.

In practice, three types of packaging are used for long-term preservation: glass, metal and aluminum foil laminates. Theoretically, any material that is

impermeable to water vapor (hermetic type) is suitable for packaging. They prevent absorption by the seeds of water vapor from the atmosphere after drying.

We find the use of aluminum polyethylene envelopes (AL-PE) convenient for both the base and active collection. Seeds of pepper and eggplants for distribution are packed in AL-PE envelopes in 50-seed quantities. This allows the retrieval of a specified amount of seeds of each accession without opening and closing containers. It also provides protection from absorption of moisture by the seeds due to inadequate dehumidification of the cold store and during transport.

#### Storage conditions

Seed preservation is achieved in several ways. It is safest and cheapest if life processes are reduced to the minimum level i.e., seeds are put in a quiescent state. To prolong seed viability for long periods, the environmental conditions surrounding the seeds should be controlled.

Temperature. Temperature is another major factor that determines seed longevity. As a rule of thumb, for each  $5^{0}$ C increase in seed temperature, the life of the seed is halved. This rule applies between one and  $50^{0}$ C. The adverse effect of high temperature extends from physiological maturity to harvest, during transport, drying, and from open-shelf storage to cold storage (Harrington, 1972). The Preferred Standard for long-term seed storage is  $-18^{0}$ C (Cromarty et al., 1985).

Temperature-moisture interaction. The two rules based on temperature and moisture apply independently. For instance, seeds with 10% moisture and stored at  $20^{\circ}$ C will survive as long as those with 8% moisture stored at  $30^{\circ}$ C (Harrington, 1972). Ellis and Roberts (1980) have furnished predictions on seed longevity. It also appears plausible that various crop species react differently to changes in temperature and moisture. The rule of thumb to indicate safe storage condition is "the sum of percent RH and temperature in Fahrenheit (%RH + OF) should not exceed 100" (Thompson, 1979).

For medium-term storage the temperature ranges from 0 to 10°C, RH from 15 to 50%, and seeds are stored in fairly airtight containers. The projected seed longevity ranges from 10 to 30 years or longer.

Other factors. High oxygen content tends to hasten loss in viability, especially in seeds with high m.c.. On the other hand, high C02 or N2 content or a vacuum may retard deterioration. Seed exposed to ultraviolet light will deteriorate faster and radiation can damage seed in storage. Recently, Benson (1990) assessed the role of oxidative stress and free radical-mediated damage in the safe

conservation of plant genetic resources as well as the possible effects of antioxidants and recovery/repair mechanisms.

#### Corollary activities

To ensure that seed storage conditions are maintained at desired levels, regular monitoring is required. Seed m.c. and viability need to be tested before sealing and over time during storage. Temperature and RH in the storage rooms need to be monitored as well. The amount of seed in store should be monitored especially for active collections that are used for distribution purposes. The amount of seed in store and seed viability are two factors that are considered in deciding when regeneration of seed lots should be done.

Roberts (1975) has suggested that when seed viability drops to 85%, regeneration is warranted. For some crops, high initial seed viability is difficult to attain. For example, initial viability testing in pepper has shown that only about 75% of the accessions tested have initial percent germination higher than 85 (AVRDC, 1992). After one year in short-term storage, 19% of those which showed <85% germination showed improved germination of >85%. Dormancy may therefore be a factor. However, germination testing in both cases followed the recommended procedure of pretreatment with one percent sodium hypochlorite for 10 min followed by washing three times with distilled water and wetting with

0.2% potassium nitrate before incubation at alternating  $30^{\circ}$ C (8 hr) fight,  $20^{\circ}$ C (16 hr) dark (Ellis et al., - 1985)

For viability monitoring in pepper, the International Seed Testing Association (Anon., 1985) recommends first and final counting at 7 and 14 days, respectively. However, Bellettiand Quagliotti (1989) found that some seed lots showed a high frequency of fresh ungerminated seeds at 14 days.

Regeneration and viability monitoring are two of the most laborious, time consuming and expensive activities in germplasm conservation. Regeneration becomes formidable when the collection is a large one. In the case of viability, monitoring methods used routinely are destructive so seeds that have been painstakingly multiplied have to be sacrificed during this activity. More practical approaches such as the adoption of the core collection concept (Frankel and Brown, 1984) during regeneration and the use of check varieties or clusters (AVRDC, 1992) in monitoring viability may have to be considered.

#### Conclusion

From the above it can be seen that the preservation of pepper and eggplant germplasm encompasses a web of complex interrelated activities. Many of the procedures and conditions followed are based on general precepts on preservation of germplasm. Only a few are based on actual research and data obtained for the two crops. The stringent requirements for preservation of germplasm necessitate the availability of facilities and funds designed for long-term operation as well as trained and dedicated personnel.

Genetic erosion due to loss of viability can be serious in the maintenance and storage of germplasm. Such loss is demoralizing after all the effort, risk, and cost of launching a well-planned collecting expedition, and documentation of the collections. Appropriate handling, storage procedures and management are necessary to preserve the genetic diversity gained through collection.

Literature Cited

AVRDC. 1992. Progress Report 1991.

- BELLEM. and L. QUAGLIOTTI. 1989. Problems of seed production and storage of pepper. In Tomato and Pepper Production in the Tropics. AVRDC, Taiwan.
- BENSON E.E., 1990. Free Radical Damage in Stored Plant Grmplasm. International Board for Plant Genetic Resources, Rome.
- BREESE E.L., 1989. Regeneration and Multiplication of Germplasm Resources in Seed Genebanks: the Scientific Background, International Board for Plant Genetic Resources, Rome.
- CHANG T.T., 1985. Preservation of crop germplasm, Iowa State J. Res. 59:365378.
- CROMARTY A.S., R.H. ELLIS and E.H. ROBERTS, 1985. Design of Seed Storage Facilities for Genetic Conservation, IBPGR, Rome.
- DEMIR 1. and R.H. ELLIS, 1992. Development of pepper <u>Capsicum</u> annuum) seed quality, Ann. Appl. Biol. 121:385-399.
- EDWARDS R.L. and F.J. SUNDSTROM, 1986. After ripening and harvesting effects on tabasco pepper seed germination performance. Proc. 8th National Pepper Conference, June 1986. Texas Agricultural Experiment station, Weslaco, Texas, p 23
- ELLIS R.H., 1991. Seed storage in national centers. <u>In</u> International Rice Research Institute. 1991. Rice germplasm; collecting, preservation, use. P.O. Box 933, Manila, Philippines. pp 81-86.
- ELLIS R.H. and E.H. ROBERTS, 1982. Improved equations for the prediction of seed longevity. ann. Bot. 45:13-30.

21

- ELLIS R.H., T.D. HONG and E.H. ROBERTS, 1985. Handbook of Seed Technology for Genebanks Vol. II. Compendium of Specific Germination Information and Test Recommendations.
- ELLIS R.H., T.D. HONG and E.H. ROBERTS, 1989. A comparison of the low moisture-content limit to the logarithmic relation between seed moisture and longevity in twelve species, Ann. Bot. 63:601-611.
- ELLIS R.H., T.D. HONG, E.H. ROBERTS and K.L. TAO, 1990. Low moisture content limits to relations between seed longevity and moisture, Ann. Bot. 65:493-504.
- ENGLE L.M. and T.T. CHANG, 1991. National genebanks for rice germplasm. <u>In</u> International Rice Research Institute. 1991. Rice germplasm; collecting, preservation, use, P.O. Box 933, Manila, Philippines. pp 71-80.
- FRANCESCHETTI U., 1972. Natural cross pollination in pepper (<u>Capsicum annuum L.</u>). <u>In</u> Quagliotti L. and M. 0. Nassi (Ed.) Eucarpia Meeting on Genetics and Breeding of Capsicum, 16-18 September 1971. Turin, Italy pp 346-353.
- FRANKEL O.H., and A.H.D. BROWN, 1984. Plant genetic resources today: a critical appraisal. In Holden, J.H.W. and J.T. Williams. 1984. Crop Genetic Resources: Conservation and Evaluation. IBPGR, Rome.
- GROVER R.K. and R.D. BANSAL, 1970. Seed-borne nature of <u>Colletotrichum</u> <u>capsici</u> in chilli seeds and its control by seed dressing fungicides. Indian Phytopath. 23:664-668.
- HANSON J., 1985. Procedures for Handling Seeds in Genebanks. IBPGR Practical Manuals for Genebanks: No. 1, International Board for Plant Genetic Resources, Rome. 115 pp
- HARRINGTON J.F., 1972. Seed storage and longevity. <u>In</u>Kozlowski (Ed.) 1972. Seed biology. Vol. III, Academic Press, London.
- HASHMI M.H., 1989. Seed-borne mycoflora of Capsicum annuum L., Pak. J. Bot. 21:302-308.
- ANON, 1985. International Rules for Seed Testing, Seed Sci. and Tech. 19:299-355.
- KRISHNASAMY V., 1990. Effect of insecticide application on seed yield and quality in egg plant (Solanum melongenaL.), J. Applied Seed Prod. 8:1-5.

- MURTHY N.S.R. and B.S. MURTHY, 1962. Natural cross pollination in chilli. Andhra Agricultural journal, 9:161-165. Plant Breeding Abstracts 3513/1963.
- OSMAN A-N., 1989. Proposal for improvement of seed extraction methods of solanaceous vegetable crops in Sudan. <u>In</u> Proposals for Technical Improvement of Vegetable Seed Production in Developing Countries, Tsukuba International Agricultural Training Centre. Japan International Cooperation Agency, pp 53-63.
- PICKERSGILL B., 1986. Peppers (Cal2sicum spp.). pp 73-78. In Leon J and L. A. Withers (Ed.), 1986. Guidelines for seed exchange and plant introduction in tropical crops, FAO Plant Production and Protection Paper 76. Food and Agriculture organization of the United Nations. Rome.
- QUAGLIOTTI L., 1977. Effects of ripening stages of the berries and of the storage within the fruits on viability of seeds in two varieties of pepper, Eucarpia Meeting on Genetics and Breeding of Capsicum, Montfavet, pp 263-301
- QUAGLIOTTI L., 1979. Floral biology of <u>Capsicum</u> and <u>Solanum melongena</u>, pp 399-420. In Hawkes J. G., R,N. Lester and A.D. Skelding (Eds), 1979, The Biology and Taxonomy of the Solanaceae.
- QUAGLIOTTI L., E. OTTAVIANO and A.M. BENUSSI, 1972. Genetic variability within a population of <u>Capsicum annuum</u> cv. 'Quadrato dAsti giallo', Eucarpia Meeting on Genetics and Breeding of Capsicum. 16-18 September, 1971. Turin, Italy.
- TANKSLEY S.D., 1984. High rates of cross pollination in chile pepper, Hortsci. 19:580-582.
- TAO, K.L., 1988. Assessment of physical facilities for genetic resources in East Asia. <u>In</u> Susuki S. (Ed.) 1988. Crop Genetic Resources of East Asia, IBPGR, Rome.
- TAY C.S., 1989. Genetic resources of tomato and pepper at AVRDC. In Tomato and Pepper Production in the Tropics, AVRDC, Taiwan. pp 10-21.
- THOMPSON R.H., 1979. Seed quality, seed multiplication systems, agronomy of seed production and seed storage. pp 13-28. <u>In</u> IBPGR, 1979. Seed Technology for genebanks. IBPGR, Rome.
- VERTUCCI, C.W. and E.E. ROOS, 1990. Theoretical basis of protocols for seed storage, Pl. Physio. 94:1019-1023.

- WOODSTOCK L.W., S. MAXON, K. FAUL and L. BASS, 1983. Use of freezedrying and acetone impregnation with natural and synthetic anti-oxidants to improve storability of onion, pepper, and parsley seeds. J. Am. Soc. Hort. Sci. 108:692-696.
- ZHANG X.Y. and K.L. TAO, 1989. Silica gel seed drying for germplasm conservation practical guidelines, FAO/IBPGR Plant Genetic Resources Newsletter 75/7:1-5.

Capsicum and Eggplant Newsletter, 12 (1993): 25-31. Invited paper.

#### BREEDING FOR QUALITY IN CAPSICUM

Paul W. Bosland

Department of Agronomy & Horticulture, New Mexico State University, Las Cruces, New Mexico, 88003, USA

Capsicum fruits are popular and used in cuisines all over the world. There are many different varieties, forms; and uses of Capsicum (Smith et al., 1987, Bosland, 1992a, and Cheng, 1989). This variation is also reflected in the goals and objectives needed to breed for quality. The strategy of the Capsicum breeder is to assemble into a cultivar the superior genetic potential for yield, protection against production hazards, and improved quality. Quality means different things to different people. To some extent the definition of quality, like that of beauty, lies in the eyes of the beholder. That is, factors that are important quality considerations for one particular use may not be important in other uses. Different aspects of quality standards vary according to uses by growers, shippers, sellers, and consumers. A grower judges quality in yield, fruit color, and lack of disease and pests. As the Capsicum moves through market channels, other quality parameters are recognized. These include appearance, storage quality, processing quality, and nutritional quality. The major dichotomy in the perspective of Capsicum quality is in consumption as fresh (vegetable) versus processed product (spice). Each purpose requires different qualities, so it is impossible to give a single definition of a quality Capsicum. A Capsicum suitable for the fresh market, for example, may be unsatisfactory for the manufacture of dried chile powder. A Capsicum suitable for dried chile powder may be unsatisfactory for paprika use. Because all quality attributes can not be readily addressed, this paper will be devoted primarily to breeding of Capsicum for the quality components of dried red chile and paprika; red fruit color, vitamins, and pungency.

#### Breeding Quality of Red Chile and Paprika

The quality of red chile and paprika products is based on visual and extractable red color, pungency level, and to a lesser degree, nutrition. One of the obvious ways to improve the quality of processed products is to improve the quality of the raw material from which these products are derived. This usually means improved cultivars. The acreage of cultivars used for red chile and paprika production continues to increase in the world. Production growth has mainly come from the processed food industry, where large quantities of red chile and paprika are used in prepared meals, seasoning blends, and in the canning industry.

Red chile is the mature red fruit of pungent capsicums, whereas international spice traders use the term "paprika" for non-pungent (sweet), red Capsicum powder. Even though paprika is considered a spice product in international trade, it is consumed as an important dried vegetable in European and North African diets. Red chile and paprika are dehydrated, and sold as whole

fruits or ground into powder. There is a wide range of shapes and appearance in the dried pods from which red chile powder is made. In the United States, red chile is produced from the New Mexican chile type, sometimes called Anaheim type. However, red chile powder may be produced from cayenne, mirasol, Asian, etc. types. There is also a wide diversity in chil6 types from which paprika powder is made. Again, in the United States, paprika is made from the New Mexican-type chile, whereas in Europe, paprika is made from two principal fruit types: 1) a round fruit about the size of a peach, and called Spanish or Moroccan paprika, and 2) a longer, more conical and pointed type grown in the Balkan countries, called Hungarian paprika (Bosland, 1992a). The Hungarian word for plants in the genus Capsicum is "paprika." Thus, Hungarian paprika may be pungent or non-pungent, depending on the cultivar (Somos, 1984).

Color is one of the most important attributes of red chile and paprika. However, little attention has been given to Capsicum color control. Four different genes ( $_{y, C1, C2, C1}$ ) with epistatic interactions have been reported to control color in mature fruits (Hurtado-Hernandez, I.H. and P.G. Smith, 1985, Shifriss, C. and M. Pilovsky, 1992). Approximately 20 carotenoids contribute to the color of Capsicum powder. Unfortunately, the inheritance of the different carotenoids and the genetics of color intensity have not been elucidated. There is little, if any, research reported on the genetics or breeding for carotenoid content in chile (Bosland, 1992b). A. Levy in Israel is currently investigating this area, therefore, information on the breeding for carotenoid content may be forthcoming.

Carotenoid compounds are yellow to red pigments composed of isoprene units, and are normally fat-soluble colors (Bunnell and Bauernfeind, 1962). The keto-carotenoids, capsanthin, capsorubin and cryptocapsin are unique Capsicum carotenoids. The major red color in Capsicum comes from capsanthin and capsorubin, while the yellow-orange color is from beta-carotene and violaxanthin. Capsanthin, the major carotenoid in ripe fruits, contributes up to 60% of the total carotenoids. Capsanthin and capsorubin increase proportionally with advanced stages of ripeness, with capsanthin being the more stable of the two (Kanner et al., 1977, and Harkay-Vinkler, 1974). The amount of carotenoids in fruit tissue at harvest depends on factors such as cultivar, maturity stage, and growing conditions (Reeves, 1987).

Extractable color is measured by a spectrophotometric process, designated ASTA units (American Spice Trade Association, 1985). Generally, the higher the ASTA color value, the greater the effect on the brightness or richness of the final product. A Capsicum powder with 120 ASTA color units would give a brighter red to a finished product than an equivalent amount of an 80 ASTA color. Another term to describe red color in oleoresin, a red oily mixture of carotenoids and other non-volatile compounds, is the standard international color unit (SICU), where 100,000 SICU is equal to 2,500 ASTA units.

Surface color measurement of Capsicum powder or fruits is based on the Hunter tristimulus color system (L.a.b.) method (Conrad et al., 1987). L is the degree of whiteness-darkness on a scale of 100 to 0; a measures red when positive and green when negative; and b measures yellow when positive and blue when negative. Cultivar, stage of development at harvest, granulation and processing

are all contributing factors to the final color quality of the product. ASTA color affects the brightness of a product, while the surface color has an impact on the hue of the product. Hue sets the kind of color, e.g. brownish-red, orange-red, or red-red. An orange-red cultivar can have a high level of red and yellow pigments, giving a high ASTA reading but a low L.a.b. reading. Green capsicums do not have capsanthin. Brown capsicums, such as "chocolate-colored" Mexican pasilla and mulato, simultaneously contain chlorophyll and capsanthin, a mixture of red and green that produces a brown color.

Having the appropriate cultivar, the right maturity stage, and the best growing conditions, does not insure good quality red chile and paprika powder. The capsicums must be processed and stored correctly to maintain high quality. For storage, drying to safe moisture levels (10%) is necessary. Traditionally, Capsicum was dehydrated by sun-drying. This method was replaced by controlled artificial drying, now practiced by virtually all commercial processors. Red color retention mainly depends on prevention of oxidative attack of the powder that reduces original color (Lease and Lease, 1956).

When Capsicum is used as a primary ingredient, it contributes flavor, texture and color to the dish, as well as nutrition. Capsicums are good sources of many essential nutrients. Capsicums produce high amounts of provitamin A, vitamins C, E, P, B1 (thiamine), B2 (riboflavin), and B3 (niacin). Vitamin A is not found in capsicums. Capsicum contains the provitamins, alpha-, beta-, gammacarotene, and cryptoxanthin, which are all transformed in the human liver into vitamin A. In the mature fruit, the beta-carotene content of most cultivars is approximately 10% of the total carotenoid. However, there is a wide variation among cultivars in the total carotenoid content as well as the ratio of carotenoid components (Davies, et al., 1970).

After total energy deficiency, vitamin A and protein deficiencies are estimated to be the most common dietary problems in the world (Pitt, 1979). However, if the United States daily vitamin A requirement is utilized, the vitamin A requirement is met by consumption of only 3 to 4 g (1/2 Tbsp) ground red Capsicum (Lantz, 1943). In addition, evidence from epidemiological studies indicates that higher intake of carotene or vitamin A may reduce the risk of cancer (National Academy of Science, 1982; Ziegler et al, 1986). Beta-carotene is the most plentiful form of provitamin A and can be cleaved to form two molecules of retinol, the physiologically active form of vitamin A. Hartwell (1971) lists 14 references where Capsicum has been cited as a therapeutic agent for cancer. Capsicum does have a strong anti-oxidative property and the binding of free radicals may be the course of action (Colditz, 1987).

Capsicums are also among the richest known plant sources of vitamin C. Vitamin C was first purified from Capsicum in 1928 by Hungarian biochemist Albert Szent-Gy6rgyi, who later won a Nobel Prize for his work with vitamin C in Capsicum. Green Capsicum has the highest amount of vitamin C, which decreases with maturity. Fresh fruits may contain up to 340mg/100g of vitamin C (Sviribeley and Szent-Gyorgyi, 1933; Jachemoiviez, Th., 1941). A 156 g serving, equal to one medium-sized fruit provides 130 percent of the recommended daily amount of vitamin C in the United States. In addition, the serving contains 5

varieties. As the market for hot Capsicum powder becomes more sophisticated, the capsaicinoid profile may have to be manipulated genetically to fit specific parameters. In our laboratory, research is underway to determine the genetic mechanism(s) for manipulating the capsaicinoid profile.

Dried red Capsicum powder is classified into five groups based on pungency level: non-pungent or paprika (0 to 700 scoville heat units), mildly pungent (700 to 3,000), moderately pungent (3,000 to 25,000), highly pungent (25,000 to 70,000) and very highly pungent (> 80,000 scoville heat units). The very highly pungent powder is mainly the type of Capsicum grown and exported from Asia.

The pungency level of Capsicum has genetic and environmental components. The capsaicinoid content is affected by the genetic make-up of the Capsicum, weather conditions, growing conditions, and fruit age. Plant breeders can selectively develop cultivars with varying degrees of pungency. Also, growers can somewhat control pungency by the amount of stress to which they subject their plants. Capsicum is hottest after it has survived a more stressful growing environment (Quagliotti, 1971).

Whether the capsicums are intended for fresh market or for processing, a chain of quality should be maintained from field production to consumption. High quality Capsicum begins with the selection of the proper cultivar and the purchase of quality seed. Good cultural practices such as fertilization, irrigation and disease management in the field are critical to producing a high quality crop. The level of stress that the crop endures in the field will influence yield, fruit color, nutritional quality, pungency, and diseases.

A knowledge of quality will be important in developing an applicable Capsicum breeding program in the future. Breeding for quality is a moving target. As market demands change so will the breeding program. Continued growth of Capsicum acreage in the world will entail the development of new Capsicum cultivars adapted to each area's specific ecological conditions. New red chile and paprika cultivars will incorporate high color, a color that is stable through the drying process, higher nutritional quality and a uniform pungency.

#### References

American Spice Trade Association (ASTA). 1985. Official analytical methods of

the American Spice Trade Association. Englewood Cliffs, N.J. Bosland, P.W. 1992a. Chiles: a diverse crop. HortTechnology 2(1):6-10. Bosland, P.W. 1992b. A Comprehensive Bibliography on Capsicum. The Chile

Institute. 327 pages. Bunnell, R. H. and Bauernfeind, J.C. 1962. Chemistry, uses, and properties of

carotenoids in foods. Food Technol. 16:36-43. Carmichael, J. K. 1991. Treatment of herpes zoster and postherpetic neuralgia.

Amer. Family Physician 44:203-210. Cheng, S. S. 1989. The use of Capsicum chinense as sweet pepper cultivars and

source for gene transfer. in: Tomato and Pepper Production in the Tropics.

Asian Vegetable Research & Development Center, Taiwan. Colditz, G. A. 1987. Beta-carotene and Cancer. In: Horticulture and Human Health, Contributions of Fruits and Vegetables. ASHS Symposium Series No. 1. eds: B. Quebedeaux and F. A. Bliss. pp.150-159. Prentice-Hall, N.J.

- Conrad, R.S., F.S. Sundstrom, and P.W. Wilson. 1987. Evaluation of two methods of pepper fruit color determination. HortScience 22:608-609.
- Davies, B.H., S. Matlews, and J.T.O. Kirk. 1970. The nature and biosynthesis of the carotenoids of different color varieties of Capsicum annuum. Phytochemistry 9: 797-805.
- Harkay-Vinkler, M. 1974. Storage experiments with raw material of seasoning paprika with particular reference to the red color pigment components. Acta. Alim. Acad. Sci. Hung. 3:239-249.
- Hartwell, J. L. 1971. Plants Used Against Cancer. A Survey. Lloydia 34:204244.
- Hurtado-Hernandez, I.H. and P.G. Smith. 1985. Inheritance of mature fruit color in Capsicum annuum. J. Hered. 76:211-213.
- Hoffman, P.G., M.C. Lego, and W.G. Galetto. 1983. Separation and quantitation of red pepper major heat principles by reverse-phase high-performance liquid chromatography. J. Agri. Food Chem. 31:1326-1330.
- Jachimoiviez, Th. 1941. Vitamin C in paprika. Biochem. Z. 307:387-399.
- Jurenitsch, J. 1981. Scharfstoffzusammensetzung in Fruchten definierter Capsicum-Sippen-Konsequenzen fur Qualitatsforderunzen und Taxonomische Aspekte. Sci. Pharm. 49:321.
- Kanner, J. and S. Harel, D. Palevitch, and I. Ben-gera. 1977. Color retention in sweet paprika powder as affected by moisture contents and ripening stage. J. Food Technol. 12:59-64.
- Krajewska, A. M. and J. J. Powers. 1988. Sensory Properties of Naturally Occurring Capsaicinoids. J. Food Science 53:902-905.
- Lantz, E. M. 1943. The carotene and absorbic acid content of peppers. New Mexico Agric. Expt. Sta. Bul. 306.
- Lantz, E.M. 1946. Effects of canning and drying on the carotene and ascorbic acid content of chiles. N. Mex. Exp. Sta. Bul. 327.
- Lease, J.G. and E.J. Lease. 1956. Factors affecting the retention of red color of red peppers. Food Technol. 10:368-373.
- National Academy of Science, C. Grobstein, Chairman. 1982. Diet, Nutrition and Cancer. A report by the Committee on Diet, Nutrition, and Cancer, Assembly of Life Sciences. National Academy Press, Washington, D.C.
- Pitt, G.A.J. 1979. Vitamin A deficiency and excess. In: The importance of Vitamins to Human Health. University Park Press, Baltimore.
- Quagliotti, L. 1971. Effects of soil moisture and nitrogen level on the pungency of berries of Capsicum annuum L. Hort. Res. 11:93-97.
- -Reeves, M.J. 1987. Re-evaluation of Capsicum color data. J. Food. Sci. 52:10471049.
- Shifriss, C. and M. Pilovsky. 1992. Studies of the inheritance of mature fruit color in Capsicum annuum L. Euphytica 60(2):123-126.
- Scoville, W. L. 1912. Note on Capsicum. J. Am. Pharm. Assoc. 1:453.

- Smith, P. G., B. Villalon, and P. L. Villa. 1987. Horticultural classification of pepper grown in the United States. HortScience 22:11-13.
- Somos, Andras, 1984. The paprika. Akademiai Kiado, Budapest. 302pp.
- Sviribeley, J.L. and A. Szent-Gyorgyi. 1933. The chemical structure of vitamin C. Biochem. J. 27:100-104.
- Szallasi, A. and P.M. Blumberg. 1990. Resiniferatoxin and its analogs provide novel insights into the pharmacology of the vanilloid (capsaicin) receptor. Life Sci. 47:1399-1408.
- Woodbury, J.E. 1980. Determination of Capsicum pungency by high-pressure liquid chromatography and spectrofluorometric detection. J. Assn. Offic. Anal. Chem. 63:556-558.
- Ziegler, R.G., T.J. Mason, A. Stemhagen, R. Hoover, J.B. Schoenberg, G. Gridley, P.W. Virgo, and J.F. Fraumeri. 1986. Carotenoid intake, vegetables, and the risk of lung cancer among white men in New Jersey. Amer. J. Epidemiol. 123:1080-1093.

Capsicum and Eggplant Newsletter, 12 (1993): 32-38. Invited paper.

#### PEPPER GROWING IN SPAIN

R. Gil Ortega S.I.A.-D.G.A., Apartado 727, E50080 Zaragoza (Spain).

#### CROP IMPORTANCE

After the F-A-0. yearbook (1991), Spain with a pepper production of 795,000 t(peppers for powder paprika not included) was in 1989 the fourth world producer after China, Turkey and Nigeria but, it was in Spain where the highest average yield (29 t/ha) was obtained due to the intensive cultivation.

The importance of peppers among other vegetable crops in Spain is well represented by the following data (MINISTERIO DE AGRICULTURA,1989). Pepper in 1989 was one of the most important crops under protected cultivation (9,100 ha; 462,200 t). Total surface devoted to pepper growing was 33,800 ha, including 5,800 ha for canning and freezing, 6,600 ha for powder paprika and 1,000 ha for hot peppers. Total production reached the amount of 891,400 t. The processed production (canned, freezed and powder paprika) about 25% of total production is, very probably, the highest rate in the world. Exports in 1989 raised to 226,100 t in fresh, 17,000 t canned and freezed and 12,400 t as paprika powder.

In the last 20 years the surface was increased in 13%, while the production was doubled. This was due mainly to the large increase of protected cultivation in the Mediterranean coast (Almeria, Murcia and Valencia) and in the Canary Islands. For open air growing, Murcia and Extremadura were the main regions for paprika production, while the Ebro Valley area (Arag6n, Navarra y La Rioja) together with Toledo were the main places for canning pepper production.

#### MAIN CULTIVATION PROBLEMS

In general terms, virus and fungus diseases are the main production constraints. Poor fruit setting follows in importance in protected and open air cultivations as well. The poorly airconditioned plastic greenhouses give few possibilities to manage temperatures within the optimum interval for right fruit setting on peppers. Also, it is relatively frequent to obtain poor fruit setting in the open air cultivation during summer time, when anthesis and temperatures over  $35^{\circ}$ C coincide.

In the last years labour which is getting scarce and very expensive, arose as a new and important problem. Processing factories ask for cheap raw materials whose costs are higher as the fruit size gets lower. For paprika cultivation small fruited cultivars are being used. That is why paprika powder factories, more heavily than canning industries, are suffering a very strong competition from countries where labour is much cheaper (North Africa, South America and East and Central Europe). To solve this problem, mechanical harvesting, firstly, and direct sowing, secondly, are being developed in the main open air growing areas. The future of the Spanish pepper processing factories, especially those devoted to powder paprika, depends on the results of those - trials together with the breeding and introduction of pepper varieties adapted to mechanization. In connection with this point, Bulgarian paprika cultivar 'Buketen', some U.S.A varieties and Spanish materials are currently being tested in our trials.

#### DISEASES

As it was previously pointed out, the large amount of pathogens which severely attack pepper plants is the main problem on pepper growing.

The most important diseases are those difficult to control when they have already attacked the pepper fields. In this sense, in Spain we should point out the following: Pepper Mild Mottle Virus (PMMV) and Potato Virus Y (PVY) in plastic greenhouse cultivation and PVY and Verticillium wilt (Verticillium *dahliae* Kleb.) in open-air cultivation. Pathotypes PMMV-1-2(BOUKEKA,1983) and PVY-O(GEBR9 SELASSIE et al.,1985) are predominant in greenhouse cultivation. Pathotypes PMMV-1-2. and PVY-1, although scarcely, have also been isolated (LUIS ARTEAGA and GIL ORTEGA, 1986,1992).

To the previously cited three diseases we should add the very new problems for Spanish crops caused by the Tomato Spotted Wilt Virus (TSWV), transmitted by the thrips *Frankliniella occidentalis*. TSWV is mainly spread over the Mediterranean coast and South of Spain. screening pepper germplasm for resistance to TSWV have recently being *started* at several Spanish research centers.

Other important diseases satisfactorily controlled either by means of chemical treatments or by different cultivation methods are caused by wireworms, fruitworms, aphids, Phytophthora blight *(Phytoghthara* wet-soil wilt, powdery mildew *(Leveillula taurica), etc...* 

#### CULTIVARS

To describe the cultivar situation in Spain the cultivar classification proposed by POCHARD in 1966 (Table 1) will be adopted.

 Table 1 - Big and sweet f ruit cultivar classification by f ruit traits \_(POCHARDj 1966).

 ------0

| Group  | Standard variety   |
|--|--|
| <ul> <li>A. Quadrangular shape</li> <li>A<sub>1</sub> Smooth surface, bulging fruit base, thick wall.</li> <li>A<sub>2</sub> Externally evident lob divisions, non-bulging fruit base, quite thick wall.</li> <li>A<sub>3</sub> Wrinkled surface, non-bulging fruit base, base-thick wall.</li> <li>A<sub>4</sub> Thin wall, less than 100 g per fruit.</li> </ul> | Yolo Wonder<br>Quadarto d'Asti<br>Carre Doux<br>Severka  |
| <ul><li>B. Rectangular shape</li><li>B<sub>1</sub> Rate length/wideness (1/w) less than 2.</li></ul>   | Museau de Boeuf<br>(Morro de Vaca)<br>Doux d'Espagne   |
| $B_2$ Rate 1/w more than 2.  | (Toledo)<br>Ruby King  |
| B <sub>3</sub> Tronkconic shape, around 100 g per<br>fruit.<br>B <sub>4</sub> Less than 100 g per fruit,   | Doux Aurore<br>(Jade)  |
| <ul> <li>C. Triangular shape</li> <li>C<sub>1</sub> Very long and pointed.</li> <li>C<sup>2</sup> Very long and blunt pointed.</li> <li>C<sub>3</sub> Half-long, wide fruit base.</li> <li>C<sub>4</sub> Short, often erect.</li> </ul> F. Tomato shaped N. Subspheric shape P. Heart shaped   | Corno de Toro<br>Doux d'Alger<br>Najerano<br>Cserdas<br>(Pico)<br>Topepo<br>Nora<br>Perfection<br>(Morron) |
|  | ()   |

Most cultivars with Spanish origin are sweet and belong to types A, B, C and P. Type B varieties have high plants, 3-4 lobed fruits with medium thick flesh, weighing from 150 to 200 g. Type A varieties are less common than the previous ones. Plants have a more compact growing habit but fruits are thicker fleshed and weighing around 150 g. Types A and B cultivars are collected green skinned for salads and, red skinned for roasting, being the latter the main Spanish consumption. Type C, cultivars have very thin fleshed

fruits, weighing around 90 g. They are collected at green stage and usually consumed fried. Finally, most type P varieties are used for the canning industry. Paprika varieties with different fruit shapes are used.

Cultivars for the fresh market.

The main traits required in commercial varieties for fresh market (exports and Spanish consumption) are:

easy fruit setting, acceptable early and total yields, uniformity, and diseases and transportation resistance.

For types A and B, F, hybrid varieties have a better f ruit setting than standard ones. For this reason hybrids are preferred at least for plastic greenhouse crops where a high income allows to afford the high cost of F, hybrid seeds. Most of F, hybrid cultivars carry the gene IL,1 for Tomato Mosaic *Virus (ToMV)* resistance. Presently, new hybrids with gene 'L<sub>3</sub>' for PMMV-1-2 resistance (BOUKEMA,1983) or gene 'vy<sup>1</sup>'='y<sup>a</sup>' (COOK,1963) for PVY-O resistance are being introduced.

Type B<sub>2</sub> cultivars are predominant in greenhouse cultivation. The main varieties are 'Atol  $F_1(L_3)$ , 'Clovis  $F_1(L_1)$ , 'Drago  $F_1(L_1)$  and 'Rossita  $F_1'(L_3)$ .

Type A, varieties follow in importance for greenhouse cultivation. Presently, 'Spartacus F,f, 'Latino F,I(L,) and 'Polka F,,'(L,) are the predominant varieties.

All the previously cited F, hybrid varieties give red fruits at ripeness but recently yellow ripen fruit varieties are being introduced. Among them, 'Heldor F,I(L<sub>1</sub>), 'Asimi F,1 and 'Zarco  $F_1(L_1 \text{ and } vy_1)$  belong to B, type while '*Orobelle* F,1 (L<sub>1</sub> and vy<sub>1</sub>), 'Aureola F,1 and 'Inia F,I(L,) correspond to A<sub>1</sub> type.

Seeds from all these F1 hybrids are imported by multinational companies.

In open air cultivation the main varieties are Spanish land varieties as 'Toledo', 'Grande de Plaza' and 'Morro de Vaca'. 'Toledo', also known as 'Infantes' or 'De Litrol, belongs to a intermediate type between  $B_2$  and  $B_3$  It shows partial resistance to <u>V. dahiae</u> (PALAZON, personal communication). 'Grande de Plaza', also known as 'Morr6n de Plaza', belongs to type P and, 'Morro de Vacal to type B,. Seeds of all these varieties in many cases are still multiplied by growers themselves. Pedigree selection processes have recently being started at Ebro Valley research stations on 'Toledo' and 'Grande de Plaza'.

Type C<sub>1</sub> varieties are 'Dulce Italianol', a Spanish land variety,

and, for greenhouse cultivation, 'Italico  $F_1$  '( $L_1$ ) and Abdera  $F_1$  ( $L_1$ )

Cultivars for the canning factories.

Main requirements in cultivars for canning factories are: high yield, keeping resistance (fruit cracking resistance), resistance to the canning process (thick flesh fruits), adaptability to processing and canning (appropriate fruit shape and easy peeling), good flavour quality, adaptability to mechanical growing and harvesting and diseases resistance.

Due to the strong incidence the seed price has on the final cost of the raw material,  $F_1$  hybrids are not used f or this type of cultivation.

Canning specialties are numerous. Pepper fruits are processed as whole roasted, stripped roasted, pickled, dehydrated, deep frozen, precooked, etc,. - We shall refer only to whole roasted fruits which is the most important specialty. This speciality is made with fruits of three different groups of Spanish land varieties named 'Morron', 'Piquillo de Lodosal and 'Pico de Mendavial. 'Morron, group varieties belong to type P. They are very similar to the 'Pimiento'( 'Perfection') popper varieties used in U.S.A. (GREENLEAF et al., 1969) and to the 'Calahorral varieties grown in Argentina. The plants are vigorous and produce very late in the season, very thick fleshed (7mm) fruits weighing around 150 g. Our research team obtained cultivar 'Luesial by pedigree selection within 'Morron' land variety (GIL ORTEGA et al., 1986). Presently, 'Luesial is the most popular variety for the 'Morron' group canning industries. 'Luesial is partially resistant both to V. *dahliae* and fruit cracking, tolerant both to PVY (at least to pathotypes, 0 and 1) and to internal mould (Alternaria sp.) and shows very uniform ripening.

'Pico' and 'Piquillo'groups varieties belong to type C4- The plants are vigorous and give an early production with two lobed, thin fleshed fruits weighing 70 g ('Pico') and 40 g ('Piquillol). 'Piquillo' fruits are very much appreciated for its flavour. Several breeding lines very recently obtained by pedigree selection within 'Pico' and 'Piquillo' land varieties are being tested at the Ebro Valley area. Next breeding objective on these two varieties is the introduction of partial resistance to V. dahliae.

Cultivars for the paprika powder industries

Main requirements in cultivars for paprika are: high yield, high colorant content and stability, keeping resistance,

adaptability to mechanical growing and diseases resistance.

Paprika cultivars have the advantage that paprika powder industries do not require any special fruit shape or size, although thin-fleshed fruits, with low water content are preferred for making cheaper the dehydration process.

As in canning *industries F*, hybrids are *not* used as cultivars but Spanish land varieties. The most traditional cultivar, Nora' is grown in the region of Murcia. 'Mora' which is also known as 'Americano' or 'Bola', belongs to type N and shows tolerance to PVY. Presently, 'Negrall, a cultivar obtained by mutation of Nora' for higher colour content, is the most popular variety in that region.

Paprika production in Extremadura, the other important region for paprika production is based on cultivar 'Ocal', also known as 'Agridulce'. It belongs to type  $C_1$ . Several lines very recently obtained by pedigree selection within local' are being introduced at this area.

#### REFERENCES

BOUKEMA I.W., 1983. Research on the location of the *gene for* resistance to TMV in Capsicum *chacoense* Hunz. and male sterility in progenies from the cross *C. chacoense x C.* annuum L. Proced. Vth Eucarpia Capsicum Meeting. Plovdiv (Bulgaria):84-87.

COOK A.A., 1963. Genetics of response in pepper to three strains of potato virus Y. Phytopathology, 53:720-722.

F.A.O., 1991. Yearbook of annual production. Rome.

GEBRE SELASSIE X., MARCHOUX G., DELECOLLE B., POCHARD E., 1985. Variabilitd naturelle des souches du virus Y de la pomme de terre dans les cultures de piment du Sud-Est de la France. Caractdrisation et classification en pathotypes. Agronomie, 5(7):621-630.

GREENLEAF W.H., HOLLINGWORTH M-H., HARRIS H., RYMAL K.S., 1969. Bighart, an improved pimiento pepper (Capsicum *annuum L.*) variety. HortScience 4(4):334-338.

GIL ORTEGA R., LUIS ARTEAGA M., PALAz6N ESPAROL C., 1986. 'Luesial(INIA 225) a selected pepper cultivar for processing. Capsicum Newsletter, 5:22.

LUIS ARTEAGA M., GIL ORTEGA R., 1986. Biological characterization of PVY as isolated from pepper in Spain. Proced. VIth Meeting on genetics and breeding on Capsicum and Eggplant. Zaragoza (Spain):183-188.

37

LUIS ARTEAGA M., GIL ORTEGA R., 1992. Biological characterization of Spanish isolates of tobamovirus. Capsicum Newsletter, 11:29-30.

MINISTERIO DE AGRICULTURA, 1989. Anuario de estadistica agraria. Madrid.

POCHARD E., 1966. Donndes expdrimentales sur la s6lection du piment (Capsicum <u>annuum</u>L.). Ann. Amelior. Plantes, 16(2):185-197.

Capsicum and Eggplant Newsletter, 12 (1993): 39-41.

# EVALUATION AND INCREASE OF USDA CAPSICUM GERMPLASM.

Pamela S. Cole\*, Gil Lovell" and P.W. Bosland\*.

\*Department of Agronomy and Horticulture, New Mexico State University, Las Cruces, New Mexico 88003, USA.
\*\*Capsicum curator, Southern Plant Introduction Station, 1109 Experiment St., Griffin, GA 30223-1797, USA.

Germplasm collections and their evaluation are an important aspect of plant breeding. These collections contain the genetic material needed for breeding such traits as disease and pest resistance, drought and heat tolerance, fruit color and pungency.

At New Mexico State University, in cooperation with the USDA National Plant Germplasm System, a systematic evaluation and increase of <u>Capsicum</u> germplasm is underway. This germplasm and the information generated from its evaluation is available to all interested scientists free of charge. One goal of the project is to examine the possibility of a core collection of <u>Capsigurn</u> germplasm. This core collection would be a "selected and limited set of accessions, optimally representing the genetic diversity of cultivated and wild species of <u>Capsicum</u>, and providing well known genetic standards" (von Bothmer, 1990). The objectives of this core collection will be:

- to increase the efficiency of evaluation and thus of utilization of existing collections,
- to provide for a manageable and representative selection of available <u>Capsicum</u> germplasm for use in research and plant breeding, and
- to provide adequate material for the needs of standardization in scientific work with <u>Capsicum</u>.

In this way, a valuable genetic resource can be utilized and protected against loss or extinction.

<u>Capsicum</u> seed has been obtained from many genetic resource centers, e.g., Mexico, Colombia, and Costa Rica. When a seed increase is made, each plant accession is evaluated using a modified International Board of Plant Genetic Resources (IBPGR) descriptor list. Characteristics recorded are plant identification number, source, cultivar name, species, grow-out year, total plant number, cotyledon color, stem number, plant habit, stem color, presence of anthocyanin in nodes, stem pubescence, leaf texture, number flowers/axil, corolla color, corolla spots, anther color, filament color, stigma exertion, determinate habit, calyx constriction, peduncle insertion, fruit position, peduncle length, immature fruit color, presence of anthocyanin in immature fruit, mature fruit color, fruit corkiness, fruit shape, fruit neck constriction, calyx margin, blossom end shape, fruit persistence, fasciculated fruit set, locule number, pungency, seed color, as well as notes regarding dwarfism, male sterility, and accession uniformity.

Plants are established in field plots from transplants. When plants begin to flower, the flowers are removed. Fabric cages are placed over each accession. These cages protect the plants from cross-pollination by insects, thereby allowing maintenance of the genetic integrity of the accession. The cages are lifted periodically to record the characteristics listed above. Each characteristic is assigned a numerical equivalent, and with the aid of a hand-held portable computer, a polycorder, the data is electronically recorded while the evaluators are in the field. In this manner more accessions are evaluated faster than by handwriting the information. This also reduces the possibility of input errors while transferring the data to the computer database.

39

This information is then forwarded to the USDA Germplasm Resources Information Network (GRIN), a nationwide database system. The harvested seed is sent to the Plant Introduction Station for dispersal. In addition, a sample of each accession is sent to the seed storage vault at Ft. Collins, Colorado as a back-up supply of germplasm. The information and seeds are then available to researchers and plant breeders from those sources.

# LITERATURE CITED

- Frankel, O.H. and J.G. Hawkes (ed), 1975. Crop Genetic Resources for Today and Tomorrow. Cambridge University Press, London.
- Managing Global Genetic Resources the U.S. National Plant Germplasm System, 1991. Committee on Managing Global Genetic Resources: Agricultural Imperatives. National Academy Press, Washington, D.C.
- Plucknett, Donald L., Nigel J.H. Smith, J.T. Williams and N. Hurthi Anishetty, 1987. Gene Banks and the World's Food. Princeton University Press, Princeton, New Jersey.
- von Bothmer, R., G. Fischbeck, Th. van Hintum, T.Hodgkin and H. Knupffer, 1990. The Barley Core Collection - Report of the BCC Working Group. Freising-Weihenstephan, Germany.

Capsicum and Eggplant Newsletter, 12 (1993): 42-43.

# VARIATION AMONG LANDRACES OF PEPPERS IN NIGERIA

'Lanre Deonton + and M.J. Vakinde\* +NIHORT9 P.M.B. 5432, Idi-Ishin, Ibadan, Nigeria

Pepper is an important ingredient in Nigerian diet. It is a vegetable of national importance ranking among the top 5% 'of the most important vegetables consumed all over the country. Generally, improved varieties are not readily available, therefore landraces of the cultivated species <u>Capsicum</u> annum and <u>Capsicum frutescence</u> are mostly produced by farmers 'in mixed cropping systems, with low crop yield of about 0.50.8 tons/ha,

The landraces exhibit considerable variation in morphological and physiological characters which can be exploited in genetic improvement programme for enhanced yield and overall pepper production in the country. In 1992 a total of 36 accessions of peppers obtained from series of surveys and collection of local vegetable germplasm carried out in the country, were evaluated on the field in a randomized complete block design to identify suitable genotypes and sources of useful genes for inclusion in a comprehensive national breeding programme on the crop.

Variation in plant characters and crop performance was recorded (Table 1). The population contained four major fruit types consisting of round, elongated cayen, bird eye and bell shaped fruits. Variants of each form were also found in the population. Multiple axillary fruit bearing character (2-3 fruits/axil) was preva-lent in the round-fruited types unlike others with solitary and occasional two or more fruits in the leaf axils. The immature fruit colour was light green for most accessions except for three ornamental like accessions 'ED81/133', 'TB81/144' and 'OL86/11', which had purple colour.

There was significant difference in the performance and a number of yield components among the cultivars. Outstanding genotypes in various characters are therefore potentially suitable as sources of useful genes in breeding high yielding varieties. Four accessions were outstanding for fruit yield, 'JD91/96', 'JD91/6'; 'JD91/7' and IOL85/57', while two accessions 10L85/511 and ITB81/6171 were early maturing.

A maximum of thirteen harvests covering 92 days was recorded for the majority of the accessions and fruit yield per harvest was low. Therefore, most of the accessions may be best suited for small scale production and backyard farming systems where prolonged harvest period is desired. Sources of genes for the production of substantial quantity of fruits within a relatively short harvest period will be needed to

42

develop suitable varieties for mechanical harvesting. The most prevailent disease was the pepper mosaic virus and the cultivars showed varying degrees of resistance and susceptibility to the disease. The following accessions exhibited field resistance to the virus%'ED87/231, ITB81/66211 ITB61/6171 and IJD91/92'.

All the fruit types were hot and pungent but the bird eye fruits were the most pungent while the bell shaped fruits types were the least pungent.

|                                  | Mean        | Range      | Rating<br>Scale                           |
|----------------------------------|-------------|------------|---|
| Fruit yield (g)<br>per plant     | 119.48+5.81 | 30.8-290.5 |   |
| Fruit weight<br>g/1000           | 1314.6+15.6 | 648-2275.9 |   |
| No. of fruits per<br>plant       | 82.19+5.6   | 16.7-273.4 |   |
| Plant height at<br>maturity (cm) | 55.6+2.8    | 35-95      |   |
| Plant canopy spread              | 58.8+2.1    | 49-81      |   |
| Days to 50% flowering            | 94.5+2.9    | 66-117     |   |
| No. of fruits/axil               | .1.0        | 1-3        |   |
| Fruit length (cm)                | 5.4+1.2     | 2.5-14     |   |
| Fruit girth (cm)                 | 5.7+1.2     | 2.0-10.5   |   |
| Virus infection                  | 3           | 1-4        | 1 = Resistant<br>4 = Highly<br>Suceptible |

 TABLE 1:
 Mean and range for different characters of pepper accessions

Capsicum and Eggplant Newsletter, 12 (1993): 44-46.

#### STUDIES ON STIGMA POSITION OF SEVENTEEN PEPPER ACCESSIONS

K.D.A. PereraO and J.M. Poulos+ Central Agricultural Research Institute, P.O. Box 11, Peradeniya, Sri Lanka +Asian Vegetable Research and Development Center. P.O. Box 42, Shanhua, Tainan 74199 R.O.C. -Taiwan

#### Summary

Pepper (<u>Capsicum spp.</u>) belongs to the autogamous, species; however, a considerable amount of cross pollination occurs mainly through insects and to a lesser extent by wind. Providing isolation distance is often diff icult where peppers are cultivated on adjacent farms as well as on seed production farms where there is limited land. Flower traits that would facilitate self pollination would be invaluable for pepper seed production and breeding programs. Among pepper accessions there is noticeable heterostyly where flowers differ in the position of the stigma in relation to anthers. This preliminary study investigated the extent of varietal differences in stigma position under different environmental conditions. Of major concern was to observe whether high temperature affected stigma position.

Seventeen pepper accessions were planted in observational plots under three different environments. Ten flowers from each plant were measured for their pistil and stamen length and values for stigma position were calculated. Daily maximum temperature at each location was recorded during the period of the experiment. Cultivars significantly varied in their stigma position. The variety'P.I. 241650'and'Long Fruit A' had the inserted stigma position, whereas, the others showed exserted stigmas. Simple regression analysis indicated that stigma position was not a function of the weekly mean maximum temperature prior to anthesis. Some plants developed both homomorphic and heteromorphic flowers.

#### Introduction

The amount of natural cross pollination in pepper may vary between 1-91% depending on genotype, location and insect activity (Franceschetti 1972; Murthy and Murthy 1962; Odland and Porter 1941; Tanksley, 1984). Outcrossing may effect undesirable genetic variability in a cultivar, underscoring the importance of controlling cross pollination in purity maintenance of pepper seed stocks. Flower traits that facilitate self pollination may be invaluable for pepper seed production and breeding programs. Two such traits are homostyly and cleistogamy. Among pepper cultivars there is noticeable heterostyly where flowers differ in the position of the stigma in relation to anthers. Three kinds of flowers were identified; short styled, medium styled and long styled. The long styled flowers in which the stigma extends beyond the stamens favors cross pollination whereas a high degree of self pollination is expected from short-styled flowers (Cochran, 1938; Erwin, 1931). This preliminary study investigated the extent of varietal differences in stigma position under different environmental conditions.

#### Materials and Methods

Seventeen pepper accessions were planted in observational plots under three different environmental conditions, namely, the field and, two different screenhouses at the Asian Vegetable Research and Development Center, Taiwan. The number of plants per variety tested in these locations were 10, 6 and 4, respectively. Ten flowers from each plant were measured for their pistil and stamen length. Lengths were determined at full anthesis by measuring up to the tip of the stigma and anthers from the base of the ovary. Stigma position was calculated as the difference between pistil and stamen length. Negative values represented the inserted stigma position while positive values indicated an exserted stigma position. Because high temperature was thought to play a role in style elongation, daily maximum temperature at each location was recorded during the period of the experiment, and the mean maximum temperature for one week duration prior to anthesis was the statistic used for analysis. Mean maximum temperature varied between 29-330C in the field and 35-420C in the two screenhouses. Locations were treated as replications and an analysis of covariance was used to test the hypotheses of no differences among accessions for stigma position with temperature as the covariate. Simple regression equations were compared among flower traits.

# Results and Discussion

Cultivars significantly varied in their stigma position. The variety P.I. 241650' and 'Long Fruit A' had the inserted stigma position whereas the others showed exerted stigmas. Among these two major groups, eight significantly different discreet classes in stigma position were found based on a Fishers Protected LSD means comparison test (Table 1). Two classes had overlapping values. The range in phenotypic expression suggested a quantitative expression for the character.

Overall, the covariate, mean maximum temperature for one-week duration prior to anthesis, did not show any significant effect on stigma position. The regression coefficients were significant in the individual functional equations for half the accessions but there was no clear trend in slopes to attribute to temperature effects (Figure 1). The relationship between temperature and pistil or stamen length was significant but of very low correlation (r < 0.20). Pistil and stamen length; however, showed a significant and moderately high correlation (r = 0.62), indicating that environmental factors affecting stamen length similarly affected pistil length. Variety x temperature interactions for stigma position were significant for seven accessions only. These accessions were'CH-6 Num 216', 'Gwangju', 'P.I. 102883', 'Jawahar 218', 'Ludhiana Long Selection', 'P.I. 125807' and 'CA 8'. It was observed that all the accessions which had shown variety x temperature interaction had some plants with either exserted and inserted stigmas or with all three flower types. In the case of 'CA 8' and 'Punjab Lai', all the plants produced homomorphic and heteromorphic flowers, even at the same temperature. Other factors, either genetic or environmental, probably influenced stigma position of these accessions. The production of flowers of all three morphological types may be characteristic of these two accessions.

Although most of the plants of 'Long Fruit A' had the inserted stigma position a few plants produced either flowers with exerted stigmas or flowers with all three morphological types. Hence, variability for stigma position of this variety may be attributed to heterogeneity of the plants. The variety 'P.I. 241650', a .<u>C. frutescens</u> accession, was very stable for the inserted stigma position.

# References

COCHRAN, H.L., 1938. A morphological study of flowers and seed development in pepper. Journal of Agricultural Research, 56(6):395-417.

ERWIN, A.T., 1931. Anthesis and pollination of the Capsicums. Proceedings of the American Society for Horticultural Science, 28:309.

FRANCESCHETTI, U.,1972. Natural cross pollination in pepper (Capsicum annum L.). p.346-353 In L. Quagliotti and M.O. Nassi (ed.) EUCARPIA Meeting on Genetics and Breeding of Capsicum, 16-18 September 1971, Turin.

MURTHY, N.S.R. and MURTHY, B.S., 1962. Natural cross-pollination in chilli. Andhra Agricultural Journal, 9:161-165. Plant Breeding Abstracts, 3513/1963.

ODLAND, M.L. and PORTER, A.M., 1941. A study of natural crossing in pepper (Capsicum frutescens Proceedings of the American Society of Horticultural Science, 38:585-588.

TANKSLEY, S., 1984. High rates of cross-pollination in chile pepper. HortScience, 19(4):580-582.

|     | Accession  | Stigma position  |
|-----|--|--|
|     | PI 241650  | -0.55 a  |
|     | Long Fruit A   | -0.32 b  |
|     | Punjab Lal   | +0.16 c  |
|     | CH-6 Num 216   | + 0.26 c   |
|     | PI 102883  | + 0.31 c   |
|     | CA 8   | + 0.71 d   |
|     | PI 125807<br>Jawahar 218   | + 0.73 d   |
|     | PI 163201  | +0.80 d<br>+0.88 de  |
|     | MI 2   | + 1.01 e   |
|     | PI 105444  | + 1.24 f   |
|     | Gwangiu  | + 1.24 f   |
|     | KA 2   |  |
|     | KKU Cluster  | + 1.45 g<br>+ 1.64 h   |
|     | PI 138557  | +1.74 hi   |
|     | Japan # 2  | + 1.82 i   |
| - 1 | Ludhiana Long Selection  | , + 2.41 j   |
| t   | means followed by the same let<br>ifferent according to Fisher's P | ter are not signficantly<br>rotected LSD test (P=0.0<br>- value = inserted stig<br>+ value = exserted stig |

|      |  |          | Accession          | Regression equation           | (slope)<br>Prob > Itl |
|------|--|----------|--------------------|-------------------------------|-----------------------|
| 1    |  |          | CA 8               | Ŷ = -0.1002x + 4.1809         | 0.0000                |
| 4-   |  | ÷        | Punjab Lal         | Ŷ = -0.0426x + 1.6661         | 0.0016                |
| 5    |  | 1.1      | Ludhiana Long Sel. | Ŷ = 0.0719x - 0.1471          | 0.0025                |
| 3-   |  |          | KKU Cluster        | Ŷ = -0.0376x + 2.9537         | 0.0104                |
| -    | · · ·  |          | PI 105444          | Ŷ = -0.0652x + 3.5080         | 0.0121                |
| 2-   |  | A        | CH-6 NUM 216       | Ŷ = 0.0482x - 1.4023          | 0.0152                |
|      | Barris and a state of the state |          | PI 163201          | Ŷ = -0.0597 + 2.9142          | 0.0326                |
| 1-   |  |          | Japan #2           | $\hat{Y} = 0.0291x + 0.7914$  | 0.0339                |
| 7    |  |          | MI 2               | $\hat{Y} = -0.0290x + 2.0381$ | 0.0342                |
| 0-   |  | · ····   | PI 125807          | Ŷ = 0.0454x - 0.8655          | 0.0582                |
|      |  |          | Jawahar 218        | 9 = 0.0458x - 0.8882          | 0.0595                |
| -1-1 |  |          | PI 138557          | Ŷ = -0.0423x + 3.2591         | 0.0598                |
| 1    |  |          | PI 102883          | Ŷ = 0.0330x - 0.8560          | 0.0897                |
| -2-  |  |          | Gwangju            | Ŷ = 0.0296x + 0.1962          | 0.1002                |
| 1    |  |          | KA 2               | Ŷ = -0.0219x + 2.2173         | 0.2111                |
| -3-  |  | (C       | Long Fruit A       | Ŷ = -0.0264x + 0.5877         | 0.2568                |
| - +  | <u>Lilililililililililili</u>  | Liliu    | PI 241650          | Ŷ = -0.0116x - 0.1383         | 0.4524                |
| 4    | 29 31 33 35 36 38  | 40 42    | Combined model     | 9 = -0.0009x + 0.9225         | 0.8775                |
|      | Mean maximum temperat  | ure (°C) |                    |                               |                       |
|      |  |          |                    |                               |                       |

...

Figure 1. Fitted regression lines for stigma position as a function of maximum temperature during one week prior to anthesis for seventeen pepper accessions.

Capsicum and Eggplant Newsletter, 12 (1993): 47-49.

# STUDIES ON PERCENT OUTCROSSING IN 'CLOSED FLOWER' LINE 'UFBG 8209-1' K. D. A PereraO, J. M. Poulos+

°Central Agricultural Research Institute, P.O. Box 11, Peradeniya, Sri Lanka.

+Asian Vegetable Research and Development Center (AVRDC), P.O. Box 42, Shanhua, Tainan, Taiwan 74199, R.O.C.

Summary - The closed flower *(cf)* or cleistogamous pepper line 'UFBG 8209-1' has been reported as a potential - source for increasing the extent of self-pollination in pepper cultivars. This study was conducted to investigate the percentage of outcrossing in the cleistogamous line UFBG 8209-1 under field conditions at AVRDC. Four sib-lines of UFBG 8209-1 were field transplanted in alternate rows with the high anthocyanin - variety 'Lorai' which produces purple cotyledons, foliage, flowers and fruit morphological markers. The variety 'Lorai' also has pendant fruit, whereas, 'UFBG 8209-1' has upright fruits. Ten plants were randomly selected from each of the cleistogamous lines and three individual fruits from each plant, differing in harvest interval (early, mid, late season), were tagged for seed collection. Seeds obtained from these fruits were put to progeny tests and outcrosses in each seed lot were scored at the cotyledon and adult plant stage based on the various dominant morphological markers.

Results showed that the use of purple cotyledon as a genetic marker was fairly accurate for identifying outcross progenies despite low expressivity of anthocyanin at the seedling stage. Only nine of 1,541 seedlings (0.58%) had been misclassified at the seedling stage. Outcrosses based on true foliage and flower color, fruit pedicel position and plant growth habit were easier to score but required a longer growing season. Fifty percent of the progenies of two sib-lines of UFBG 8209-1 showed outcrosses while one sib- line had progenies completely absent of outcrosses. Among the progenies of 120 fruits sampled the total percent outcrossing was 2.21%. Outcrosses per progeny line varied between 0-56%, indicating that some of the flowers in the purported cleistogamous genotypes were open during pollination. Further selection and testing is underway to confirm the stability of the cleistogamous trait in the sib-family that had no outcross progenies.

Introduction - The amount of natural cross-pollination in pepper may vary depending on genotype, location and insect activity (Franceschetti, 1972; Murt~y and Murthy, 1962; Tanksley, S.D., 1984). High rates of outcrossing pose problems in assuring inbreeding and maintaining genetic purity of varieties in seed production and breeding programs. Traits that facilitate self-pollination are very useful in pepper improvement programs. One such trait is cleistogamy or the closed flower trait (gene symbol *cf*), the inheritance of which was reported as a single recessive gene in pepper line, 'UFBG 8209-1' (Subramanya, 1984). In preliminary field and screenhouse observation at AVRDC where 'UFBG 8209-1' is being used in the pepper-breeding program, it was observed that some of the flowers of this line opened partially or completely, but it was not clear whether flowers opened before or after pollination. Therefore, this study investigated the percentage of outcrossing in the cleistogamous line 'UFBG 8209-1'.

Materials and Methods - Four sib-lines of 'UFBG 8209-1'1 and the high-anthocyanin variety 'Lorai' which produces purple cotyledons, foliage, flowers and immature fruit morphological markers were sown at AVRDC on 6 September 1991. In addition to these dominant anthocyanin markers the variety 'Lorai' has growth - characteristics distinct from those of 'UFBG 8209-1' such as pendant fruits and tall plant stature with long internodes. The line 'UFBG 8209-1' produces green leaves, white colored closed petals, light . green/yellow immature fruits and upright fruits. Plants are of short stature with short internodes. Of the four sib-lines of 'UFBG 8209-1', three were derived from single plants and the other was a bulk population, -" all derived from the original accession.

The four sib-lines of 'UFBG 8209-1' were transplanted in alternate rows with 'Lorai'. There were 30 plants on each single row bed. Ten plants were randomly selected from each of the cleistogamous lines and three individual fruits from each plant, differing in time intervals to anthesis, were tagged for seed collection. Seeds obtained from these fruits were put to progeny tests and outcrossing in each seed lot was scored at the cotyledon stage B,nd confirmed at the adult plant stage based on the various domina

morphological markers. These seeds were sown on 25 June 1992 in plastic flats with seeds of 'Lorai' and the four sib-lines of 'UFBG 8209-1'for comparison,

#### Results and Discussion

Results showed that with very careful observation purple cotyledon was a fairly accurate marker for identifying the outcross progenies despite low expressivity of anthocyanin at the seedling stage. Outcrosses based on true foliage and flower color, fruit pedicel position and plant growth habit were easier to score but required a longer growing season. The space requirement was the same because plants were forced to maturity in the seedling nursery rather than transplanted to larger pots. Most of the outcrossed plants developed strong anthocyanin pigmentation along the stem and leaves, grew taller and produced purple tinted open flower petals and purple colored pendant immature fruits. Only nine of 1,541 seedlings (0.58%) had been misclassified at the seedling stage. Seven of these grew taller, produced open flowers with white petals, had pendant but light green fruits similar to the shape of 'Lorai'. These were obvious outcrosses that may have resulted from outcrossing with 'Lorai' plants that were heterozygous for the anthocyanin genes or due to the possibility of low penetrance of anthocyanin genes. The other two plants showed the anthocyanin characters described above.

Fifty percent of the progenies of two sib-lines derived from 'UFBG 8209-1-1(op)-3' and 'UFBG 8209-11(op)-7' showed outcrosses while the progenies of the entire sib4amily of 'UFBG 8209-1-1(op)-, C were completely absent of outcrosses (Table 1). Thirteen of the 120 fruits had progenies that were outcrosses (10.8%). Among the seedlings of , 120 fruits sampled the total percent outcrossing was 2.2%. Percent outcrossing per progeny line varied between 0-56%, indicating that some of the flowers in the purported cleistogamous genotypes were open during pollination (Table 2). The sib-family 'UFBG 8209-1-1 (op)-4' which did not show any outcross progenies either was strictly self -pollinating or at least its flowers were not contaminated by pollen from the variety'Lorai'. This cleistogamous line may be used as breeding material to increase the degree of self -pollination in pepper cultivars. The stability of cleistogamy in this selection will be confirmed by further testing with whole-plant seed lots, rather than with seed from few individual fruits. Different spatial arrangements of the cleistogamous plants surrounded by the high anthocyanin marker plants could also be considered.

#### References

FRANCESCHETTI, U.,1972. Natural cross pollination in pepper (<u>Capsicum annum L</u>.). p. 346-353 jn L. Quagliotti and M.O. Nassi (ed.) EUCARPIA Meeting on Genetics and Breeding of Capsicum, 16-18 September 1971, Turin.

MURTHY, N.S.R. and MURTHY, B.S., 1962. Natural cross pollination in chilli. Andhra Agricultural Journal, 9:161-165. Plant Breeding Abstradts, 3513/1963.

SUBRAMANYA, R. and OZAKI, H. Y., 1984. Inheritance of closed flower in pepper. Euphytica, 33:13-16.

TANKSLEY, S., 1984. High rates of, cross-pollination in chile pepper. HortScience, 19 (7): 580-582.

| Pedigree of sib-family  | derived among<br>Plants <sup>a</sup> | Number of out<br>derived amo |             | progenies per sib<br>family <sup>c</sup> |                            |  |
|---|--------------------------------------|------------------------------|-------------|--|----------------------------|--|
| UFBG 8209-1 -1 (op)-3<br>U FBG 8209-1 -1 (op) -4<br>UFBG 8209-1 -1 (op)-7 | 5<br>0<br>5                          | (50)<br>(0)<br>(50)          | 5<br>0<br>6 | (16-6)<br>(0)<br>(20)                    | 17(4.5)<br>0 (0)<br>9(2.2) |  |
| UFBG 8209-1-BK1(op)   | 2                                    | (20)                         | 2           | (6.7)                                    | 8(2.1)                     |  |

Table 1. Number of outcrosses derived from random sampling of cleistogamous sib-families

<sup>a</sup> random sample of 10 plants per sib-family <sup>b</sup>random sample of three fruits per plant (= 30 fruits per sib-family) <sup>c</sup>random sample of approximately 20 seedlings per fruit (= approximately 600 seedlings per family)

Table 2. Percent outcrosses among progenies derived from single fruits

| Pedigree of progeny linest     | Harvest intervaltt | Outcrosses (%) |
|--------------------------------|--------------------|----------------|
| UFBG 8209-1 -1 (op)-3-8 (op)   | 1                  | 5.3            |
| UFBG 8209-1-1(op)-3-9(op)      | 2                  | 56.3           |
| UFBG8209-1-1(op)-3-21 (op)     | 2                  | 7.7            |
| UFBG 8209-1 -1 (op)-3-24(op)   | 1                  | 29.4           |
| UFBG 8209-1 -1 (op)-3-26(op)   | 3                  | 9.1            |
| UFBG 8209-1 -1 (op)-7-1 (op)   | 2                  | 5.0            |
| UFBG 8209-1 -1 (op)-7-2(op)    | 2                  | 23.1           |
| UFBG 8209-1 -1 (op)-7-2(op)    | 3                  | 10.5           |
| U FBG 8209-1 -1 (op)-7-9(op)   | 1                  | 6.3            |
| UFBG 8209-1 -1 (op)-7-14(op)   | 1                  | 14.3           |
| UFBG 8209-1-1(op)-7-22(op)     | 3                  | 5.6            |
| UFBG 8209-1 -BK1 (op)-I 1 (op) | 1                  | 50.0           |
| UFIBG 8209-1 -BK1 (op)-27(op)  | 2                  | 5.9            |

these 13 of 120 fruits had outcross progenies (10.8%); 34 of 1541 seedlings were outcrosses (2.2%)

l = early season, 2 = mid-season, 3 = late season

Capsicum and Eggplant Newsletter, 12 (1993): 50-52.

# SELECTION OF SPICE PAPRIKA BREEDING LINES

S.Joshj P.C.Thakur, T.S,Verma and H.C.Werma

Indian Agricultural Research Institute, Regional Stations, Katrain Kullu H.P, 175 12 (IMIA).

Paprika (Capsicum annuum L.) is an important spice in the international Trade. There is great demand of paprika powder and oleoresin in Europe and USA. Ecological conditions favour the growing of spice paprika in India. The cultivation of red chilli in India is being done on commercial scale and a large part of its production is also exported. Paprika is mostly used as ground product and is also an imported basic material for producing capsicum oleoresin and has a tremendous demand for export. As yet in India there is no spice paprika -variety grown commercially. Thus the breeding of both spice and vegetable paprika *varieties was taken up at this* station since April 1988. The breeding objectives were aimed at consumers, growers and processing requirements for developing suitable varieties, Since It *is not possible* to introduce all the r4esired characters into one variety) therefore a large number of varieties well adopted to different agroclimatic conditions will have to be developed.

In the breeding programme a large number of paprika germplasm from home and abroad was collected, evaluated, and-selfed. For paprika variety development pungent and non-pungent types were- selected. Crossing was attempted successfully in the diallel sets *of both pungent* and non-pungent inbred. Isolation of male sterile lines is also in progress, which in future will be utilized to develop hybrids among the best combiners. At-present observations are given for the most desirable horticultural traits required in the paprika varieties, developed by selection using single seed descent method, The colour value of the grinded paprika was calculated as per Woodbury (1977),

Fruit characteristics and yield of the lines selected given in the tables revealed that genotype 'Kt-P1-19 is an Iceotype which borne all the desired traits important in the sweet spice paprika. Its fruit has excellent firmness, pendent habit, two locules and 68.7% availability of high coloured skin *for* processing. Field trials for its adaptability will be conducted with other chilli cultivars in different agroclimatic zones within the country; these lines are being used to develop high

coloured pungent and non-pungent varieties, Some of the selections of their crosses-are in advance stage. Its being the first achievement in order to attend paprika cultivation within the country, has tremendous potentialities of export.

| Genotypes | Fruit siz | e         | Mature Fruit | Pungency | Color Unit               |         |  |
|-----------|-----------|-----------|--------------|----------|--------------------------|---------|--|
|           | Length    | Diamenter | Yield        |          | ASTA*                    | EOA**   |  |
|           | cm        | cm        | g/ha         |          |                          |         |  |
| Kt-Pl-8   | 15.2      | 2.6       | 488.0        | Sweet    | 178.35                   | 66337.5 |  |
| Kt-Pl-18  | 18.0      | 2.7       | 509.7        | Sweet    | 174.25                   | 64812.5 |  |
| Kt-Pl-19  | 16.8      | 3.1       | 864.8        | Sweet    | 233.70                   | 86925.0 |  |
| Kt-02     | 11.0      | 2.2       | 530.6        | Mild     | 141.40                   | 52612.5 |  |
| Kt-03     | 13.0      | 1.3       | 340.4        | High     | 95.30                    | 35456.2 |  |
| Kt-04     | 15.4      | 1.4       | 354.4        | High     | 138.30                   | 51468.7 |  |
| NPKT-2    | 13.2      | 1.4       | 361.8        | Mild     | 94.30                    | 35075.0 |  |
| Agni(F1)  | 10.6      | 1.3       | 222.7        | Moderate | 136.10                   | 50630.0 |  |
| Agni(F1)  | 10.6      | 1.3       | 222.7        |          | 136.10<br>D. at 5% 21.15 |         |  |

\*ASTA = American Spice Trade Association \*\* EOA = Essential Oils Association

'Kt-Pl-19' has also been identified by the Spice Board as as Standard genotype for taking up its production commercially

| Genotypes | Fruit Weight | t       |          | Percentage R | ecovery from | n dry fruit |
|-----------|--------------|---------|----------|--------------|--------------|-------------|
|           | Fresh (g)    | Dry (g) | Drying % | Skin         | Seed         | Pedicle     |
| Kt-Pl-8   | 32.5         | 3.8     | 11.6     | 66.0         | 27.0         | 7.0         |
| Kt-Pl-18  | 48.7         | 8.6     | 17.6     | 66.6         | 27.0         | 6.4         |
| Kt-Pl-19  | 48.5         | 9.5     | 19.5     | 68.7         | 25.0         | 6.3         |
| Kt-01     | 28.5         | 2.8     | 9.8      | 68.4         | 22.1         | 9.5         |
| Kt-02     | 25.4         | 3.8     | 14.9     | 65.7         | 29.3         | 5.0         |
| Kt-03     | 18.3         | 1.7     | 9.2      | 57.2         | 30.8         | 12.0        |
| Kt-04     | 22.4         | 3.5     | 15.6     | 68.0         | 26.5         | 5.5         |

Morphological characteristics of the promising line following Joshi et. al. (1988) are as follows -

Kt Pl-18 Indeterminate, pendent bearing non-pungent fruits between ancho and to Anaheim group, tapering to a pointed tip, green turning red at maturity, productive.

Kt-Pl-\_19 Indeterminate, pendent bearingo non-pungent fruits belong to anahein group, tapering to slightly curved tip, highly productive.

Study was also carried out for number and weight of seeds, which is an urgent requirement for producing seed to ensure seed availability for commercial production. It was found that one fruit of Kt-Pl-19 gives an average 212.8 seeds weighing 3.140 9 wet and 1.495g dry, Genotype 'Kt-Pl-8' bears an average 165.8 seeds weighing 2.608g wet and 1.399g) dry seeds per fruit. The above study reveals that with an average mature fruit yield of 250-300q,/ha . gives 48q Cry fruits per hactare. This with a 66% skin recovery yields 31.6g. dry basic product for processing Into ground Paprika or oleoresin. This in. terms of economics is quite remunerative enterprise for the farmers, For a dual benefit he can also sale 7-8 q of seeds if the crop is produced in isolation for taking up next commercial crop.

Further, research on 'the development of disease resistant highly productive paprika varieties, selection of genotypes with fruits which do not loose its elasticity and remain intact while packing as most of the cultivars crack or split when picked dry, Standardization' of seed production modernization of cultural practices and drying tech. suitable is in progress, Seeds of these breeding lines can be had an request for research use\*.

# ACKNOWLEDGEMENTS

The authors are greatly indebted to Dr.T S.Raman for providing facilities in the estimation of colour value at Nuclear Research Laboratory, IARI, New Delhi.

#### REFERENCES

Joshij,S. Thakur, P.C., Verma, T,S, and Verma I H C, 1988 Germplasm resources of paprika from India(Katrrian) Capsicum Newsletter 7;,27-28,

Noodbury, E.J., 1977- Extractable colour of Capsicums and oleoresin paprika, Journal of the ACAC9 60 (1) t 1-4j

Capsicum and Eggplant Newsletter, 12 (1993): 53-54.

INHERITANCE OF EARLINESS IN RED PEPPER (Capsicum annuum L.)

Nazeer Ahmad ; M. I. Tanki ; and Gulzar A. Shah.

Division of Olericulture, S.K. University of Agricultural Sciences and Technology, Shalimar, Srinagar -191121,, India.

*Earliness which* is determined by the date of first fruit set or flower opening (Bahoo, 1961) is an important character in an *intensive and multiple cropping system and is of* particular importance in areas like Kashmir where growing seasons being short makes it necessary to develop varieties which should not only matures early but should fit well in short growing seasons and different cropping system. The present study is in this regard,

Inheritance of earliness was studied from six generations P1, P2, F1, P2 BC1 and BC2) of three intervarietal crosses viz. Shalimar Long x SPE-1 (SL x SPE-1),Shalimar Long x Selection-1 (SL x, Sel-1) SC1X SPE1.. The experiment was conducted during kharief 1989 at Vegetable Farm, S.K., University of Agricultural Sciences and Technology Shalimar, Srinagar, India. Earliness was determined by recording number of days taken from seed sowing to date of first fruit set. The generating means were analyzed following Mather and Jinks - (1971).

The F1 mean performance in all the three crosses *indicated over - dominance of* earliness over lateness. The *significant* chi-square value of simple additive-dominance model suggested the involvement of *epistatic components*. All the components in this model were significant with negative dominance *component, which* further supported dominance of early parent. *in six* parameter model, the additive component in all the crosses and dominance component in *the cross SL x Sel-1* were significant. Among interaction components, the dominance x dominance in all the crosses and additive x additive in crosses SL x SPE-1 and SL x Sel-1 were significant. The magnitude - of non-additive gene effects were however *large* in compassion to additive effects. Further in cross SL x SP E-1 the dominance and *dominance x* dominance components were reinforcing each other leading to *the* complementary *gene action* which infact has been reflected in *early* fruiting of F1 hybrids. Although genes with non-additive effects have\_been found more *important*, however significance of additive gene effects cannot be ignored. Hence under such situation recurrent *selection would be more* suitable for obtaining desirable gains. Involvement of both additive and non additive genes in the inheritance of *earliness has also* been reported by Ahmad <u>et al.(1964)</u> and Khadi (1986).

| Generation     |                               | Crosses                       |                       |  |  |
|----------------|-------------------------------|-------------------------------|-----------------------|--|--|
|                | SL x SPE-1                    | SL x Sel-1                    | SC-1 x spe-1          |  |  |
| F1             | $86.20 \pm 0.75$              | $86.20 \pm 0.75$              | $76.90 \pm 0.43$      |  |  |
| F2             | $103.53 \pm 0.46$             | $103.37 \pm 0.71$             | $103.25 \pm 0.51$     |  |  |
| F1             | $84.06 \pm 0.80$              | $83.05 \pm 0.95$              | $84.40 \pm 0.49$      |  |  |
| F2             | $99.72 \pm 0.57$              | $98.36 \pm 0.54$              | $87.83 \pm 0.52$      |  |  |
| BC1            | $91.08 \pm 0.46$              | $84.72 \pm 0.51$              | $82.73 \pm 0.50$      |  |  |
| BC2            | $101.41 \pm 0.60$             | $95.87 \pm 0.63$              | $94.54 \pm 0.54$      |  |  |
| Table 2 : Thr  | ee-parameter model m, [d] ar  | nd [h] of three crosses.      |                       |  |  |
| Parameter      |                               | Crosses                       |                       |  |  |
|                | SL x SPE-1                    | SL x Sel-1                    | SC-1 x SPE-1          |  |  |
| m              | $97.06^{**} \pm 0.39$         | $95.74^{**} \pm 0.47$         | 88.49** ± 0.30        |  |  |
| [d]            | $23.06^{**} \pm 0.15$         | $18.92^{**} \pm 0.76$         | $12.92^{**} \pm 0.30$ |  |  |
| [h]            | $-4.87^{**} \pm 0.81$         | $-5.85^{**} \pm 0.95$         | $-5.11^{**} \pm 0.57$ |  |  |
| $\chi^2$       | 2043.71**                     | 676.94**                      | 84.33**               |  |  |
| Table 3 : Six- | -parameter model m [d] [h] [i | i] [j] & [l] of three crosses |                       |  |  |
| Parameter      |                               | Crosses                       |                       |  |  |
|                | SL x SPE-1                    | SL x Sel-1                    | SC-1 x SPE-1          |  |  |
| m              | $108.76^{**} \pm 2.78$        | $127.05^{**} \pm 2.74$        | 86.85** ± 2.57        |  |  |
| [d]            | $8.66^{**} \pm 0.49$          | $8.58^{**} \pm 0.52$          | $13.17^{**} \pm 0.33$ |  |  |
| [h]            | $-11.47^{**} \pm 6.64$        | $-70.76^{**} \pm 6.72$        | $6.35 \pm 6.16$       |  |  |
| [I]            | $-13.90^{**} \pm 2.74$        | $-32.26^{**} \pm 2.69$        | $3.22 \pm 2.93$       |  |  |
| [j]            | $1.66 \pm 0.88$               | $2.57^* \pm 1.03$             | $-2.73 \pm 1.60$      |  |  |
| [1]            | $-13.23^{**} \pm 4.21$        | $26.76^{**} \pm 4.46$         | $-8.81* \pm 3.78$     |  |  |
|                | cant at 1% and 5% respective  | ly                            |                       |  |  |

Table 1 : Mean and their standard Eror for different generations of three crosses. Character-Earliness

References:

Ahmad, N (Nazeer Ahmad); Jarnail Singh and Virk, D.S. 1984. inheritance of some quantitative characters in chilli pepper (Capsicum annuum L.)

Bahoo, J. 1961. Study ot some indicators of repidity of development in red pepper.

Shorn. Vysok. Skolpnohospod. Nitre. Agron. Fak. 4 19-30.

Khadi, B.M. 1986. Genetic studies on ascorbic acid content. fruit yield, yield components and accumulation of some mineral elements in chilli. (Capsicum annuum\_L.) Mysore J.

Agril. Sci. 18 1316.

Mather, K. and Jinks, J.L. 1971. "Biometerical Genetics ". Chapman and Hall Ltd., London.

#### Capsicum and Eggplant Newsletter, 12 (1993): 55-56.

# CORRELATION STUDIES IN SWEET PEPPER (Capsicum annuum L)

P.C.Thakur

Indian Agricultural Research Institute Regional station Katrain-175129 H,T). (India)

Correlation helps in determining the association between two characters. This is helpful to form the basis of selection. It is generally due to pleotropy or gene linkage. Genetic linkage can be manipulated by hybridization and selection to obtain desired recombination's.

Correlation studies were conducted on the basis of four generations Pl. P2,Fl and F2 of eight varieties and their 28 hybrids of sweet pepper, Genotypic, phenotypic and environmental correlations were computed on single plant basis, However, the data was recorded from 10, plants for parents and F1 while 40 plants for F2 populations.

These studies indicated that generally genotypic correlation coefficients were higher than phenotypic ones (Table.I) Environmental correlation coefficient was significant only between number of fruits per plant and total yield per plant, Venkata Rao and Chhonkar (1981) reported that genotypic correlations were greater in magnitude than the phenotypic correlations in Chilli, Plant height was having positive correlations with number of branches-per plant, number of fruits per plant and yield per plant. While number of branches per plant showed similar correlations with number of fruits per plant as well as yield. Number of fruits per plant were significantly correlated with yield, Depsetre <u>et. al.</u> (1985) also found positive correlation between number of fruits per plant and total yield in pepper. A significant correlation was found between days to first harvesting and early yield. Plant height, number of branches per plant, numbers of fruits per plant being closely associated with yield per plant are *the* major components contributing towards total yield,

| Character |                         | No9of<br>Total      | No*Of          | Days to          | Early     |        |
|-----------|-------------------------|---------------------|----------------|------------------|-----------|--------|
|           |                         | branches/<br>yield/ | fruits/        | first            | Yield/    |        |
|           |                         | plant               | plant<br>plant | harvesting plant |           |        |
| Plant     | G                       | 0*757               | 0*771          | -00016           | 0,165     | -0*792 |
| height    | 1P                      | Oe715               | 0*716          | -00004           | o.167     | 0,735  |
|           | Е                       |                     | 0*279          | -0*084           | 00186     | 0,314  |
| No,tof    | G                       |                     | Oe7O9          | 09069            | 0,164     | Oo745  |
| branches  |                         |                     |                |                  |           |        |
| /plant    | F                       |                     | 0*659          | 600*007          | 0.162     |        |
|           | 0*693                   |                     |                |                  |           |        |
|           | Е                       |                     | 0,236          | 00011            | -0,142    |        |
|           | 01198                   |                     |                |                  |           |        |
| Nosof     | G                       |                     |                | -09265           | 0,0369    |        |
| 0         | 0088i"                  |                     |                | 0.040            | 000(0     |        |
| fruits    | P                       | * *                 |                | -0,,243          | 00363     |        |
| /mlomt    | 0,869 <sup>:</sup><br>E |                     |                | a a(7            | 0.204     |        |
| /plant    | е<br>0.746 <sup>з</sup> | * 1                 |                | -0,,067          | 0.304     |        |
|           | 0.740                   | .4                  |                |                  |           |        |
| Days to   | G                       |                     |                |                  | -0085e*   |        |
| Dujsto    | 0.214                   |                     |                |                  | 00020     |        |
| first     | P                       |                     |                |                  | 0, 77:i** |        |
|           | 0.207                   |                     |                |                  | - ,       |        |
| harve-,   |                         |                     |                |                  |           |        |
| sting     | Е                       |                     |                |                  | 0,052     |        |
| -         | 00144                   |                     |                |                  | -         |        |
|           |                         |                     |                |                  |           |        |

# TABLE I.Genotypic, phenotypic and environmental correlation coefficients between different characters in -\*weet,pepper

\* t \*0- significant at 5% and 1% level

# F, E FER ENC E S.

Depsetre, T., Gomez, 0 and Espinosa, J. 1985'. <u>Genetic Earameters in sweet R!p2er</u> (2iLticum annuum 1~ Capsicum Newsletter 4928

Venkata Rao, P. and Chhonkar, V,S,.(1981, <u>Correlation and path coefficient analysis in Chilli</u>. Indian J. agric. Sci.51 (2) -0857-8608 Capsicum and Eggplant Newsletter, 12 (1993): 57-58.

#### BETA-ORANGE MUTANT IN PEPPER (Capsicum annuum L.)

M.Chalukova, S.Daskalov, E.Lukarska and D.Baralieva

Institute a+ Genetics "Acad.D.Kostoff" Sofia 1113

In 1965 dry seeds of the variety Pasardzhishka kapia were irradiated with 120 Gy X-rays.In 1966 620 M2 progenies containing 25 plants were grown and mutations were selected. In 1967 in M3 progeny No 357 previously screened for chlorophyll mutation 23 plants out of 85 were found to be with orange mature fruits. All local varieties possess red mature fruits. The mutant character was confirmed in M4,M5,M6,etc.The immature fruits of the mutant are green as in the initial variety. The habitus of the mutant and the vegetation period do not differ from the initial variety.

The mutant is slightly overyielding the present check variety Kurtovska kapia (table 1). In 1991 the mutant was released as variety under the name Orangeva kapia (Orangekapia).

Biochemical investigations revealed that the orange fruits contain 2.0-2.5 time more beta- carotene (provitamin A) than the red one with practically the same amount of vitamin C,dry matter and shugar (table 2).

Applying thin layer chromatography (TLC) of SiO2and Al2O3 the pigment spectrum of mature fruits was studied (fig.1). The data indicate that the pigment spectrum of the orange and the red fruits is of the same kind - presence of betacarotene, vellow hydroxy carotenoids and red cyclopentyl ketones. The lack of most of the hydroxy carotenoids in the spectrum of the orange fruits (components 2,7,9) evidently is a result of complete transformation in other xanthophylls of the carotenoid biasynthetic pathway. Concerning the quantitative content of the different carotinoids the mutant differ significantly from the red control. The main pigment of the variety Orangeva kapia is the beta-carotene.Our data indicate recessive monogenic inheritance of the orange fruit colour. Most probably a gene has mutated that determines the hydroxylation of the beta- carotene to beta-criptoxanthin. As a result of the decreased activity of the mutated gene the fruits accumulate beta- carotene. The other stages of the carotenoid biosynthetic pathway are not changed. The lack of many of the hydroxy carotenoides in the orange fruits is indication of participation of various oxydases in the hydroxylation of the beta- carotene and the obtained xanthophylls. In this connection it is very interesting that the orange fruits are characterized with increased relative content of capsorubin (component 6 in relation to those of capsanthin ( component 5) in comparison to the red fruits. One may assume that this is a result of quick oxydation of the obtained small amounts of antheraxanthin (precursor of capsanthin)in violaxanthin (precursor of capsorubin).

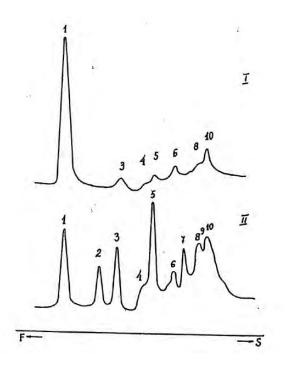


Fig.l. TLC-carotenoid spectra of orange(I) and red(II) fruits The spectra are registered with an ERY-65(Zeiss,Jena)densitometer at 430 nm. Carotenoids:1-beta-carotene;4,5,6,8,10-cyclopenthyl ketones (5-capsanthin,6-capsorubin,etc.)2,3,7,9-yellow and orange hydroxy carotenoids without epoxide groups

Table 1 Performance of the mutant variety

| Variants                           | Year |       |       | Total yield %              |
|------------------------------------|------|-------|-------|----------------------------|
|                                    |      | kg/ha |       |                            |
| Kurtovska kapia                    |      | 1983  | 31950 | 100.00                     |
| Orangeva kapia                     |      |       | 33500 | 104.85                     |
| Kurtovska kapia.<br>Orangeva kapia |      |       | 19e4  | 27450100.00<br>29500107.47 |

Table 2 Biochemical data of red an orange fruits

| Variants        | Dry matter | Vitamin C Sh | ugar Beta-carote | ene |       |
|-----------------|------------|--------------|------------------|-----|-------|
|                 | %          | mg %         |                  | %   | mg %  |
| Kurtovska kapia | 12.04      | 168.20       | 6.18             |     | 4.680 |
| Orangeva kapia  | 11.95      | 153.12       | 5.08             |     | 9.100 |

Capsicum and Eggplant Newsletter, 12 (1993): 59-62.

#### ANTHER CULTURE OF SEVERAL SWEET AND HOT PEPPER GENOTYPES

X. Qin\* and G.L. Rotino

Research Institute for Vegetable Crops, Via Paullese 28, 20075 Montanaso Lombardo, Milano, Italy

Present address: Institute of Horticulture. Academy of Liaoning Agr. Sci., Shen Yang 110161 Dong Ling Ma Guan Qiao, China.

#### Abstract

Four F 1 hybrids and 13 cultivars or breeding lines of sweet and hot pepper were grown in the greenhouse and used as anther donor genotypes. Anther culture was performed following the method described by Dumas de Vaulx <u>et al.</u> (1981) with modifications regarding the growth regulators (0-5 mg/l 2,4D and 0.5 mg/l KIN or 0.5 mg/l 2.4D and 0.5 mg/l 6-BAP). Results showed that in some case embryos were obtained only in medium containing 6-BAP. A total of 268 embryos were derived from 2937 ' <u>in vitro</u> cultured anthers of 15 genotypes and 181 mature plants were obtained from 12 genotypes. Among the regenerated androgenetic plants about an equal number of haploid and diploid plants were found.

# Introduction

In vitro anther culture of pepper (Capsicum annuum L.) is emphasized as a tool for obtaining doubled-haploid plants for practical breeding purpose, but several evidences indicates the importance of genotype for the production of haploid plants from cultured pepper anthers. Dumas de Vaulx <u>et al.</u> (1981) reported that the better response was obtained from large-fruited cultivars or from F 1 hybrids between large and small fruited cultivars.

Here we report about the effect of different growth regulator combination on the androgenetic response of several hybrid F 1 inbred cultivar and breeding lines of sweet and hot pepper.

#### Materials and Methods

Four F 1 hybrids, ( 'Yolo Wonder' x 'PM687', 'OSIR', 'ZARCO', 'BO04' tree varieties of hot pepper (P28, P32, P44) and 10 varieties or breeding lines of sweet pepper were used.

Anthers were excised from flower buds of greenhouse grown-plant when the corolla was lightly longer than the clayx, at this stage the majority of microspores were at the late mononucleate or early binucleate phase.

The basal medium C used for anther culture was that described by Dumas de Vaulx et al. (1981) with modifications regarding growth regulators (0.5 mg/ 1 2 4D and 0.5 mg/l KIN or 0.5 mg/l 2,4D and 0.6 mg/l 6-BAP). The petri dishes were incubated <u>at 2 35\*C</u> -for 8 days in the dark, then anthers were placed at 250C, 30 ) $\mu$ E m min for 4 days and finally the anthers were transferred to medium R. Two R media containing 0.1

mg/I BAP or 0.1 mg1I KIN were employed . Anther coming from C medium containing BAP or KIN were transferred, respectively, to R medium supplemented with the same cytokinin.

Embryos appeared after 2-4 weeks of culture on medium R. Well developed embryos were transferred to V 3 hormone-free medium for further development. Plantlets with normal root development were transplanted in soil under high humidity. The ploidy of the androgenetic plants was determined by counting the number of the chromosomes in root tips and the number chloroplast in guard cells.

#### **Results**

The anther donor genotypes had a strong effect on the androgenetic response. Two cultivars (P29 e P41) did not produce any embryos; two sweet and one hot pepper lines produced embryos which failed to develop into plantlets (tab. 1). A total of 181 plants were obtained from the remaining genotypes with a frequency ranging from 20 to 1.3 plant per 100 cultured anthers. Although KIN confirmed the best cytokins, it is to point out that also BAP was capable to promote the androgenetic process. In addition, two genotypes (P32 and P37) produces embryos only when cultured in BAP containing medium (tab. 1).

These results showed that genotypes and growth condition of the donor plant are important factors to take into account. Besides, the cytokinin employed may improve the responsiveness of "recalcitrant" genotypes especially when anther culture is applied for practical pepper breeding.

The number of chloroplasts in the guard cell resulted correlated with the ploidy level. Among 153 androgenetic plant analysed almost an equal proportion of haploids and diploids was found regardless of the two media used (tab. 2).

#### Reference

DUMAS DE VAULX R., CHAMBONNET D. and POCHARD E., 1981 - Culture <u>in</u> vitro d'anthires de piment <u>(Capsicum</u> annuum L.): am6lioration des taux d'obtention de plantes chez diff6rents g6notypes par des traitements a +350C. Agronomie, 1(10): 859-864.

Tab. 1 – Number of cultured anthers, number and frequency of responding anthers and regenerated ambryos and number of mature plants obtained on medium containing kinetin (KIN) or 6-benzylaminopurine (BAP) from 17 genotypes (H = hot pepper)

|           | No.  | of cult | ured | re  | espondi | ng anth | er    |     | (      | embry | os     |       | No  | . of pla | nts  |
|-----------|------|---------|------|-----|---------|---------|-------|-----|--------|-------|--------|-------|-----|----------|------|
| Genotypes |      | Anther  |      | nun | nber    | freque  | ency% |     | number |       | freque | ency% |     |          |      |
|           | KIN  | BAP     | Tot  | KIN | BAP     | KIN     | BAP   | KIN | BAP    | Tot.  | KIN    | BAP   | KIN | BAP      | Tot. |
| P17 F1    | 506  | 20      | 526  | 68  | 4       | 13.4    | 20.0  | 183 | 5      | 188   | 35.2   | 25    | 123 | 4        | 127  |
| OSIR F1   | 49   | 55      | 104  | 5   | 1       | 10.2    | 1.8   | 13  | 1      | 14    | 26.5   | 1.8   | 8   | 1        | 9    |
| Zarco F1  | 55   | 56      | 111  | 1   | 0       | 1.8     | 0     | 1   | 0      | 1     | 1.8    | 0     | 1   | 0        | 1    |
| B004 F1   | 189  | -       | 189  | 3   | 0       | 1.6     | -     | 4   | 0      | 4     | 2.1    | 0     | 2   | 0        | 2    |
| P16       | 14   | 15      | 29   | 1   | 0       | 7.0     | 0     | 2   | 0      | 2     | 14.3   | 0     | 0   | 0        | 0    |
| P28 (H.)  | 85   | 91      | 176  | 1   | 0       | 1.2     | 0     | 1   | 0      | 1     | 1.2    | 0     | 0   | 0        | 0    |
| P29       | 55   | 59      | 114  | 0   | 0       | 0       | 0     | 0   | 0      | 0     | 0      | 0     | 0   | 0        | 0    |
| P32 (H.)  | 70   | 58      | 128  | 0   | 6       | 0       | 10.3  | 0   | 6      | 6     | 0      | 10.4  | 0   | 5        | 5    |
| P34       | 59   | 5       | 64   | 3   | 0       | 5.1     | 0     | 5   | 0      | 5     | 8.5    | 0     | 3   | 0        | 3    |
| P35       | 49   | -       | 49   | 1   | 0       | 2.0     | -     | 1   | 0      | 1     | 2.0    | 0     | 1   | 0        | 1    |
| P36       | 137  | 36      | 173  | 2   | 0       | 5.6     | 0     | 4   | 0      | 4     | 2.9    | 0     | 2   | 0        | 2    |
| P37       | 74   | 69      | 143  | 0   | 1       | 0       | 1.4   | 0   | 1      | 1     | 0      | 1.5   | 0   | 0        | 0    |
| P38       | 125  | 123     | 248  | 2   | 2       | 1.6     | 1.6   | 5   | 3      | 8     | 3.7    | 2.4   | 4   | 2        | 6    |
| P39       | 109  | 127     | 236  | 2   | 0       | 1.8     | 1.6   | 2   | 0      | 2     | 1.8    | 0     | 1   | 0        | 1    |
| P40       | 175  | 131     | 306  | 4   | 0       | 2.9     | 0     | 5   | 0      | 5     | 2.9    | 0     | 4   | 0        | 4    |
| P41       | 49   | -       | 49   | 0   | 0       | 0       | 0     | 0   | 0      | 0     | 0      | 0     | 0   | 0        | 0    |
| P44 (H.)  | 175  | 117     | 292  | 13  | 8       | 7.4     | 608   | 17  | 9      | 26    | 9.7    | 7.7   | 13  | 7        | 20   |
| TOTAL     | 1975 | 962     | 2937 | 100 | 100     | 6.0     | 3.0   | 253 | 15     | 268   | 12.56  | 2.5   | 162 | 19       | 181  |

|           | Total  | Medium containing kinetin |      |       |    | Medium containing 6-Benzylaminopourine |        |      |       |    |       |
|-----------|--------|---------------------------|------|-------|----|--|--------|------|-------|----|-------|
| Genotypes | No of  | No of                     | 2n p | olant | np | olant                                  | No of  | 2n 1 | Plant | Np | olant |
|           | plants | plants                    | No   | %     | No | %                                      | plants | No   | %     | No | %     |
| P17 F1    | 102    | 98                        | 55   | 56.1  | 43 | 43.9                                   | 4      | 3    | 75    | 1  | 25    |
| P44 (H.)  | 19     | 13                        | 7    | 53.8  | 6  | 46.2                                   | 6      | 3    | 50    | 3  | 50    |
| OSIR F1   | 9      | 8                         | 3    | 37.5  | 5  | 62.5                                   | 1      | 1    | 100   | 0  | -     |
| P38       | 5      | 3                         | 0    | -     | 3  | 100                                    | 2      | 2    | 100   | 0  | -     |
| P32       | 5      | 0                         | 0    | -     | 0  | -                                      | 5      | -    | 20    | 4  | 40    |
| P40       | 4      | 4                         | 0    | -     | 4  | 100                                    | 0      | -    | -     | 0  | -     |
| P34       | 3      | 3                         | 1    | 33.3  | 2  | 66.6                                   | 0      | -    | -     | 0  | -     |
| P36       | 2      | 2                         | 0    | -     | 2  | 100                                    | 0      | -    | -     |    |       |
| B004 F1   | 2      | 2                         | 1    | 50    | 1  | 50                                     | 0      | -    | -     | 0  | -     |
| P35       | 1      | 1                         | 0    | -     | 1  | 100                                    | 0      | -    | -     | 0  | -     |
| ZARCO F1  | 1      | 1                         | 1    | 100   | 0  | -                                      | 0      | -    | -     | 0  | -     |
| TOTAL     | 153    | 135                       | 68   | 50.4  | 67 | 49.6                                   | 18     | 10   | 55.6  | 8  | 44.4  |

Tab. 2 – Ploidy level of anther-derived plants for each genotype and culture medium employed (2n = diploid plant; n = haploid plant)

Capsicum and Eggplant Newsletter, 12 (1993): 63-66.

USE OF DETACHED LEAVES AND SHOOTS FOR SCREENING PEPPER GERMPLASM FOR RESISTANCE TO MAJOR DISEASES Do-Ham Pae and Jin-Young Yoon Vegetable Breed. Div., Horticultural Experiment Station, 540 Tap-dong, Suwon 441-440 Korea

# Introduction

When evaluating breeding materials for resistance to a certain disease, usually breeders are also interested in the performance as to other traits such as yield and reaction to other major diseases. It is however difficult to evaluate the plants against other traits when conventional screening techniques are employed because susceptible plants are killed or given serious damage by the parasite inoculated. Here we report a method to use detached shoots or leaves in screening for resistance to Phytophthora rot, bacterial leaf spot, and a strain of Tobacco Mosaic Virus, which would make it possible to screen the same individual plants against multiple diseases and evaluate for other horticultural traits.

# Materials and methods

System for extending freshness of leaves or shoots. In order to maintain freshness of the detached leaves and shoots for a period of time long enough for the symptoms to develop fully, lower end of leaf pedicels and shoots were placed on silicon plugs and the plugs were placed on holes of a plastic pipe, through which tap water is flowing continuously, lined in acryl boxes.

<u>Plant materials.</u> Resistant and susceptible genotypes were chosen on the basis of the results previously obtained in our lab. or elsewhere. 'Early CalWonder(ECW)', '3-25-27' and 'Redland Sweet Sue' were chosen as the susceptible, hypersensitive, partially resistant varieties, respectively, for bacterial leaf spot disease(Hibberd 1989). In studies on the reaction to <u>Phytophthora capsici</u>, 'P1201234'(Barksdale 1984), 'CM331'(Verkmortel 1989), and 'Kimjang' were used as the resistant checks, while three other varieties were included as the susceptible checks. 'Taean' and 'Saegochu'(Kang and Choi 1976) were used as the susceptible and resistant variety to Tobacco Mosaic Virus. 'Long Fruit' and 'P1260549' were added to each category, respectively.

<u>Inoculurn preparation and inoculation methods.</u> Mixture of races 1 and 3 <u>of Xanthomonas campestris pv.</u> <u>vesicatoria were prepared at the densities of 103, 105, 108 cfu/ml and these inocula were infiltrated to intact leaves as well as to those detached and maintained in the system described above.</u>

For Phytophthora blight, 10 cm-long top shoots were used instead of leaves. The shoots were artificially wounded in advance by making two 1-cm longitudinal slit on the stem 2 cm from the bottom end with a razor blade and the wound was covered with cotton, which were previously wet with about 1.0 ml of inoculum containing 105 zoospores. The isolate (E95) of the pathogen was provided by the Agricultural Sciences Institute, Suwon, Korea. Disease

development was compared with that in the conventional screening method of drenching the inoculum at the seedling stage(Kimble and Grogan 1960).

An isolate of tomato streak strain(Kang and Choi 1976) of TMV received from the Agricultural Science Institute was multiplied on <u>Nicotiana tabaccurn L</u>. var. 'Samsun'. Virus inoculum was prepared by homogenizing 1 part of infected tobacco leaves in 5 parts of 0.1 M phosphate buffer(pH 7.0) Plants at 6-leaf stage were inoculated by gently rubbing the inoculum to the two to three middle leaves that were previously dusted with carborundum(600 mesh). From a half of the plants of both cultivar entered in the virus study, middle leaves were removed and the leaves were inoculated in the same manner as above and maintained in the flowing water as in the screening against bacterial leaf spot.

#### Results and discussions

Disease was rated based on a 0-5 scale, where 0 = no symptom; 1 = brownish lesion at the inoculation site; 2 = stem lesion extending 1-3 cm from the inoculation site; 3 = stem lesion progressed up to half of the branch or plant with wilting sign; 4 = stem lesion progressed up to the apex of the branch or plant mostly with severe wilting sign; and 5 branch or plant dead. The scores read in time course after inoculation are shown in Fig. 1.

In the conventional method, two entries, 'Dahong' and 'Putgochu', showed susceptible reaction, while the other four revealed resistant reaction. Two additional genotypes, 'S7-7' and 'Kimjang', were classified as susceptible when inoculation was made onto detached shoots. Time period from inoculation to full development of disease was shortened from 15 days of conventional soil-drenching to 7 to 11 days when detached top shoots are used for screening. Such results implies that the new method is replaceable to the conventional drenching at the seedling stage, and moreover without killing the susceptible plants. A higher selection pressure in the new method may be attributed to the possible exclusion of the host resistance associated with delayed or interrupted penetration. Age-related expression of the resistance mechanism(Hwang and Kim 1990) may, on the other hand, have affected somewhat toward narrowing the differences between the two methods.

In the genotype with vertical resistance to bacterial spot, hypersensitive reaction(Cook and Guevara 1982), was expressed, as expected, on the inoculated leaves in two days from inoculation, when the bacteria were infiltrated at the density of 108 cfu/ml to leaves detached or those on intact plant. The other two genotypes remained symptomless until two days after inoculation, but later symptom appeared and spread in similar rates. It was therefore not possible to discern these two genotypes at this density. However, at the densities of 105 and 103 cfu/mI, two resistance types showed reactions visually different from each other, and from the susceptibility in 15 and 30 days from inoculation, respectively: no symptom in the vertical resistance; mild development of spots in the partial resistance; and severer spots development in susceptible genotype(Table 1). Symptoms of partially resistant and susceptible genotypes were severer at the density of  $10^5$  than at  $10^3$  cfu/mI.

Local lesion was observed 5 days after inoculation of TMV on both leaves detached and those kept intact on the plants in resistant varieties, while no symptom appeared in the

susceptible varieties by the time(Table 2). Based on this result it may be concluded that resistant varieties can be distinguished from susceptible ones by inoculation on single leaves detached and maintained in the system described above, especially, if the resistance is simply inherited and expressed in a hypersensitive fashion as in the case shown here(Kang and Choi 1976). If leaves on intact plants were inoculated, it was possible to confirm the host susceptibility by the mosaic symptom appearing in two to three weeks after inoculation. But such confirmation was not possible, when the detached leaves were used for screening.

From the results hitherto explained, it became possible to use detached leaves or shoots for screening for two (bacterial spot and Phytophthora. rot) and some strains of another(virus complex) of the four major diseases in Korea(Kang 1989), if their freshness are maintained in the system above described. The remained one major disease, anthracnose, can also be screened with the detached fruits. It would be feasible to learn the reaction of single individual plants to multiple diseases and to evaluate them for other horticultural traits, if the detaching stage are properly chosen in order not to give a serious effect on the growth and biomass production of the plants.

#### Literature cited

Barksdale, T. H. 1984. Resistance to foliar blight and crown rot of pepper caused by <u>Phytophthora capsici</u>. Plant Disease 68:506-509.

Cook, A. A. and Y. G. Guevara. 1984. Hypersensitivity in <u>Caosicum chacoense 1 to race q of</u> the bacterial leaf spot pathogen of pepper. Plant Dis. Rptr. 59:617-619.

Hwang, B. K. and Y. J. Kim. 1990. Capsidiol production in pepper plants associated with age-related resistance to <u>Phytoghthora capsici</u>. Kor. Jour. Plant Pathol. 6:193-200.

Hibberd, A. M. 1989. Quantitative resistance to bacterial leaf spot of pepper compared in mono and polycyclic disease progress tests. Pages 213-219 in: Green, S. K., T. D. Griggs and B. T. McLean, eds. Tomato and Pepper Production in the Tropics: Integrated Management Practices. Asian Vegetable Research and Development Center, Tainan.

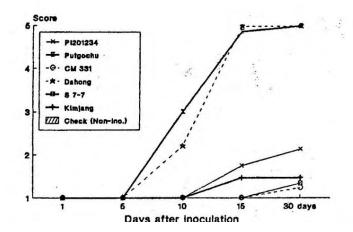
Kang, K. Y. 1989. Tomato and pepper production and research in Korea. Pages 490-503 in: Green, S. K., T. D. Griggs and B. T. McLean, eds. Tomato and Pepper Production in the Tropics: Integrated Management Practices. Asian Vegetable Research and Development Center, Tainan.

Kang, K. Y. and J. 1. Choi. 1976. Studies on the resistance of some varieties of pepper to tobacco mosaic virus. Jour. Kor. Soc. Hort. Sci. 17:60-68.

Kimble K. A. and R. G. Grogan. 1960. Resistance to Phytophthora root rot in pepper. Plant Dis. Rptr., 44:872-873.

Verkmortel, van den L. 1989. Personal communication. Bruinsma B/V, P. 0. Box 24, 2670 AA, Naaldwijk, The Netherlands.

<u>Acknowledgment</u>: Authors wish to express their sincere thanks to Dr. Hyo Duk Suh for his critical suggestions of flowing water through pipe line to prolong the freshness of detached leaves and shoots.



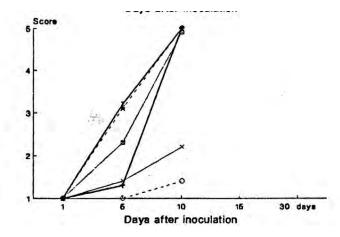


Table 1. Symptom\* development of different genotypes as reacted to X. campestris pv vesicatoria infiltrated on leaves detached and those on intact plants.

|               |                            | Inocu               | fu)                 |                     |
|---------------|----------------------------|---------------------|---------------------|---------------------|
| Leaves        | Genotype<br>(variety)      | 10 <sup>8</sup> /ml | 10 <sup>5</sup> /ml | 10 <sup>3</sup> /ml |
|               | Vertical Res.<br>(3-25-27) | +++++               | -                   | -                   |
| Detach-<br>ed | Partial Res.<br>(RSS)      | -                   | +++                 | +                   |
|               | Sus.(ECW-30R)              |                     | ++++                | +++++               |
|               | Vertical Res.              | +++++               | -                   | -                   |

(3 - 25 - 27)

| On in-<br>tact<br>plant | Partial Res.<br>(RSS)                | Č                  | +++                  | 6. |
|-------------------------|--------------------------------------|--------------------|----------------------|----|
| prane                   | Sus.(ECW-30R)                        | -                  | +++++                | ++ |
| Optimum<br>symptom      | <pre>stage for reading(DAI**)</pre>  | 2                  | 15                   | 30 |
| *                       | Symptom : non(-)<br>DAI : Days after | ) to sev<br>Inocul | ere(+++++)<br>ation. |    |

Table 2. Symptom development of different genotypes as reacted to tomato streak strain of TMV inoculated on leaves detached and those on intact plants.

Symptom developed on leaves

Fig.1. Mean scores of pepper genotypes in time course span from inoculation of Phytophthora capsaici by drenching to the seedlings (top) and by cotton-immersion on the artificial wound of the branches detached and placed on the flowing tab water (bottom).

| Variety    | Genotype    |              |                  |  |  |  |
|------------|-------------|--------------|------------------|--|--|--|
|            | known       | Detached     | on intact plants |  |  |  |
|            |             |              |                  |  |  |  |
| Saegochu   | Resistant   | Local lesion | Local lesion     |  |  |  |
| PI260549   | Resistant   | Local lesion | Local lesion     |  |  |  |
| Taean      | Susceptible | None         | None(→ Mosaic*)  |  |  |  |
| Long Fruit | Susceptible | None         | None(→ Mosaic*)  |  |  |  |
|            |             |              |                  |  |  |  |

\* Mosaic symptom was expressed in susceptible varieties 1 to 2 week later than the local lesion in the resistant varieties.

Capsicum and Eggplant Newsletter, 12 (1993): 67--68.

PRESENCE OF PVY-1-2 PATHOTYPE IN PEPPER CROPS IN SPAIN M. Luis Arteaga\*, R. Gil Ortega\* and P. Pasko+ \* S.I.A.- D.G.A., Apartado 727, 50080 Zaragoza (Spain) +Institute of Vegetables and Potato Crops, Tirana (Albania)

Potato virus Y (PVY) is one of the most frequent viruses found in field and protected pepper crops in Spain.

Based on the differential reaction on a set of known pepper cvs., PVY strains affecting peppers in France were classified into three pathotypes: PVY-0, PVY- I and PVY-1-2 (Gebre Selassie <u>et al.</u>, 1985). The varieties used to distinguish these pathotypes are: 'Yolo Wonder' -- susceptible to the three pathotypes, 'Yolo Y' - resistant to PVY-0, Florida VR2' resistant to PVY-1 and PVY-1-2 and 'Serrano Veracruz' - resistant to the three pathotypes.

In Spain PVY-0 was found as the predominant pathotype while PVY-1 had a reduced expansion (Luis Arteaga and Gil Ortega, 1986). The study and characterization of another PVY isolate found in a pepper sample from MAlaga in 1988, let us confirm also the presence of PVY-1-2 in pepper crops in Spain.

Isolates showing higher virulence than PVY-1, were also detected in USA (Cook, 1963; Zitter, 1972; Smith, 1974), Argentina and Brasil (Von Der Pahlen and Nagai, 1973) and Australia (Thomas gW., 1989), but comparative characterization of them is still to be done.

Unlike the French isolates classified as PVY-1-2, which originated either from weed species or from successive inoculations of a PVY-1 isolate on a PVY-1 resistant pepper cultivar (Gebre Selassie <u>et al.</u>, 1985), the Spanish isolate originates from a pepper field crop sample.

It is probable that the introduction of PVY-0 and PVY-1 resistant cultivars can bring up a change in the presence rate of PVY-0 pathotype in favor of PVY-1 and PVY-1-2.

# BIBLIOGRAPHY

- COOK A.A., 1963. Genetics of response in pepper to three strains of Potato Virus Y. Phytopathology, 53, 720-722.
- GEBRE SELASSIE K., MARCHOUX G., DELECOLLE B. and POCHARD E., 1985. Variabilitd naturelle des souches du virus Y de la pomme de terre dans les cultures de piment du sud-est de la France. Caract6risation et classification en pathotypes. Agronomie, 5(7), 621-630.
- LUIS ARTEAGA M. and GIL ORTEGA R., 1986. Biological characterization of PVY as isolated from pepper in Spain. VIth Meeting on Capsicum and Eggplant. Zaragoza. Spain, October 21-24, 183-188.
- SMITH P.G., 1974. Resistance to the Tobacco Etch Virus in peppers, Eucarpia Genetics and Breeding of Capsicum, Budapest, July 1-4, 1974, 127-133.

- THOMAS J.E., PERSLEY D.M., McGRATH D.J. and HIBBERD A.M., 1989. Virus diseases of tomato and pepper in Queensland and some Tomato and pepper production in the tropics, AVDRC, Taiwan, 249-259.
- VON DER PAHLEN A. and NAGAI Y.H., 1973. Resistencia del pimiento (<u>Capsicum spp.</u>) a estirpes predominantes del virus 'Y' de la papa en Buenos Aires, el N.O. argentino, y en el centro sur de Brasil. Revista de Investigaciones Agropecuarias. Serie 5, Patologia Vegetal, X, (2), 109-116.
- ZITI'ER T.A., 1972. Naturally occurring pepper virus strains in Florida. Plant Disease Reporter, Vol. 5, (7), 588-590.

Capsicum and Eggplant Newsletter, 12 (1993): 69-72.

# IDENTIFICATION AND CHARACTERIZATION OF A PEPPER VEINAL MOTTLE VIRUS STRAIN IN CAMEROON

#### R. NONO-WOMDIM\* and N. ATIBALENTJA\*\*

# INRA-Station de Pathologie V6g6tale B.P. 94 84143 Montfavet Cedex - France. \*\* Programme "Cultures Maraich~res" IRA Foumbot B.P. 465 Bafoussam-Cameroun

Pepper veinal mottle potyvirus (PVMV) is the most damaging pepper (*Capsicum spp.*) disease in West African crops (Lana and Adegbola, 1977). This virus is transmitted non persistently by at least four aphid species: *Mysus persicae, Aphis gossypii, A. craccivora* and A. spiraecola (Atiri and Dele, 1985). Since the first report identifying this virus as PVMV in Ghana (Brunt and Kenten, 1971), several strains have been described in different African countries (Fig. 1), based particularly on their biological properties (Brunt *et al,* 1978; Fauquet and Thouvenel, 1980). During a survey of virus diseases of Solanaceous and Legurninoseous crops in the Western province of Cameroon in 1990-1991, a virus disease characterized by veinbanding followed by severe mosaic, was observed on pepper plants in different farms at Foumbot, 350 Km far from the capital Yaounde. The plants were infected one-hundred percent. Therefore a study was initiated to characterize this severe virus disease. Based on the following observations, PVMV was identified as the causal agent of the pepper disease observed in the Western province of Cameroon.

# Symptoms on indicator plants

Ile indicator plants tested were Capsicum annuum cv. Yolo Wonder-, Chenopodium arnaranticolor, C. quinoa; Datura stramonium; Lycopersicon esculentum cv. Monalbo; Nicotiana benthamiana; N. clevelandii; N. glutinosa; N. tabacum cv. Xanthi nc.; Petunia hybrida; Physalis floridana an.d Solanum melongena cv. Violette de Barbentane. These plants were mechanically inoculated with different PVMV isolates from Cameroon and the PVMV type strain kindly supplied by Pr. Brunt (Glasshouse Crops Research Institute, Littlehampton-Great Britain). The plants were grown in an insect-proof glasshouse at 22-21°C. The infectivity of the isolates from Cameroon on the selected host plants was similar. Then, one isolate coined PVMV-Fbot was used in further tests. The symptoms induced by this isolate and by the PVMV type strain on the above indicator hosts are summarized in Table 1.

#### Virus purification

PVMV-Fbot was maintained in N. *benthamiana* by mechanical inoculation. Twelve to fourteen days postinoculation, apical leaves showing disease symptoms were harvested and the virus was purified as for potato virus Y (PVY) using the method of Gebre-Selassie et *al. (1985)*. The yield of purified virus was about 20 mg/kg fresh material.

#### Electron microscopy

Electron microscopy of leaf cell extracts or purified virus were negatively stained with 1% ammonium molybdate, pH 7 and were examined with a Philips CM10 electron microscope. Crude sap from infected N. *benthamiana* contained many flexuous filamentous particles as well as fragments of pinwheels plates. Purified preparations also contained flexuous particles of about 760 nm long and 12 nm wide.

#### Serology

Purified preparations were mixed with an equal volume of Freund's incomplete adjuvant and injected intramusculary into a rabbit. Eight injections of 500 ~tg/ml were performed weekly. A serum of a titre of 1/4096 in double immunodiffusion test with purified preparation (1 mg/ml) to both PVMV-Fbot and type strain was obtained and stored at -20 C after mixing with an equal volume of glycerol. In DAS ELISA, PVMV-Fbot and the type strain reacted in a similar manner. PVMV-Fbot does not react with a PVY serum neither in double immunodiffusion nor in DAS ELISA tests.

The different results so far obtained (symptoms on a host range, electron microscopy, serology...) indicated that the pepper virus isolated in Cameroon is a strain of PVMV. Electron microscopy showed that the virus particles were similar in shape and size to those described by Brunt and Kenten (197 1). PVMV-Fbot and PVMV type strain caused very similar symptoms although some differences were noted on certain hosts. PVMV-Fbot is serologically related to PVMV type strain. In Nigeria, Ladipo and Roberts (1979) reported a strain of PVMV from tobacco, which showed some differences with the type strain of PVMV. These authors, as Brunt et al (1978) have indicated before, suggest that there may be a wide range of PVMV strains in West Africa and that these may fall into groups on the basis of their host ranges and serological properties. Owing to the host range

and serological reactions, PVMV-Fbot seems to be more closely related to the type strain (from Ghana) than to the Nigeria strain of PVMV previously described.

Because the damages induced by PVMV in pepper and other crops are very important, Brunt *et al.* (1978), have suggested the use of immune or tolerant cultivars may be the best way to control this virus. Indeed, a few years ago, certain lines of pepper were reported in our research center by Gebre-Selassie *et al* (1986) to be resistant to PVMV. In order to combat this severe disease, it will be very interesting to test these pepper lines in the different Africa countries in which PVMV occurs.

The authors wish to thank Drs K. Gebre-Selassie, H. Lot and G. Marchoux for helpful discussions during this study.

# References

Atiri G. 1. and Dele H. W., 1985. Pepper veinal mottle virus infection, host reaction, yield and aphid transmission in pepper plants. *Trop. Agric. Trin. 62*, 190-192.

Brunt A. A. and Kenten R. H., 1971. Pepper veinal mottle virus - a new member of the potato virus Y group from pepper (*Capsicum annuum L.* and C. *frutescens L.*) in Ghana. *Ann. Appl. Biol.* 69, 235-243.

Brunt A. A., Kenten R. H. and Phillips S., 1978. S ymptornatologic ally distinct strains of pepper veinal mottle virus from four West African solanaceous crops. *Ann. Appl. Biol.* 88, 115119.

Fauquet C. and Thouvenel J.C., 1980. Viral Diseases of Crop Plants in Ivory Coast, ORSTOM, 128 pp.

Gebirew\$elassie K., Marchoux G., Delecolle B. and Pochard E., 1985. Variabilit6 naturelle des souches du virus Y de la pornme de terre dans les cultures de piment du Sud-Est de la France. Caract6risation et classification en pathotypes. *Agronomie 5, 621-630*.

Gebre-Selassie K., Pochard E., Marchoux G. and Thouvenel J.C., 1986. New sources of resistance to pepper veinal mottle virus in pepper breeding lines. VIth *EUCARPIA meeting on genetics and breeding on Capsicum and Eggplant*, October 21-24, pp 189-192. Zaragoza-Spain.

Ladipo J. L. and Roberts L M., 1979. Occurence of PVMV in tobacco in Nigeria. *Plant Dis. Reptr.* 63, 161-165.

Lana A. F. and Adegbola M. O. K., 1977. Important virus diseases in West African crops. *Rev. Plant Pathol.* 56, 849-868.

 Table 1: Reactions of pepper veinal mottle (PVN14V) strains on selected indicator plant species.

PV?vlV strains

| Indicator plant<br>Capsicwn annuum cv. Yolo Wonder | PV,%IV-Fbot | PVMV type strain |  |  |  |  |  |
|--|-------------|------------------|--|--|--|--|--|
| Chenopo&wn amaranticolor                           |             |                  |  |  |  |  |  |
| Chenopodium quinoa                                 |             |                  |  |  |  |  |  |
| Dauira straswniwn                                  |             |                  |  |  |  |  |  |
| Lycopersicon esculenrum cv. Nlonalbo               |             |                  |  |  |  |  |  |
| Nicodana bentharniana                              |             |                  |  |  |  |  |  |
| Nicoriana clevelan&i                               |             |                  |  |  |  |  |  |
| Nicodana gludnos                                   |             |                  |  |  |  |  |  |
| Nicotiana rabacwn cv. Xanthi nc                    |             |                  |  |  |  |  |  |
| Pewia hybrida                                      |             |                  |  |  |  |  |  |
| Physaftsfloridana                                  |             |                  |  |  |  |  |  |
| Solanwn melongena                                  |             |                  |  |  |  |  |  |

a In each instance, the reaction of the inoculated leaves is shown on the left and the systemic reaction (noninoculated leaves) on the right. - = no symptoms observed, VB-Mo = veinbanding followed by mottle, 11 = local lesions, IM = mosaic, M-N = mosaic followed by necrosis, Chl chlorosis, VC-M = veinclearing followed by mosaic, RS = ringspot b no systemic infection detected by infectivity tests on a susceptible indicator host.

Figure 1: Incidence of pepper veinal mottle virus in Africa: <sup>v</sup>countries in which the virus is reported.



Capsicum and Eggplant Newsletter, 12 (1993): 73-74.

# IDENTIFICATION OF VIRUS ISOLATES AND OF TOBACCO ETCH VIRUS (TEV) PATHOTYPES INFECTING GREEN PEPPER IN CAUJERI VALL6 (GUANTANAMO, CUBA)

T. Depestre\*, A. Palloix+, Vidalina CamIno0 and K. Gebre Selassie\*.

0 "Lillana Dimitrova" Horticultural Research Institute, Carr. QuIvIcan, km 33 1/2, La Salud. La Habana, Cuba.

+Vegetable Breeding Station and \*Plant Pathology Station, INRA, BP 94, 84143 Montfavet Cddex, France.

Tobacco etch virus (TEV) was reported in Cuba as one of the most important viral diseases in green pepper *Capsicum annuum* (Fernandez 1976, 1977). Main symtoms of the disease are dwarfing when young plants are infected, mosaic with leaf deformation, mid rib shortening with leaf blade and edge wrinkling and small leaves lacking in bilateral symetry. Fruits are scarce, small and misshapen with dark green stripes. In infected fields, both yield and commercial quality are hardly affected. This disease is naturally spread by Aphids, but can be artificially inoculated by mechanical means. In fields, TEV remains in weeds as *Datura stramonium, Portulaca oleracea, Cassia* tora among others.

Literature reports several TEV pathotypes : the common strain (TEV-C) infects Yolo Wonder but not Florida VR2, other virulent strains can infect Florida VF12 but not Avelar, and more virulent pathotypes can infect all these cultivars, (Greenleaf 1986). The TEV pathotypes from Cuba remain unknown up to date.

At Cauieri valley, Guahtanamo, pepper is traditionnally planted out of season, taking advantage of the local altitude. During the 1991 summer, fields planted with "Espanol" pepper became infected by a very aggressive viral disease, which symtoms looked like those of TEV. In order to determine the causal agent, four isolates (CALI I to CAI-14) were obtained from diseased plant samples and differential hosts including pepper (Yolo Wonder), *Lycopersicum esculentum, Datura stramonium, fficoliana tabaccum* (Xanthi), *Chenopodium arnaranticolor, Vigna unguiculata* and Cucumber were inoculated. Mosaic symptoms, characteritic for TEV were observed in *D. stramonium* for all the tour isolates. One isolate (CALI 3) also produced local lesions in V. *unguiculata* and mosaic in *cucumber*, indicating the presence of CMV. Presence of TEV in the four isolates and of CMV + TEV in CAU 3 was then confirmed with serological DAS-ELISA tests.

In order to determine the TEV pathotypes, the isolates were reextracted from the Datura and inoculated to three pepper varieties (Yolo Wonder, Forida VR2 and Avelar). Results are shown in table 1. Symptoms appeared 10 to 13 days after inoculation in Yolo Wonder and Florida VR2. 3 to 4 weeks after inoculation in Avelar.

From these results. it is concluded that highly virulent pathotypes of TEV (infecting Florida and Avelar) are present in the Caujeri valley. CAU 4 isolate produced the most severe symptoms in all the pepper varieties and it was chosen for- screening purposes. Additionnal work is in progress in order to obtain resistant varieties to that pathotype.

<u>Table I</u>: Determination of TEV pathotypes isolated in Caujeri valley, Cuba. (Number of plants with mosaic symptoms / number of inoculated plants)

| PEPPER VARIETY |       | TEVIS | OLATE |       |
|----------------|-------|-------|-------|-------|
|                | CAU1  | CAU2  | CAL13 | CAU4  |
| Yolo Wonder    | 17/17 | 19/19 | 19/19 | 16/16 |
| Florida VR2    | 16/16 | 16/16 | 17/17 | 17/17 |
| Avelar         | 15/17 | 17/17 | 15/18 | 19/19 |

### REFERENCES

- Fernandez T. 1976. Aislamiento y purificacion del virus del grabado del tabaco (Tobacco etch virus) a partir cle pimiento *(Capsicum annuum* L.) y de tomate *(Lycopersicon esculentum* Mill.). CNIC. Serie Biologica.
- Fernandez T. 1977. Resultados obteniclos en el trabajo de diagnostica de enfermedades virales, fungosas y bacterianas mas importantes que se presentaron en las areas de produccion en diferentes provincias, en pimiento y tomate. (Archivo).
- Greenleaf W.H. 1986. Pepper breeding. In "Breeding vegetable crops", Basett M.J. Ed., AVI Publiscing Company Inc., Wesport, Connecticut, 67-133.

### Capsicum and Eggplant Newsletter, 12 (1993): 75.

# NATURAL OCCURRENCE OF TWO TOSPOVIRUS SPECIES INFECTING CAPSICUM SPP. IN BRAZIL.

### L.S. Boiteux; T. Nagata; A. N. Dusi & A.C. de Avila.

Centro Nacional de Pesquisa de Hortaligas (CNPH)/EMBRAPA. CP 0218, 70359-970 Brasilia (DF), Brazil.

Tomato spotted wilt virus (TSWV) has been reported as the causal agent of one of the most economically destructive viral diseases of Capsicum spp. in Brazil. Crop losses ranging between 49-69% have been reported in sweet-pepper due to TSWV infection (Cupertino et aL, 1984). A recent taxonomic review (Cle Avila et al., 1993) has indicated that TSWV is not a sole member of the genus Tospovirus as initially proposed. Three additional viral species denoted as tomato chlorotic spot virus (TCSV), 'groundnut ring spot virus (GRSV) and Impatiens necrotic spot virus (INSV) were proposed based on their divergence of the nucleocapsid protein encoded by the small (S)-RNA. Because this taxonomic arrangement has only recently blossomed, no information's are available about natural occurrence of those tospoviruses on Capsicum spp. In the present study, we report a serological identification of two Tospovirus species as causal agents of the 'spotted wilt disease' of Capsicum spp. in Brazil.

Capsicum spp. plants showing characteristic 'spotted wilt'symptoms (chlorosis and necrosis of the new growth; necrotic, often concentric lesions on leaves, stems and fruits; and an overall plant stunting) were collected from two different geographical regions of Brazil (Federal District and Santa Catarina State). The isolates were analyzed in a double antibody sandwich ELISA (DAS-ELISA) essentially as described by Clark & Adams (1977) against four Tospovirus species (TSWV, TCSV, GRSV and INSV) antisera.

Our results strongly indicated that the 'spotted wilt' of Capsicum spp. is a complex disease under Brazilian conditions. Apart of the previously reported TSWV (Kitajima,1986), TCSV was also identified as natural pathogen of Capsicum spp. TCSV was mainly detected in Santa Catarina State and TSWV in the Federal District. GRSV and INSV were not detected infecting Capsicum spp. The tospovirus distribution in different geographical regions may suggest that different thrips species are involved in the dissemination of these viruses. A representative nation-wide survey of tospoviruses occurring in Brazil is now underway. The main concern of several Capsicum spp. breeding programmes is to incorporate a stable and durable type of resistance to the 'spotted wilt disease'. The genotypic variability present in the genus Tospovirus must be considered by those breeding programmes to avoid selection of virusspecific resistant lines.

### REFERENCES:

CLARK, M.F. & ADAMS, AX (1977). Characteristics of the microplate method of enzyme linked immunosorbent assay for detection of plant viruses. J. Gen. Virol. 34: 475-483.

CUPERTINO, F.P., LIN, M.T. & MUNOZ, J.O. (1984).Perdas na produgao do pimentao induzidas pelo virus de vira-cabega do tomateiro. Fitopatol. bras. 9: 397.

DE AVILA, A. C., DE HAAN, P., KORMELINK, R., RESENDE, R.O., GOLDBACH, R.W. & PETERS, D. (1993). Classification of tospoviruses based on phylogeny of nucleoprotein gene sequences. J. Gen. Virol. 74 (in press).

KITAJIMA, E.W. (1986). Lista de publicagoes sobre viroses e enfermidades correlatas de plantas no Brasil (1911-1985). Fitopatol. bras. (Suplemento especial).

Capsicum and Eggplant Newsletter, 12 (1993): 76.

# *CAPSICUM CHINENSE* PI 159236: A SOURCE OF RESISTANCE TO *PHYTOPHTHORA CAPSICI* AND TOMATO SPOTTED WILT VIRUS (TSWV).

### L.S. BOITEUX1, F.P. CUPERTIN02 & F.J.B. REIFSCHNEIDER1

1National Center for Vegetable Crops Research (CNPH) - EMBRAPA. CP 0218, 70359-970 Brasflia (DF), BRAZIL2 ; 4 Departamento de Fitopatologia, Universidade de Brasilia (UnB), CEP 70919, Brasflia (DF), BRAZIL.

*Phytophthora capsici* and tomato spotted wilt virus (TSWV) are among the most important pathogens of Capsicum spp. in Brazil. Sources combining resistance for TSWV and P. capsici are still not available. CNPH/EMBRAPA and UnB have conducted a breeding programme searching for sources of multiple disease resistance in Capsicum spp..

Fifty accessions of Capsicum spp. were evaluated for resistance to one isolate of *Phytopthora* capsici as described by Reifschneider *et aL* (1992). The same collection was mechanically inoculated with a TSWV isolate obtained from naturally infected *Capsicum annuum* plants in the Brasilia (DF) area. The isolate was maintained in *Nicotiana rustica* plants. Inoculation was made by griding leaves of N. *rustica* in 0.1M potassium phosphate buffer (pH 7.0) containing 0.01M sodium sulfite and by rubbing the extracts on leaves of 25 days-old Capsicum spp. plants (Cupertino *et af.*, 1988). Plants were reinoculated 1 week later to ensure infection. Plants were scored visually for TSWV symptoms up to 8 weeks after inoculation.

Only C. *chinense PI* 159236 line was found to be resistant to both pathogens. Inheritance studies are being conducted to determine the genetic basis of the resistance to P. capsici and TSWV presented by this line.

### REFERENCES:

CUPERTINO, F.P., REIFSCHNEIDER, F.J.13. & BATISTA, M.F. (1988). Avaliagao da reagao de populaq6es de Capsicum aos virus Y da batata e vira-cabega do tomateiro. Fitopatologia brasileira, 13: 148.

REIFSCHNEIDER, F.J.6., BOITEUX, L.S., DELLA VECHIA, P.T., POULOS, J.M. & KURODA, N. (1992). Inheritance of adult-plant resistance to *Phytophthora capsici* in pepper. Euphytica 62: 45-49.

Capsicum and Eggplant Newsletter, 12 (1993): 77-78.

# SCREENING SWEET PEPPER ACCESSIONS FOR RESISTANCE TO BACTERIAL WILT

H. Matsunaga, Y. Sakata and S. Monma

National Research Institute of Vegetable, Ornamental Plants and Tea (NIVOT). Ano, Age, MIE 514-23, Japan

Bacterial wilt of pepper is an Important disease in Japan. However, there are a few reports concerned with this disease. This report identifies resistant varieties to bacterial wilt in sweet pepper.

Seventy-four accessions of sweet pepper and 7 accessions of chile pepper Including 'Pant C-l' and 'White Khandarl' were used In this study.

'Pant C-l' and 'White Khandarl' were reported as resistant to bacterial wilt by Peter et al. (1984).

'Nine seedlings per accessions were transplanted to an infested field of <u>Pseudomonas solanacearum at NIVOT</u>. In order to ensure the incidence of the disease, an inoculum suspension of <u>P. solanacearum (isolated from a diseased plant in this field) was</u> poured Into the soil at the base of each plant with root wounding.

For the evaluation of resistance, each plant was scored for bacterial wilt symptoms at 4 weeks and 8 weeks after Inoculation. The scale of resistance ranged from 0 to 4 where: 0= no symptoms; 1= wilting of few leaves; 2= wilting of almost all leaves; 3= wilting of all leaves; and 4= death.

All the plants of 33 accessions including 'Pimiento' and 'California Wonder' wilted 4 weeks after inoculation. These accessions were regarded as susceptible. At 8 weeks after inoculation the disease indices of 14 accessions including commercial varieties were 0, and the accessions were regarded as resistant. The disease indices of 12 accessions were lower than 2, these were regarded as moderately resistant (Table 1). Twenty-three accessions among these 26 accessions were Japanese varieties. Fruit shape of 15 varieties was bell and of the others was elongate. 'Mie Midori' is assumed to be the origin of bacterial wilt resistance. In bell type varieties since almost all of the resistant varieties of bell type were derived from this variety.

Although ' Pant C-1 ' was reported as resistant to bacterial wilt, It was susceptible in this study.

### REFERENCE

Peter, K. V., Goth, R. W. and Webb, R. E. 1984. Indian hot peppers as new sources of resistance to bacterial wilt, <u>Phytophthora</u> root rot, and root-knot nematode. HortScience. 19(2): 277-278.

| Table 1. Resistan      |                              |              |            |               |                         |               |                 |        |         |
|------------------------|------------------------------|--------------|------------|---------------|-------------------------|---------------|-----------------|--------|---------|
|                        | 4 weeks after 8 weeks after  |              |            |               |                         | 4 weeks       | after           | 8      |         |
|                        | weeks a                      | ıfter        |            |               |                         |               |                 |        |         |
|                        | <ul> <li>inoculat</li> </ul> | tion         | inocu      | ulation       |                         | inocula       | tion            | inoc   | ulation |
| variety                | wilted dis                   | sease        | wilted dis | sease variety |                         | wilted dis    | sease           | wilted | disease |
| or                     | plant'                       | inde0        | plant      | index         | or                      | plant         | index           |        |         |
|                        | plant                        | index        | -          |               |                         | -             |                 |        |         |
| strain                 | M                            |              | W          |               | s t rain                | М             |                 | W      |         |
| (Bell type Japanes     | e sweet pepper               | r varieties) |            |               | (Elongate type Japane   | ese sweet per | oper varieties) |        |         |
| Kyo Nami               | 0.0                          | 0.00         | 0.0        | 0.00          | Shishito                | 0.0           | 0.00            |        |         |
| <b>J</b>               | 0.0                          | 0.00         |            |               |                         |               |                 |        |         |
| Nishi Midori           | 0.0                          | 0.00         | 0.0        | 0.00          | Pikkoro Shishito        | 0.0           | 0.00            |        |         |
|                        | 0.0                          | 0.00         | 0.0        | 0.00          |                         | 0.0           | 0.00            |        |         |
| Shimousa 2             | 0.0                          | 0.00         | 0.0        | 0,00          | Nakagawa Shishito       | 0.0           | 0.00            |        |         |
| Sillillousa 2          | 0.0                          | 0~00         | 0.0        | 0,00          | Nakagawa Silisilito     | 0.0           | 0.00            |        |         |
| Shinsakigake 2         | 0.0                          | 0.00         | 0.0        | 0.00          | Tokyo Sennari 2         | 0.0           | 0.00            |        |         |
| Simisakigake 2         | 0.0                          | 0.00         | 0.0        | 0.00          | Tokyo Sennari 2         | 0.0           | 0.00            |        |         |
| Mis Midaui             |                              |              | 0.0        | 0.00          | Englissi Assesses       | 0.0           | 0.00            |        |         |
| Mie Midori             | 0.0                          | 0.00         | 0.0        | 0.00          | Fushimi Amanaga         | 0.0           | 0.00            |        |         |
| T                      | 0.0                          | 0.00         | 0.0        | 0.00          |                         | 0.0           | 0.00            | 0.0    | 0.00    |
| Ise                    | 0.0                          | 0.00         | 0.0        | 0.00          | Sapporo Onaga Nanba     |               | 0.00            | 0.0    | 0.00    |
| Akashi                 | 0.0                          | 0.00         | 0.0        | 0.00          | Suiko Shishito          | 11.1          | 0.22            | 11.1   | 0.44    |
| Ishii Midori           | 0.0                          | 0.00         | 11.1       | 0.11          | Genki-Amanaga           | 0.0 (         | 0.00 100.0      |        |         |
| 1.44                   |                              |              |            |               |                         |               |                 |        |         |
| Shinsakigake           | 0.0                          | 0.00         | 11.1       | 0.33          | (Sweet pepper except    | Chinese and   | Japanese varie  | ties)  |         |
| Harusen                | 0.0                          | 0.00         | 33.3       | 0.44          | Rio Grande Giant        | 11.1          | 0.22            | 77.8   | 2.22    |
| Akino                  | 0.0                          | 0.00         | 33.3       | 0.78          | Antibois                | 55.6          | 1.44            | 100.0  | 3.78    |
| Tosa Green A           | 0.0                          | 0.00         | 44.4       | 1.44          | Ruby King               | 66.7          | 1.33            | 88.9   | 3.78    |
| Shosuke                | 33.3                         | 0.89         | 44.4       | 1.56          | Chinese Giant           | 100.0         | 2.56            | 100.0  | 3.89    |
| Kyo Midori             | 0.0                          | 0.00         | 66.7       | 1.67          | Agronomico 10           | 77.8          | 1.89            | 100.0  | 4.00    |
| Tosa Hime              | 22.2                         | 0.56         | 55.6       | 1.78          | LS3760                  | 77.8          | 2.11            | 100.0  | 4.00    |
| Green 100              | 22.2                         | 0~22         | 88.9       | 2.33          | LSIU0                   | 88.9          | 2.11            | 100.0  | 4.00    |
| Nishiki                | 33.3                         | 0.44         | 88.9       | 3.00          | Yolo Wonder             | 88,9          | 3.11            | 100.0  | 4.00    |
| Original               | 33.3                         | 0.67         | 100.0      | 3.22          | No.10                   | 100.0         | 2.44            | 100.0  | 4.00    |
| Hijir;                 | 33.3                         | 0.67         | 88.9       | 3.22          | Gigante Vermelho        | 100.0         | 2.78            | 100.0  | 4.00    |
| Chihaya                | 66.7                         | 1.56         | 100.0      | 3.67          | Galben Superior         | 100.0         | 3.22            | 100.0  | 4.00    |
| -                      |                              |              |            |               | 1                       |               |                 |        |         |
| Suigyoku 2             | 77.8                         | 1.78         | 100.0      | 3.78          | Pinomorko Chile         | 100.0         | 3.89            | 100.0  | 4.00    |
| Green 300              | 33.3                         | 0.44         | 100.0      | 3.89          | California Wonder       | 100.0         | 3.89            | 100.0  | 4.00    |
| New Face               | 44.4                         | 1.11         | 100.0      | 4.00          | LS2187                  | 100.0         | 3.89            | 100.0  | 4.00    |
| Kagura                 | 77.8                         | 2,78         | 100.0      | 4.00          | Pimiento                | 100.0         | 4.00            | 100.0  | 4.00    |
| Ryokuou                | 77.8                         | 2.78         | 100.0      | 4.00          | Earliest-Red-Sweet-10   | 0.0 4.0       | 0 100.0         |        |         |
| 4.00                   |                              |              |            |               |                         |               |                 |        |         |
| Saitama                | 88.9                         | 3.00         | 100.0      | 4.00          | (Chinese sweet pepper   |               |                 |        |         |
| Daiou                  | 88.9                         | 3.33         | 100.0      | 4.00          | Chen Q;ao Qie Men       | 0.0           | 0.00            | 44.4   | 1.00    |
| Mansaku                | 100.0                        | 2.67         | 100.0      | 4.00          | Fong bang Qie Men       | 11.1          | 0.11            | 55.6   | 1.44    |
| Chigusa                | 100.0                        | 2.89         | 100.0      | 4.00          | Zhong Jiao 2            | 66.7          | 1.33            | 88.9   | 3.00    |
| Wase Uwamuki           | 100.0                        | 2.89         | 100.0      | 4.00          | Jiao Pei 3              | 55.6          | 0.88            | 100.0  | 3.33    |
| Heian Elko             | 100.0                        | 3.00         | 100.0      | 4.00          | Ying Kolu Qie Men       | 100.0         | 3.11            | 100.0  | 4.00    |
| Bell Homare            | 100.0                        | 3.67         | 100.0      | 4.00          | Qie Men                 | 100.0         | 3.33            | 100.0  | 4.00    |
| Gokuwase Ojishi        | 100.0                        | 3.78         | 100.0      | 4.00          | Tong Fong 17            | 100.0         | 3.78            | 100.0  | 4.00    |
| Ace                    | i0o. 0                       | 3.89         | 100.0      | 4.00          | Oing-Jiao 100           |               |                 |        |         |
| 00                     | 100. 0                       | 5.07         | 100.0      | 1. 00         |                         | 5. 0          | 100.0           | ••     |         |
| Myojo                  | 100.0                        | 3.89         | 100.0      | 4.00          | (Chile pepper varieties | )             |                 |        |         |
| Ryokuko Wase           | 100.0                        | 3.89         | 100.0      | 4.00          | NuMex Sunset            | 100.0         | 3.89            |        |         |
| Kyokuko wase           |                              |              | 100.0      | 4~00          | Numex Sunset            | 100.0         | 5.69            |        |         |
|                        | 100.0                        | 4.00         | 100.0      | 1.00          | NING L ED 1             | 100.0         | 4.00            |        |         |
| New Ace                | 100.0                        | 4.00         | 100.0      | 4.00          | NuMex Joe E.Parker      | 100.0         | 4.00            |        |         |
| a                      | 100.0                        | 4.00         | 100.0      |               |                         | 100.0         |                 |        |         |
| Satsuki                | 100.0                        | 4.00         | 100.0      | 4.00          | 1 NuMex Sunrise         | 100.0         | 4.00            |        |         |
|                        | 100.0                        | 4.00         |            |               |                         |               |                 |        |         |
| Sakigake               | 100.0                        | 4.00         | 100.0      | 4.00          | NuMex 6-4               | 100.0         | 4.00            |        |         |
|                        | 100.0                        | 4.00         |            |               |                         |               |                 |        |         |
| Ishii                  | 100.0                        | 4.00         | 100.0      | 4.00          | Pasilla                 | 100.0         | 4.00            |        |         |
|                        | 100.0                        | 4.00         |            |               |                         |               |                 |        |         |
| Takakura Gokuwas       | e 100.0                      | 4.00         | 100.0      | 4.00          | Pant C-1                | 44.4          | 1.00            | 77.8   | 3.11    |
| Gokuwase Shuryok       | u 100.0                      | 4.00         | 100.0      | 4.00          | White Khandari          | 0.0           | 0.00            | 0.0    | 0.00    |
| r nercentage of wilted |                              |              |            |               |                         |               |                 |        |         |

### Table 1. Resistance to bacterial wilt in pepper.

z: percentage of wilted plant Y: rated on a 0(no symptoms) to 4(death) scale

Capsicum and Eggplant Newsletter, 12 (1993): 79-80.

REACTION OF Capsicum spp. FRUITS TO Colletotrichum g1deosporidides.

G.P. Henz, L.S. Boiteux and Mirtes F. Lima National Center for Vegetable Crop Research (CN PH)/EM B RAPA C.Postal 0218, 70359-970 Brasilia-DF, Brazil

Anthracnose is one of the most common and destructive diseases of sweet pepper in Brazil. The pathogen attacks fruits in the field and during the postharvest period, which varies from 2 to 7 days. Almost all Brazilian cultivars have in their genetic background a high contribution of the cv. Cascadura, which is highly susceptible to C. *gloeosporioides*. Despite the importance of anthracnose, none of the national breeding programmes have focusect primarily on this disease. The aim of this experiment was to identify sources of resistance to anthracnose.

Fifty-two lines of Capsicum spp. were grown under field conditions in Brasilia-DF and fruits harvested at the ripe stage. Twenty fruits per genotype were washed in tap water and superficially disinfested with a 70% alcohol solution . Fruits were inoculated by puncturing their surface once with a ten-pinned inoculator and a 15 kI droplet of inoculum (2.5 x 104 conidia/ml) placed in the injured area. The inoculated fruits were kept at 25 C and 100% RH inside covered plastic boxes, in a completely randomized design. Evaluation was done 4 days after, based on the average diameter of the lesions. Cluster analysis was used to separate the lines into 3 groups (resistant, intermediate and susceptible). Th irteen out the 52 lines evaluated were considered as resistant; 18 as intermediate and 31 as susceptible. Brazilian cultivars Agronomico 10G and Cascadura Ikeda, very popular among growers, were considered as susceptible to anthracnose (Table 1). Brazilian cvs. Agronomico 10G and Cascadura Ikeda, very popular among growers, were rated as susceptible. Later, five selected genotypes (AVRDC 13, AVRDC 16, CNPH 2689, CNPH 2727 and CNPH 2682) were evaluated at two different fruit ripening stages (green- and red-ripe). At the green ripe stage, the fruits of all the five genotypes were highly resistant, while at the red-ripe stage the genotype CNPH 2689 was susceptible and the other 4 were considered as partly resistant (lesion diameter ranging from 0.56 to 0.96 cm).

| Genotype  | Lesion<br>Reaction* | Reaction* | Genotype    | Lesion   |   |
|-----------|---------------------|-----------|-------------|----------|---|
|           | diameter            |           |             | diameter |   |
|           | (mm)                |           |             | (mm)     |   |
|           | C 0.11              | D         | CNIDIL 2010 | 1.07     | G |
| CNPH 268  |                     | R         | CNPH 2810   | 1.27     | S |
| AVRDC 17  |                     | R         | AVRDC 19    | 1.29     | S |
| AVRDC 15  |                     | R         | CNPH 2809   | 1.30     | S |
| AVRDC 24  |                     | R         | AVRIDC 26   | 1.31     | S |
| CNPH 272  |                     | R         | AVRIDC 18   | 1.34     | S |
| AVRDC 16  |                     | R         | PI 201234   | 1.35     | S |
| CNPH 2682 |                     | R         | AVRDC 3     | 1.37     | S |
| AVRDC 2   | 0.28                | R         | ESPUERA G.  | 1.51     | S |
| CNPH 273  |                     | R         | CNPH-3      | 1.51     | S |
| CNPH 267  | 9 0.30              | R         | 1-16        | 1.53     | S |
| AVRIDC 1  | 3 0.33              | R         | CNPH 2806   | 1.59     | S |
| AVRIDC 9  | 0.33                | R         | AGRONOMICO  | 1.63     | S |
| AVRDC 15  | 5 0.34              | R         | 1-7         | 1.63     | S |
| AVRDC 27  | 7 0.47              | 1         | 1-17        | 1.67     | S |
| AVRDC 28  | 3 0.55              | 1         | CNPH 2805   | 1.67     | S |
| AVRDC 1   | 0.58                | 1         | CASCADURAI. | 1.68     | S |
| SERRANO   | 0.65                | 1         | CNPH 2808   | 1.69     | S |
| AVRDC 29  | 0.67                | 1         | AVRIDC 25   | 1.70     | S |
| CNPH 268  | 9 0.70              | 1         | PI 201232   | 1.70     | S |
| AVRDC10   | 0.80                | 1         | CNPH 2807   | 1.76     | S |
| AVRDC 20  | 0.93                | 1         | CNPH196     | 1.68     | S |
| 1-15      | 1.11                | S         | LAMUYO F1   | 1.81     | S |
| 1-18      | 1.21                | S         | CNPH 2690   | 1.82     | S |
| AVRDC 22  |                     | Š         | 1-4         | 1.87     | Š |
| MALLOR    |                     | S         | GIG. AMAZ.  | 1.89     | S |
| AVRIDC 1  |                     | S         | CNPH 2811   | 1.93     | S |
|           | 1,20                | 5         | CI II 2011  | 1.75     | 5 |

Table 1 - Fruit reaction of 52 Capsicum spp, genotypes to Colletotrichum gloeosporidides.

Reaction: R=resistant; kintermediate; S=susceptible.

Capsicum and Eggplant Newsletter, 12 (1993): 81-82.

### EVALUATION OF PEPPER GENOTYPES TO Leveillula taurica Lev.(Arn.) RESISTANCE IN TUNISIA

Allagui M. Bechir Laboratoire de Cryptogamie, INRAT rue Hedi Karray 2080 Ariana Tunisie.

Tunisia climate is very favourable to the powdery mildew fungus development on pepper foliage. <u>Leveillula taurica</u> is the agent causing the disease which find there the conditions necessary to growth during all the pepper culture seasons. The infected leaves that shed prematurely, have a defavourable effect on the fruit production.

Thirteen pepper genotypes were tested to <u>Leveillula taurica</u> resistance under natural conditions of infection.

The seedlings were planted in greenhouse in January 31, 1991 at the C.R.G.R. station near Sousse. Phytosanitary treatment was applied only for aphids control; fongicide treatment was not used to permit a maximum multiplication of the fungus spores. The pepper fruits had remained on their plant as far as they become reds for increase the genotype sensibility.

The powdery-mildew symptoms on the sensible plants and on the borderlines were evident by end of May. This inoculum had persisted strongly on the pepper plants till the end of the trial.

Only one notation of the plant infection level was made at the end of the trial in July 17, 1991 according to the notation scale established by Molot and Lecoq (1986). All the foliage of each plant was scored visually in giving a note ranging from 0 (without symptoms) to 5 (80 to 100% of the leaves area infested).

The experiment was conducted on a randomised complete block design with 6 blocks of 4 plants. The data was treated by analysis of variance.

The genotype sensibility classification is represented in Table.1. The tunisian varieties were the most susceptible to L.taurica. The haplodiploid HV106 was as sensible as'Beldi',-semmeneland'Nabeul 2. However, P5 and HV2 were more resistant than the tunisian varieties and HV106 genotype. PM 681 and PM 687 were partially resistant. The PM 803, HV12 and HV13 genotypes were yet very resistant under our climatic conditions.

The L.taurica mycelium growth is rapidly stoped into the PM 803 cells making up some small necrosis that engender a premature leave drops.

Nevertheless, on the leave area of HV12 and HV13 only some chlorotic small spots take place without parasite mycelium growth. These leaves persist on the plant to the old age.

This study shows that the haplodiplolds HV12 and HV13 represent a valuable source of resistance to Leveillula taurica fungus.

Table.l. Comparison of 13 pepper genotype resistance naturally infested in greenhouse with <u>Leveillula taurica.</u>

| genotypes | mean notations (1) | origin/seed source                     |
|-----------|--------------------|--|
| Baker'    | 3.76A (2)          | variety/ INRAT (Tunisia)               |
| Meski'    | 3.31 AB            | local variety/ INRAT (Tunisia)         |
| 'Nabeu12  | 2.98 BC            | 11                                     |
| Beldi'    | 2.87 BC            |  |
| Semmone'  | 2.71 SC            |  |
| MV106     | 2.62 C             | havlodiploid/ INRA (Montfavet, France) |
| P5        | 1.37 D             | a line/ INRAT (Tunisia)                |
| HV2       | 1.33 D             | haplodiplold/ INRA (Montfavet, France) |
| PH 687    | 0.92 DE            | from India/ INRA (Montfavet, France)   |
| PH 681    | 0.46 EF            | 11 .1 .1 11 1.                         |
| PH 803    | 0.00 F             | from Haute Volta/ INRA (Montfavet,     |
| France)   |                    |  |
| HV12      | 0.00 F             | haplodiplold/ INRA (Montfavot, France) |
| KV13      | 0.00 F             | 1. tv 11 ti                            |

(1) Rach value is the mean of 24 plant notes. The notation scale range from 0 to 5 which:
 O= healthy plant and 5= 80 to 100% plant foliage infested (Molot and Lecoq, 1986).

(2) Means separations according'to Duncan test, level 5%

### REFERENCE

Molot, P.M. and Lecoq, H. 1986. Les oldiums des Cucurbitac6es. I. Donn6es bibliographiques. Travaux pr6liminaires. Agronomie, 6(4):355-362.

Capsicum and Eggplant Newsletter, 12 (1993): 83-84.

### A SEEDLING SCREENING TECHNIQUE FOR FOLIAR BLIGHT (PHYTOPHTHORA CAPSICI) OF CAPSICUM

T.P. Alcantara and P.W. Bosland

Department of Agronomy and Horticulture, New Mexico State University, Las Cruces, NM, USA 88003-000**3** 

Foliar blight of chile (gajLsirum spp.), caused by <u>Phytoghthora capsicl</u>, is an economically important disease in hot and humid climates of the world. Studies on foliar blight of chile are limited. - No chile cultivars resistant to foliar blight are available. This may be due to the unavailability of a reliable disease screening procedure. We have developed a rapid and inexpensive, but efficient, seedling screening technique for foliar blight of chile using zoospores as inoculum.

<u>Test plants.</u> Seeds of 'Criollo de Morelos 334', 'NuMex R Naky', 'Jalapefio M', 'Keystone Resistant Giant #3', and 'NuMex Sweet' were sown in 9 cm x 9 cm plant containers filled with a peat moss-vermiculite mix and placed on a plant propagation pad in a greenhouse to facilitate seed germination. The temperature inside the greenhouse had a diurnal range of  $28 \pm 1$  C to  $15 \pm 1$  C. The trays were watered daily, and a slow-release complete fertilizer was placed on the surface of each cell after germination.

<u>Inoculating and incubation.</u> The preparation of <u>P. capsici inoculum</u> followed the procedures of Bosland and Lindsey (1991) except that the inoculum concentration was adjusted to 5,000 zoospores per ml. Six- to eight-week-old seedlings were inoculated by placing 100-200 microliters of inoculum on the leaves. The trays containing the seedlings were placed inside a polyethylene tunnel. A humidifier was placed inside the tunnel to provide continuous wetness of foliage during the incubation period. The temperature inside the chamber fluctuated diurnally from 15 to 43 C.

Disease assessment and interaction phenotype scale. The plants were observed for symptom development 4 days after inoculation. Disease scoring was stopped when the infected leaves dropped off. Plants were scored using an interaction phenotype scale, where; 0 = no symptom, 1 = small necrotic lesions, 2 = 1-5% of total leaf area with scalded or had light tan lesions, 3 = > 5 to < 10% leaf area with lesions, 4 = > 10 to < 25% with lesions, 5 = > 25 to < 50% with lesions, 6 = > 50% with lesions, 7 = brown water soaked lesions around the petiole, 8 = dark lesions girdling around the stem, 9 =defoliated. A completely randomized experiment with three replicates of 6 seedlings per replicate was used.

The commercial cultivars tested were similarly susceptible to foliar blight. Scalding and light tan lesions were observed on all fully expanded leaves. Blight symptoms were observed on young leaves. The disease progressed to the petioles and main stem causing the leaves to drop off. Ten days after inoculation, all aerial parts of the plant were blighted. "Criollo de Morelos 334' was highly resistant to foliar blight. No symptoms were observed on leaves or stems. This accession has also proven to be resistant to root rot when inoculated with the same isolate of -P. <u>cagsici (Bosland and Lindsey, 1991)</u>. This screening technique enabled the differentiation between susceptible and resistant plants. Continuous leaf wetness

during the incubation period contributed to the rapid development of the disease. The development of an epidemic by flagellated spores, like Phytophthora, depends on the presence of free water (Schlub, 1983). Hence, leaf wetness is a prerequisite for infection. The air was saturated inside the tunnel throughout the incubation and dew formed on the leaves. This condition is necessary to provide high humidity around the leaf surface as free water evaporates creating a microclimate favorable for sporangial formation (Harrison, 1992). fl. gagsici is a high temperature organism which requires an optimum temperature of 26-32 C for growth (Waterhouse et al., 1983). Though the temperature fluctuated inside the tunnel, a temperature as high as 43 C did not deter infection and disease development. By using a micropipette to place the inoculum on the leaves, the chance of zoospores entering the soil and the lower stem is delayed. Infection of the main stem and roots had been a problem in previous inoculations. With P. cagsici, the use of zoospores suspension has proven to be a more effective inoculum than mycelia preparation (Reifschneider et al., 1986). The use of sporanglal suspension may delay disease onset and development because they may germinate indirectly by releasing zoospores (Ribeiro, 1983). It is also important to recognize that the relative cheapness of the incubation chamber used in this study did not impair the differentiation between susceptible and resistant plants. This technique allows the plant breeder to screen at the seedling stage, thereby providing continuity of work because one can use the same resistant plants in breeding when the plants reach flowering. Resistance to foliar blight is controlled by a different genetic system than root rot resistance (Barksdale et al., 1984). We are now screening advanced lines with root rot resistance and populations of 'Criollo de Morelos 334' (Le, F., F2, BCj) to better understand the genetics of resistance to foliar blight and root rot.

### LITERATURE CITED

- Barksdale, T.H., Papavizas, G.C., and Johnston, S.A. 1984. Resistance to foliar blight and crown rot of pepper caused by <u>Phytophthora capsic</u>. Plant Dis. 68:506-509.
- Bosland, P.W., and Lindsey, D. 1991. A seedling screen for Phytophthora root rot of pepper, <u>Cagsicum annuum</u>. Plant Dis. 75:1048-1050.
- Harrison, J.G. 1992. Effects of aerial environment on late blight blight of potato foliage-a review. Plant Pathol. 41(4):384-416.
- Reifschneider, F.J.B., Cafe-Filho, A.C., and Rego, A.M. 1986. Factors affecting expression of resistance in pepper (Cagsicum annuum) to blight caused by <u>Phytoghthora cag?sici</u> in screening trials. Plant Pathol. 35:451-456.
- Ribeiro, 0. 1983. Physiology of asexual spore germination in <u>Phytol2hthora</u>. Pages 55-70 In: Phytophthora: Its Biology, Taxonomy, Ecology and Pathology. D.C. Erwin, S. Bartnicki-Garcia and P.H. Tsao, eds. APS.
- Schlub, R.L. 1983. Epidemiology of <u>Phytoghthor capsic!</u> in bell pepper. J. Agric. Sci. 100:7-11.
- Waterhouse, G.M., Newhook, F.J., and Stamps, D.J. 1983. Present criteria for classification of <u>Phytol2hthor</u>. Pages 139-148 In: Phytophthora: Its Biology, Taxonomy, Ecology and Pathology. D.C. Erwin, S. Bartnicki-Garcia and P.H. Tsao, eds. APS.

Capsicum and Eggplant Newsletter, 12 (1993): 85-87.

### ENHANCED Capsicum GERMPLASM RESISTANT TO VERTICILLIUM VALT

M.M. GonzAlez-Saicin & P.W. Bosland. Department of Agronomy and Horticulture, Box 3003. New Mexico State University, Las Cruces NM 88003, U.S.A.

<u>Verticillium dahliae</u> Kleb., is a soil-borne fungal pathogen that threatens <u>Caosicum</u> world-wide. To date, Verticillium wilt of <u>Capsicum</u> is without an effective and economical contr6l. Therefore, genetic resistance is a mechanism that has been suggested to solve this problem. Several attempts, however without success, have been done to find genetic resistance to Verticillium wilt in <u>Capsicum</u> germplasm (Woolliams et al., 1962; Lippert & Hall, 1963; Pest! et al., 1985; Lindsey & Iglesias, 1986). At New Mexico State University a source of genetic resistance to Verticillium wilt was found in USDA P.I. 215699, a -Q. <u>annuu</u>accession (Gonzdlez-Saldn & Bosland, 1992). A soil infestation method with 2000 microsclerotia of <u>V.</u> dahliae per gram of soil and strict control over the soil temperature ( $25 \pm VC$ ), differentiates between susceptible and resistant plants.

A Verticillium wilt resistant population of <u>Capsicum</u> was developed from P.1 215699. A resistant plant that was selfed increased the percentage of resistant plants from 38% to 68%. Four cycles of selfing with disease screening and selection at each cycle were done. The experiments were performed using the soil infestation method with soil temperature tanks (Gonzalez-Saidn & Bosland, 1992). The variables statistically evaluated 70 days after planting were: interaction phenotype (IP) with a scale ranging from 1 to 9, where: 1 = no aerial symptoms and 9 = death, and plant height in centimeters. The percentage of resistant plants was calculated as the number of plants with IP = 1 divided by the total number of plants in that family and then multiplied by 100.

The results indicated that after four generations of screening and selection, P.I. 215699 still continues to segregate for Verticillium wilt resistance. However, the percentage of resistant plants increased to approximately 70% (Graph 1.). On the other hand, the height versus interaction phenotype correlation coefficient

0.17) indicates that no correlation is present between plant height and resistance.

The segregation ratios for Verticillium wilt resistance in P.I. 215699 suggests that Verticillium wilt resistance is a quantitative trait. Additive and dominance genetic variance effects were determined for a better understanding of the genetic inheritance of Verticillium wilt resistance in this accession. A preliminary joint 3-factor scaling test (Mather and Jinks, 1982) to estimates the parameters [m] (mid-parent value), [d] (additive effects) and [h] (dominance effects) revealed that the data did not fit a simple additive-dominance model. Epistasis was suspected to be present and a joint 6- factor model was therefore tested. The joint 6-factor model estimates [m], [d], [h] and three epistatic interactions parameters additive x additive 01, additive x dominance al, and

dominance [11 (Mather and Jinks, 1982). All epistatic interactions parameters were significant. These preliminary results indicated that both additive and epistasis effects (Non-additive effects) were involved in the genetic control of Verticillium wilt resistance in P.I. 215699 and agree with the complexity and difficulty when working with this chile disease. Heritabilities were h2b.=0.81 and h 2 0. 53. Nevertheless, resistance is being introgressed from P.I. 215699 (68% of resistant plants) into jalapeno, bell, and New Mexican type <u>Capsicums.</u> For bell and jalapenpo types the F213C, have been screened, and the highly resistant plants were saved to generate the F213C2. In the New Mexican type, the F2 was screened, and the highly resistant plants were saved and backcrossed to produce the F2BC,.

### INCREASE IN VERTICILLIUM WILT RESISTANCE P.I. 215699

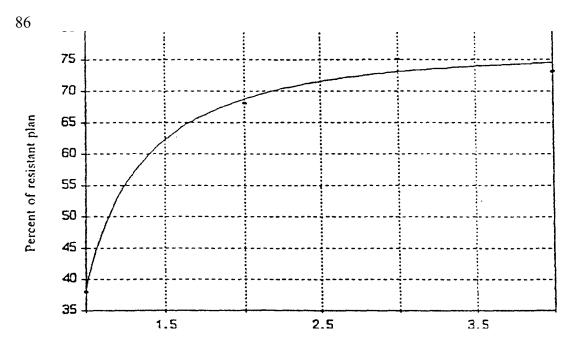
### y = sqrt(a + bIX2), r2 = 0.992625768a 5810.8599

b-4370.182

12

Generations

GRAPH 1. In each generation screening and selection was conducted.



### REFERENCES

GonzAlez-Saldn, M.M. & P.W. Bosland, 1992. Sources of resistance to Verticillium wilt in <u>Capsicum</u>. Euphytica, 59:49-53.

Lindsey, D.L. & J. Iglesias, 1986. Resistance of <u>Capsicum</u> spp. accessions to <u>Verticillium</u> <u>dahliae</u>. Phytopathology, 76:1068.

Lippert, L.F. & M.O. Hall, 1963. Screening for Verticillium resistance in pepper (<u>Capsicum sp.</u>). Plant Dis. Rep., 47:840-843.

Mather K. & J. L. Jinks, 1982. Biometrical genetics. Third edition. Chapman and Hall, Ltd., London.

Pesti, M., M. Tanacs & 1. Csolie, 1985. Screening and breeding for Verticillium wilt resistance in <u>Capsicum</u>. Capsicum Newsletter, 4:64.

Woolliams, G.E., L.G. Denby & A.S.F. Hansen, 1962. Screening sweet and hot peppers for Verticilliurn wilt resistance. Can. J. of Plant Sci., 42:515-520. 2

Capsicum and Eggplant Newsletter, 12 (1993): 88-89.

Production of hybrid pepper seeds with

Bombus terrestris as pollenizer.

Chen Shifriss and Meir Pilowsky Dept. of Plant Genetics, The Volcani Center A.R.O. Bet-Dagan 50 250, Israel

Long time pepper breeders, particularly those working with male

sterility have been interested in increasing hybrid seed yield via insects pollination, particularly honey bees (Daskalov 1976, Csillery 1986 and others). Improving hybridization by insects pollination can save hand labour routinely used for producing commercial hybrid seeds. Using male sterile plants in different pollen parent combinations under open field conditions, yielded from 0 to about 100 seeds per fruit. In Israel, with honey bees, we did not receive yet higher yield than 55 seeds per fruit (Shifriss 1986).

Materials and methods

Parent plants: two male sterile lines, one "determinant" short and early (1788), and the second "indeterminant", tall which matures late (1647), 50 plants per line were planted in 4 rows. Between two male sterile plants, a normal fertile plant (line 3552) was planted and the spacing within and between the rows was 0.3 and 1 meter respectively. The experiment was performed under insect proof conditions.

<u>Bombus terrestrss:</u> a hive of the Bombus was supplied by Kibbuts Sede Eliahu Plant Protection Laboratories during the middle of July when the three parents were at full flowering. Following three weeks of pollination the hive was removed from the house. At fruit ripening a single harvest was made and the seeds per fruit were counted.

**Results and Discussion** 

Comparable with 55 hybrid seeds per fruit, which were obtained in Israel under open field conditions, the Bombus has low pollination efficiency (Table 1). Specific low seed/fruit yield was obtained in 1788 though both females (1788 and 1647) had same number of open flowers and received the same number of visits from the Bombus.

In addition, when male sterile 1788 plants are hand pollinated they set

normal number of seeds. The low seed yield in 1788 is probably due to specific incompability between its flower and the structure of the Bombus.

Though the Bombus is relatively inefficient as pollenizer, still additional factors worth testing like the use of prolific pollen parents (female sterile mutants?) and more spacing between females and the fertile plants

Table 1. Hybrid seed yield of peppers obtained by <u>Bombus terrestris</u> as pollenizer.

| Male sterile | No. of seeded |                    | No. of seeds | No. of seedsNo. of seedless |
|--------------|---------------|--------------------|--------------|-----------------------------|
| parents      |               | fruits             |              | fruits                      |
|              |               | Average/fruit Aver | age/plant    | Average/plant               |
| 1788         | 6.4 + 0.8     | 11.4 + 1.1         | 71.2 + 9.9   | 5.6                         |
| 1647         | 5.4 + 0.6     | 21.5 + 1.9         | 116.5 + 13.2 | 4.7                         |

Literature

Csillery, G. et al. 1986. Natural cross-pollination experiment on pepper <u>(Capsicum</u> annuum L.) in Piedmont, Italy, in 1986. Capsicum Newsletter, 5: 38-39.

Daskalov, S. 1976. Seed setting of male sterile mutants in connection with heterosis breeding in pepper <u>Capsicum</u> annuum L. Genet. Agrar 30: 407-412.

Shifriss et al. 1986. Producing hybrid pepper seeds with the use of male sterility and insects pollination. Hassade 57 (in Hebrew).

Capsicum and Eggplant Newsletter, 12 (1993): 90-93.

PRELIMINARY RESULTS ON REGENERATION AND GENETIC TRANSFORMATION OF <u>SOLANUM SODOMEUM.</u> V. lannamico, D. Perrone\*, A. D'Alessandro and G.L. Rotino

Research Institute for Vegetable Crops, Via Cavalleggeri 25, 84098 Pontecagnano (SA), Italy.

\*Research Institute for Vegetable Crops, Via Paullese 28, 20075 Montanaso L. (MI), Italy.

Eggplant is susceptible to pests and diseases which reduce its production. Several agronomic traits (resistance to <u>Verticillium</u> dahlie, low temperatures, bacteria, nematodes) have been identified in the wild species <u>S. torvum</u>, <u>S. integrifolium</u>. <u>S.</u> sodomeum and <u>S. sisymbrifoliurn</u> (1,2). A method to transfer desirable traits from the wild species into the cultivated ones is somatic hybridization because protoplast fusion may offer the possibility of bypassing complex sexsual barriers (3).

This paper concerns the study on regeneration and transformation <u>via</u> <u>Agrobacterium tumefaciens</u> of <u>S. sodomeum</u> to introduce marker genes useful for somatic hybrid selection.

Seeds of accession no. 113 of <u>S. sodorneurn</u> were sterilized and placed onto sterile filter paper at 28'C (dark). After germination they were transferred to Murashige and Skoog's medium (4) containing 2% sucrose (MS20) at 250C, 16/8 light/dark cycle.

In the regeneration experiment MS20 medium supplemented with 2 mg/l glycine was used as basal medium. 6-benzylaminopurine (BAP), zeatin (ZEA) and thiadiazuron (TDZ) were tested at 0.1, 0.5, 1 or 3 mg/l. A total of 24 leaf explants (8/plate) were used for each treatment, after 4 weeks the number of shoots per explant was collected. At the concentrations tested, BAP (I mg/l) and ZEA (0.5 mg/l) promoted a proficient shoot differentation (Table 1). On the basis of these results regeneration medium supplemented with I mg/I BAP and 0.5 mg/I ZEA was utilized in genetic transformation experiments.

Two strains of <u>A. turnefaciens</u> were used for transformation: GV2260 pGUSINT (5) and LB4404 pRG2 (6). Bacteria were grown at 28'C, in dark, in LB medium supplemented with the appropriate antibiotics at 150 rpm. After 24 h, bacterial suspensions were centrifuged for 15 min at 3000 rev./min and the pellet resuspended in MS20 medium. Explants were immersed for 2 min in <u>Agrobacterium</u> suspension, blotted dry on sterile filter paper and placed upside down on MS20 plates. After a 2 days incubation at 28'C they were transferred to regeneration medium with 30 mg/l of Kanamycin and 500 mg/l of Cefotaxime. In the last experiment Kanamycin concentration was increased at 50 mg/l. Every 15 days explants were transferred to fresh medium with a lower concentration of Cefotaxime.

The effect of the following factors were evaluated: preculture and

co-cultivation media, explant sources, acetosyringone treatments and bacteria densities. The preculture and co-cultivation on medium with growth regulators allowed to recover Kanamycin resistant calli from leaf explants infected with pGUSINT strain (Table 11). The higher transformation efficiency was obtained at 0.04 O.D., no shoots was regenerated from these leaf-derived calli.

Cotyledons and hypocotyls resulted more suitable explant to obtain organogenetic callus after infection with <u>Agrobacterium</u> strains pGUSINT and pRG2. Acetosyringone improved the transformation efficiency of pGUSINT strain (Table Illa and Table Hlb).

Also the bacterial density affected the transformation frequency of hypocotyls and cotyledons. The O.D. (550) of 0.01 and 0.05 permitted to obtain an higher number of Kanamycin resistant calli and an higher shoot differentiation (Table IV). Bacterial density resulted significantly correlated to the transformation frequencies (Fig la-b and 2a-b). At the present the putative transgenic shoots are on selective rooting medium containing 25 mg/l Kanamycin, until now 17 shoots have rooted. Further enzymatic (GUS and NPTII) and molecular (Southern-blot) analyses are necessary to investigate the expression and integration of transgenes in <u>S. sodomeum.</u>

### References

- Yamakawa, K. and Mochizuki, H., 1979 Nature and inheritance of <u>Fusarium.</u> wilt resistance in eggplant cultivars and related wild <u>Solanum</u> species. Bull. of veg. and Orn. Crops Res. Stat., A. (Yasai, Japan) 6: 19-27.
- 2. Rao, G.R., 1980 Cytogenetic relationship and barriers to gene exchange between <u>Solanum melongena</u>. L. and Solarium <u>hispidum</u> Pers. Caryologia 33: 429-433.
- 3. Komari, T., Saito, Y., Nkaido, F. and Kumashiro, T., 1989 -Efficient selection of somatic hybrids in Nicotiana tabacumusing a combination of drug-resistancemarkers introduced by transformation. Theor. Appl. Genet. 77: 547-552.
- 4. Murashige, T. and Skoog, F., 1962 A revised medium from rapid growth and bioassays with tobacco tissue cultures. Physiol. Plant. 15: 251-258.
- Vancanneyt, G., Schmidt, R., O'Connor- Sanchez, A., Willmitzer, Rocha-Sosa, M., 1990 - Construction of an intron -containing marker gene: Splicing of the intron in transgenic plants and its use in monitoring early events in <u>Agrobacterium.-mediated</u> plant transformation. Mol. Gen. Genet. 220: 245-250.
- 6. Yenofsky, R.L., Fine, M., Pellow, J., 1990 Mutant neomycin phosphotransferase II gene reduces resistance of transformants to antibiotic selection pressure. Proc. Natl. Acad. Sci. USA <u>87:</u> 3435-3439.
- L.,

|      | Explants  | Explants    | No. of      | Explants | Explants   |               | No. of  | Explants       |                  |
|------|-----------|-------------|-------------|----------|------------|---------------|---------|----------------|------------------|
|      | Explants; | No. of      |             |          |            |               |         |                |                  |
| mg/l |           | with rigen. | with shoots | shoots*  | with rigen | . with shoots | shoots* | with rigen. wi | th shootsshoots* |
|      | %         | %           | Xj: s       | %        | %          | X± s          | %       | %              | Xt s             |
| 0.1  | 25        | 12          | 2.510.7     | 56       | 31         | 3.4±1.1       | 96      | 0              |                  |
| 0.5  | 94        | 81          | 4.8-t2.3    | 81       | 81         | 6.712.1       | 94      | 0              |                  |
| 1.0  | 88        | 88          | 6.6-t1.4    | 75       | 69         | 5.5.j1.2      | 80      | 0              |                  |
| 3.0  | 75        | 62          | 3.2±1.4     | 75       | 75         | 3.3-tI.I      | 72      | 0              |                  |

### Table 1. Response of a. sociomeu leaf section explants of to various combinations of RAP, ZEA and TDZ.

#### \* Only explants with shoots have been considered.

Table 11. Regeneration frequency in a. <u>sodomeum</u> leaf explants using pGUSINT strain at different densities (O.D.550). The explants; were incubated on NE20 with (+) or without (-) growth regulators.

|                                     | Explan ts |     |             |                                    |      |
|-------------------------------------|-----------|-----|-------------|------------------------------------|------|
| Growth O.D tested regulat.          | No.       |     |             |                                    |      |
| Explants<br>with calli Calli<br>No. |           |     | efficiencyl | formation<br>No. shoots<br>% X't s |      |
| 0.1                                 | 46        | 0   |             |                                    |      |
| *                                   | 0.1       | 104 | 43          | 43                                 | 41 0 |
| *                                   | 0.04      | 56  | SO          | SO                                 | 89 0 |

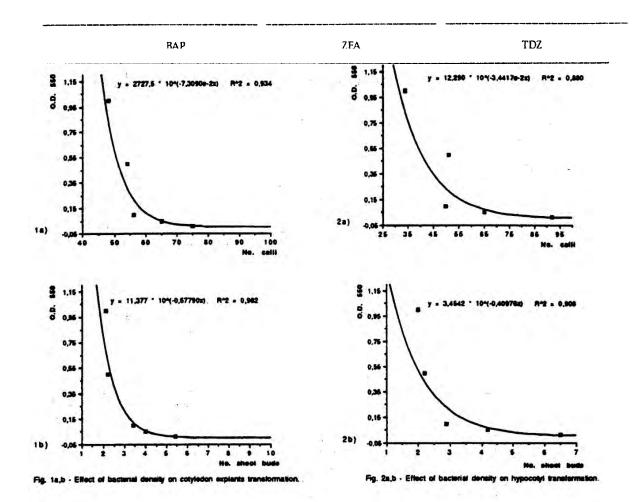
Table Illa. Effect of acetosyrinaone on cotyledon explants transformation using pGUSINT and pRG2 strains.

|                |      | Explants<br>tested<br>shoots | Calli | Transformation<br>efficiency |     |           | CaWExplants;<br>with regen. No. shoots | with |
|----------------|------|------------------------------|-------|------------------------------|-----|-----------|--|------|
| Strain Treatme | ent- | No.                          | No.   | %                            | No. | X-ts      | No.                                    |      |
| PGUSINT        | 1    | 44                           | 50    | 114                          | 21  | 2.4+1.4   | 18                                     |      |
|                | 2    | 79                           | 99    | 125                          | 34  | 3.2±1.1   | 34                                     |      |
|                | 3    | 40                           | 34    | 85                           | 12  | 2.0+0.7   | 8                                      |      |
| pRG2           | 1    | 42                           | 38    | 90                           | 21  | 2.1 + 1.1 | 21                                     |      |
| -              | 2    | 41                           | 24    | 58                           | 16  | 1.9±0.7   | 12                                     |      |
|                | 3    | 42                           | 17    | 40                           | 9   | 2.2±1.1   | 9                                      |      |

Table IIIb. Effect of acetosyringone on hypocotyl explants transformation using pGUSINT and pRG2 strains.

| Strain Treatmo  | ent-                       | tested<br>No.                    |                                  |                                    |                                    |  |                                 |
|-----------------|----------------------------|----------------------------------|----------------------------------|------------------------------------|------------------------------------|--|---------------------------------|
| Calli<br>No.    |                            |                                  |                                  |                                    | xplants<br>ficiencywith r<br>% No. | egen. No. shoots<br>Vts No.                            | with shoots                     |
| Transformatio   | <br>n                      | Calli                            |                                  |                                    |                                    |  |                                 |
| pGUSINT<br>pRG2 | 1<br>2<br>3<br>1<br>2<br>3 | 63<br>64<br>73<br>70<br>68<br>75 | 48<br>64<br>57<br>53<br>64<br>97 | 76<br>100<br>78<br>76<br>94<br>129 | 17<br>26<br>22<br>10<br>24<br>14   | $1.9+0.92.9\pm3.21.1\pm0.32.2\pm1.02.5\pm1.31.9\pm0.9$ | 17<br>26<br>22<br>8<br>19<br>14 |

-Treatment 1 - without acetosyringone, 2 = acetosyringone (200 ILM) in infection medium, 3 = explants incubated in NIS20 supplemented with acetosyringone (50 gW for 2 hours.



|               |                        | 00                            | TYLEDO       | NS                                | HYPOCOTYLS       |                       |                               |              |                                   |                   |
|---------------|------------------------|-------------------------------|--------------|-----------------------------------|------------------|-----------------------|-------------------------------|--------------|-----------------------------------|-------------------|
| 0. <b>D</b> . | No. explants<br>tested | Explants<br>with calli<br>No. | Calli<br>No. | Transformation<br>efficiency<br>% | No.shoots<br>X±s | No. explant<br>tested | Explants<br>with calli<br>No. | Calli<br>No. | Transformation<br>efficiency<br>% | No. shoots<br>X±s |
| 0.01          | 36                     | 33                            | 75           | 200                               | 4.2±2.9          | 50                    | 50                            | 92           | 184                               | 1.7±1.2           |
| 0.05          | 37                     | 37                            | 65           | 176                               | 4.4±3.2          | 50                    | 49                            | 65           | 130                               | 2.4±1.9           |
| 0.1           | 36                     | 34                            | 56           | 155                               | 1.0±0.0          | 50                    | 25                            | 50           | 100                               | 1.2±0.4           |
| 0.5           | 36                     | 31                            | 54           | 150                               | 3.7±2.5          | 52                    | 28                            | 51           | 98                                | 1.0±0.0           |
| 1.0           | 36                     | 32                            | 48           | 133                               | 1.6±0.6          | 50                    | 26                            | 34           | 68                                | 1.1+0.4           |

Table IV. Effect of bacterial density (O.D. 550) on hypocotyl and cotyledon explants transformation using pGUSINT strain.

### Capsicum and Eggplant Newsletter, 12 (1993): 94-96.

### NEW SOURCES OF RESISTANCE TO BACTERIAL WILT IN EGGPLANT

A.T. Sadashiva, A.A. Deshpande, K. Nhdhavi Reddy and Roopali Singh Indian Institute of Horticultural Research Hessaraghatta, Bangalore 560 089, India.

### Introduction

Eggplant (Solanum melongena L.) is one of the important vegetable crops cultivated in India. Several eggplant varieties and land races are being cultivated in different parts of the country depending on the regional specificity for its colour, shape and size.

Recently the threat posed by bacterial wilt <u>(Pseudomonas solanacearum)</u> has limited its successful cultivation in important eggplant cultivated areas. Losses between 75 and 81 per cent have been recorded in India (Sequeira and Kelman, 1976).

Development of resistant varieties seems to be the best way to combat this disease, since no other methods can practically control this disease. A systematic breeding programme is being carried out at this Institute for over two decades with a view to develop wilt resistant varieties, catering to different consumer preferences. As a result, three varieties with purple long fruits viz., 'Arka Nidhi', 'Arka Keshav' and 'Arka Neelakanthl highly resistant to bacterial wilt have been released for commercial cultivation.

Screening for additional sources of resistance to bacterial wilt was carried out in order to isolate bacterial, wilt resistance in all types catering to various consumer preferences like green long and green round.

### Materials and Methods

Sixty four lines were field screened for wilt resistance during the year 1991. Among the lines tested, four lines viz., IHR 85, 1HR 180, IHR 181 and IHR 182 had high levels of resistance. A confirmatory study was undertaken during 1992 to assess the stability of resistance in these lines, along with 3 susceptible checks, viz., 'Arka Kusumakar', 'Manjarigota I and 'Black Beauty'. Forty days old eggplant seedlings were planted out at s acing of 90 x 40 cm in wilt sick soil (bacterial conc.  $10^7$  cfu/g), and fertilized with 120 kg N: 80 kg P: 50 Kg K per hectare.

Three replications of 10 seedlings each were maintained for each entry. Inoculations were made with the bacterial suspension (at 0.7 OD) after 20 days of transplanting by employing puncturing method as suggested by Winstead and Kelman (1952).Bacterial suspension was prepared by cutting

small pieces out of the collar region of infected susceptible plants, washing them in clean water and dipping cut pieces in distilled water just sufficient to cover the pieces for a period of 6 hours. The bacterial suspension thus obtained was filtered through Whatm.an filter paper No. 40. The optical density was adju6ted to 0.7 OD by adding required quantity of distilled water and the reading was noted at 600 nm using Spectronic-20 spectrophotometer.

The data on plant survival was recorded up to 125 days after planting at 30 days interval. First observation was recorded on the day the wilting symptoms were observed in susceptible checks. Susceptibility to bacterial wilt was further confirmed by ooze tests.

### **Results and Discussion**

The results indicated that wilting in all the check varieties viz. 'Arka Kusumakarl, 'Manjarigotal and 'Black Beauty' was 100 per cent by 65th day after transplanting (Table 1). The first wilting symptoms were observed in all the susceptible checks by 35th day after transplanting.

Survival in IHR 180 and IHR 181 was 100 % even after 125 days of planting, whereas in IHR 182 and IHR 85 it. ranged from 70 to 80 % respectively. Complete wilting in the check varieties indicated that the screening technique adopted was perfect and no susceptible plant escaped infection.

Cent per cent survival in the lines IHR 180 and IHR 181 even after 125 days of planting indicated that the resistance in both these lines was stable and complete. Higher per cent of survival in IHR 182 and IHR 85 indicated high levels of resistance in these lines. As all the four lines exhibit high levels of resistance to wilt they can be utilized as new sources of resistance in breeding varieties with green round, green long and pink long types.

### **References**

Winstead, N.N. and Kelman, A, 1952 Inoculation techniques for evaluating resistance to <u>Pseudomonas</u> solanacearum. Phytopathology, 42: 628-634.

Sequeira, L. and Kelman, A., eds. 1976 pages 1-166 in Proc. 1st Int. Plan Conf. Workshop Ecol . Control Bact. Wilt caused by <u>Pseudomonas solanacearum.N.C.</u> State Univ.

Table 1: Percent survival in eggplant lines

| Lines/varieties                            | Days            | after trar   | nsplanting   |              | Ranarks   |
|--|-----------------|--------------|--------------|--------------|---|
|  | 35              | 65           | 95           | 125          |   |
| 'Arka Kusumakar<br>'Manjarigotal<br>IHR 85 | 90<br>97<br>100 | 0<br>0<br>97 | 0<br>0<br>90 | 0<br>0<br>80 | Collectionf rcrn U.S.A.<br>(BC No. 164453), pink<br>long fruits   |
| IRR 180                                    | 100             | 100          | 100          | 100          | Local collection<br>fran Bellary<br>Dist.<br>Karnataka. Fruits<br>green, round large<br>(500g)  |
| IHR 181                                    | 100<br>fran     | 100          | 100          | 100          | Local collection<br>costal<br>Fruits Karnataka.<br>Fruits green,<br>round,<br>large (400 g) calyx<br>thorny, creamy patches<br>at stylar ena. |
| IHR 182                                    | 100<br>fran     | 70           | 70           | 70           | Local collection  |
| 'Black Beauty'                             | 93              | 0            | 0            | 0            | costal Karnataka. Fruits green,long, calyx thorny.  |
|  |                 |              |              |              | <u></u>   |

-----

### LITERATURE REVIEW

### <u>Capsicum</u>

- AHMED N., DEY S.K. and HUNDAL J.S., 1991. Inheritance of resistance to anthracnose in chilli. Indian Phytopathology 44 (3): 402-403.
- ALI A.M. and KELLY W.C., 1992. The effects of interfruit competition on the size of sweet pepper (Capsicum annuum L.) fruits. Scientia Horticulturae 52 (1-2): 69-76.
- ARROYO R. and REVILLA M.A., 1991. In <u>vitro</u> plant regeneration from cotyledon and hypocotyl segments in two bell pepper cultivars. Plant Cell reports 10 (8): 414-416.
- ATIRI G.I., 1992. Progress of pepper venial mottle virus disease in <u>Capsicum</u> peppers. Crop Protection 11 (3): 255-259.
- AZAD P., 1991. Fate and role of chemical constituents of chilli fruits during infection with <u>Colletotrichum capsici</u>. Indian Phytopathology 44 (1): 129-131.
- BAKKER J.C., 1991. Effects of humidity on stomatal density and its relation to leaf conductance. Scientia Horticulturae 48 (3-4): 205-212.
- BETTI L., CANOVA A., MAINI P., MERENDINO A. and PAOLINI M., 1992. Effects of foliar application of an amino-acid-based biostimulant on the response of pepper seedlings to PepMV infection. Advances in Horticultural Science 6 (2): 97-103.
- DI VITO M., SACCARDO F. and ZACCHEO G., 1991. Response of lines of <u>Capsicum</u> spp.to Italian populations of four species of <u>Meloidogyne</u>. Nematologia Mediterranea 19 (1): 43-46.
- FERY R.L. and SCHALK J.M., 1991. Resistance in pepper (<u>Capsicum</u> annuum L.) to western flower thrips (<u>Frankliniella occidentalis</u> (Pergande)). HortScience 26 (8): 1073-1 074.
- FLETCHER J.T., 1992. Disease resistance in protected crops and mushrooms. In: R. Johnson and G.J. Jellis (Eds.), Breeding for Disease Resistance. Euphytica 63 (1-2): 33-49.

- GIL ORTEGA R., PALAZON ESPANOL C. and CUARTERO ZUECO J., 1992. Genetic relationships among four pepper genotypes resistant to <u>Phytophthora</u> <u>capsici</u>. Plant Breeding 108: 118-125
- GONZALES-SALAN M.M. and BOSLAND P.W., 1991. Sources of resistance to Verticillium wilt in <u>Capsicum</u>. Euphytica 59 (1): 49-53.
- HALPIN-INGHAM B. and SUNDSTROM F.J., 1992. Pepper seed water content, germination response and respiration following priming treatments. Seed Science and Technology 20 (3): 589-596.
- HAMMOUDA A.M. A new leaf spot of pepper caused by <u>Cladosporium oxysporum</u>. Plant Disease 76 (5): 536-537.
- HERBERS K., CONRADS-STRAUCH J. and BONAS U., 1992. Race-speci f i city of plant resistance to bacterial spot disease determined by repetitive motifs in a bacterial avirulence protein. Nature (London) 355 (6365): 172-174.
- HUBBARD N.L. and PHARR D.M., 1992. Developmental changes in carbohydrate concentration and activities ~of sucrose metabolizing enzymes in fruits of two <u>Capsicum</u> annuum L. genotypes. Plant Science (Limerick) 86 (1): 33-39.
- HWANG B.K., YOON J.Y., IBENTHAL W.D. and HEITEFUSS R., 1991. Soluble proteins, esterases and superoxide dismutase in stem tissue of pepper plants in relation to age-related resistance to <u>Phytophthora capsici</u>. Journal of Phytopathology 132 (2): 129-138.
- KHAHE.M. and PASSAM H.C., 1992. Flowering, fruit set and development of the fruit and seed of sweet pepper <u>(Capsicum</u> annuum L.) cultivated under conditions of high ambient temperature. Journal of Horticultural Science 67 (2): 251-258.
- KHANA.A. and KHAN M.W., 1991. Suitability of some cultivars of pepper as hosts for ' <u>Meloidogyne javanica</u> and races of M. <u>incognita</u>. Nematologia mediterranea 19 (1): 51-53.

kIKUCHI S., LIU X.J., FROMMER W.B., KOSTER-TOPFER M.'and WILLMITZER L.,

1991. Identification and structural characterization of further DNA elements in the potato and pepper genomes homologous to the transposable element-like insertion Tstl. Molecular and General Genetics 230 (3):494-498. KIM E.S. and HWANG B.K., 1992. Virulence to Korean pepper cultivars of isolates of <u>Phytophthora capsici</u> from different geographic areas. Plant Disease 76 (5): 486-489.

KUNTZ M., ROMER S., SUIRE C., HUGUENEY P., WEIL J.H., SCHANTZ R. a,d CAMARA B., 1992. Identification of a cDNA for the plastid-located

- geranylgeranyl pyrophosphate synthase from <u>Capsicum</u> annuum: correlative increase in enzyme activity and transcript level during fruit ripening. Plant Journal 2 (1): 25-34.
- MISHRA S.N., SAHOO S.C., LOTHA R.E. and MISHRA R.S.,1991. Heterosis and combining ability for seed characters in chilli (Capsicum annuum). Indian Journal of Agricultural Sciences 61 (2): 123-125.
- POULOS J.M., REIFSCHNEIDER F.J.B. and COFFMAN W.R., 1991. Heritability and gain from selection for quantitative resistance to <u>Xanthomonas campestris pv.</u> vesicatoria in <u>Capsicum</u> annuum L. Euphytica 56 (2): 161-167.
- RAY R.C., 1991. Effect of triacontanol on growth and yield of Capsicum (Capsicum annuum L.). Advances in Horticultural Science 5 (4): 153-156.
- RAO N.B., VALLI T.S. and LAKSHMI N., 1992. Cytogenetic studies on the interspecific hybrid <u>Capsicum baccatum L.</u> x C., <u>frutescens L</u>. and its progeny. Euphytica 59 (2-3): 135-140.

REIFSCHNEIDER F.J.B., BOITEUX L.S., DELLA VECCHIA P.T., POULOS J.M. and KURODA N., 1992. Inheritance of adult-plant resistance to <u>Phytophthora capsici</u> in pepper. Euphytica 62 (1): 45-49.

- SCHROEDER J., 1991. Pepper (Capsicum annuum) cultivar response to metolachlor in three New Mexico soils. Weed Technology 6 (2): 366-373.
- SHIFRISS C. and PILOWSKY M., 1992. Studies of the inheritance of mature fruit color in <u>Capsicum annuum</u> L. Euphytica 60: 123-126.

SHIFRISS C., PILOWSKY M. and ZACKS J.M., 1992. Resistance to Leveillula taurica mildew Oidiopsis taurica) in Capsicum annuum. Phytoparasitica 20 (4): 279-283.

SIJAM K., CHANG C.J. and GITAITIS R.D., 1991. An agar medium for the isolation and identification of <u>Xanthomonas campestris</u> pv. <u>vesicatoria</u> from seed. Phytopathology 81 (8): 831-834.

- SMITH P.T. and COBB B.G., 1991. Accelerated germination of pepper seed by priming with salt solutions and water. HortScience 26 (4) 417-419.
- SMITH P.T. and COBB. B.G., 1991. Physiological and enzymatic activity of pepper seeds (Capsicum annuum) during priming. PhysiolQgia Plantarum 82 (3): 433-439.
- SMITH P.T. and COBB B.G., 1992. Physiological and enzymatic characteristic of primed, re-dried, and germinated pepper seeds (Capsicum annuum L.). Seed Science and Technology 20 (3): 503-513.
- SREENIVASA M.N., 1992. Selection on an efficient vesicular-arbuscular mycorrhizal fungus for chilli (Capsicum annuum L.). Scientia Horticulturae 50 (1-2): 53-58.
- STOFFELLA P.J., LIPUCCI DI PAOLA M., PARDOSSI A. and TOGNONI F., 1992. Seedling root morphology and shoot growth after seed priming or pregermination of bell pepper. HortScience 27 (3): 214-215.
- SULTANBAWA F. and PHATAK S.C., 1991. Propagation of sterile ornamental pepper by cuttings and <u>in vitro</u> shoot-tip culture. HortScience 26 (8): 1078.
- SZWADIAK J. and KORDUA R., 1991. Diallel analysis of yielding in peppers. Acta Agronomica Hungarica 40 (1-2): 139-143.
- VALERA-MONTERO L.L. and OCHOA-ALEJO N., 1992. Novel approach for chili pepper (<u>Capsicum</u> annuum L.) plant regeneration: shoot induction in rooted hypocotyls. Plant Science (Limerick) 84 (2): 215-219.
- VERTUCCI C.W., 1992. A calorimetric study of the changes in lipids during seed storage under dry conditions. Plant Physiology 99 (1): 310-316.
- YANEZ C.E., ALVINO A., MAGLIULO V. and STEDUTO P., 1992. Pepper response to mild conditions of combined soil-water and salinity stress. Advanced in Horticultural Science 6 (1): 3-10.
- ZHOU M.X., 1991. Special vegetable germplasm resources in Zhejiang province. Crop Genetic Resources 3: 41-42.
- ZULSTRA S., PURIMAHUA C. and LINDHOUT P., 1991. Pollen tube growth in interspecific crosses between <u>Capsicum</u> species. HortScience 26 (5): 585-586.

### ,Eggplant

- ANO G., HEBERT Y., PRIOR P. and MESSIAEN C.M., 1991. A new source of resistance to bacterial wilt of eggplants obtained from a cross: <u>Solanum</u> <u>aethiopicum L. x Solanum melongena L. Agronomie 11 (7): 550-560.</u>
- BAKKER J.C., 1991. Effects of humidity on stomatal density and its relation to leaf conductance. Scientia Horticulturae 48 (3-4): 205-212.
- CHADHA M.L. and SHARMA C.M., 1991. A note on partitioning of genetic variation in brinjal. Haryana Journal of Horticultural Sciences 20 (1-2): 152-155.
- DUCREUX G., ROSSIGNOL L. and SIHACHAKR D., 1991. Exploitation of genetic and physiological variability in Solanaceae: the examples of potato and eggplant. Acta Horticulturae 289: 65-75.
- FARI M., BANKI-PEREDI A. and TOTH-CSANYI M., 1991. Highly efficient <u>in vitro</u> shoot regeneration system in tomato and eggplant via seedling decapitation method (SDM). Acta Horticulturae 289: 111.
- KUMAR G., 1992. Modification of gamma irradiation induced genetic damage by dimethylsulf oxide in two <u>Solanum</u> species. Journal of Genetics and Breeding 46 (1): 1-8.
- LAL O.P., 1991. Varietal resistance in the eggplant, <u>Solanum melongena</u> against the shoot and fruit borer, <u>Leucinodes orbonalis</u> Guen. <u>(Lepidoptera:</u> Pyralidae). Zeitschrift fijr Pflanzenkrankheiten und Pflanzenschutz 98 (4): 405-410.
- PASSAM H.C. and KHAH E.M., 1992. Flowering, fruit set and seed development in two cultivars of aubergine (Solanum melongena L.) grown under plastic cover. Scientia Horticulturae 51 (3-4): 179-185.
- REDDY K.K., CHRISTOPHER T., SADANANDAM A. and SUBHASH K., 1991. Differential morphogenic response of excised embryos from different cultivars of Solanum melongena. Advances in Plant Sciences 4 (1): 186-188.

- ROTINO G.L., PERRONE D., AJMONE-MARSAN P. and LUPOTTO E., 1992. Transformation of Solanum <u>integrifolium</u> Poir via <u>Agrobacterium tumefaciens:</u> plant regeneration and progeny analysis. Plant Cell Reports 11 (1): 11-15.
- SADANANDAM A. and FAROOQUI M.A., 1991. Induction and selection of lincomycin-resistant plants in <u>Solanum melongena</u>. Plant Science (Limerick) 79 (2): 237-239.
- SHARMAN., 1991. Ethylmethanesul phonate (EMS) induced variability in eggplant (Solanum melongena L.). Indian Journal of Applied and Pure Biology 6 (2): 97-99.
- SIDDIQUI B.A., 1991. Variability induced by chemical mutagens in eggplant (Solanum melongena L.). Acta Botanica Indica 19 (1): 120-122.
- SINGH B., 1991. Field reaction of eggplant (Solanum <u>melongena</u>) germplasm to bacterial wilt <u>(Pseudomonas solanacearum)</u> in Nagaland. Indian Journal of Agricultural Sciences 61 (9): 694-695.
- VERMA S., 1991. Combining ability analysis for dry matter and protein content in brinjal (Solanum melongena L.). Annals of Agricultural Research 12 (2): 186-188.

# ORDER FORMFOR "CAPSICUM AND EGGPLANT NEWSLETTER" No. 13, 1994

(to be published in the summer of 1994)

If you want to receive promptly the next issue of "Capsicum and Eggplant Newsletter", please fill in this form and return it together with a copy of the payment order to:

> DI.VA.P.R.A. Plant Breeding and Seed Production Via P. Giuria, 15 10126 TORINO - Italy Fax (11)650.27.54

To "Capsicum and Eggplant Newsletter" Editorial Board

Please, when available, send me a copy of "Capsicum and Eggplant

| Newsletter" No. 13 (1994).              | 1 am sending the   |
|---|--|
| to EUCARPIA Secretariat                 | subscription rate directly<br>(P.O.Box 315,<br>6700 AH Wageningen, |
|   | The  |
| Netherlands).                           |  |
| Name                                    |  |
| Dept/Inst                               |  |
| Address                                 |  |
|   | ······   |
|   |  |
|   |  |
| city                                    |  |
| Date                                    | Signature  |
|   | 103  |
| ••••••••••••••••••••••••••••••••••••••• |  |
|   |  |
|   |  |
|   | •                            |
| ·····                                   |  |
|   |  |
|   |  |
|   |  |

- -

# VOUCHER TO BE RETURNED TO THE EUCARPIA SECRETARIAT (P.O.Box 315, 6700 AH Wageningen, The Netherlands) IN CASE YOU PAY THE SUBSCRIPTION FEE BY CREDIT CARD

Invoice No . ..... Amount

Charge my credit card of

| American Express | Diners Club    |
|------------------|----------------|
| Eurocard         | Visa           |
| Cardnumber:      | Expiring date: |
| Issuing bank:    |                |
| Signature        |                |
| 105              |                |
|                  |                |
|                  |                |

## ANALYTICAL INDEX

## <u>Pepper</u>

| Anther culture                          |           | 59   |
|---|-----------|------|
| Breeding for quality Capsicum chinense  | 25, 50,   | 57   |
| Capsicum frutescens.                    |           | 76   |
| Cleistogamy                             | . 15, 42, | 44   |
| Correlation studies                     |           | 47   |
| Cultivars                               |           | 55   |
| Earliness                               | 34,       | 50   |
| Evaluation trials                       | •         | 53   |
| Flower biology                          |           | 42   |
| Fruit color                             |           | 44   |
| Fruit harvesting                        | 26,       | 57   |
| Genetic resources                       |           | 15   |
| Genetic variability Hybrid production   | 13,       | 39   |
| Malesterility                           |           | 42   |
| Mutagenesis                             |           | 88   |
| Natural cross pollination               |           | 88   |
| Nutritional value                       |           | 57   |
| Pungency                                | 14, 44    | 147  |
| Resistance to diseases                  |           | 27   |
| Evaluation methods                      | 25,       | 28   |
| Bacteria                                |           |      |
| Pseudomonas solanacearum                |           | 83   |
| Xanthomonas campestris pv. vescicatoria |           | 77   |
| Fungi                                   |           |      |
| Colletotrichum gloeosporioides          |           |      |
| Leveillula taurica                      |           | 81   |
| Phytophthora capsici                    | .63, 76,  | 83   |
| Verticillium dahliae                    |           | 85   |
| Viruse                                  |           |      |
| PVY                                     |           | 67   |
| PVMV                                    |           | . 69 |
| TEV                                     |           | 73   |
| TMV                                     |           | 63   |
| Tospoviruses                            |           | 75   |
| TSWV                                    | 75,       | 76   |
| Seed drying                             |           | 17   |
| Seed extraction                         |           | 16   |
| Seed multiplication .                   |           | 13   |
| Seed ripening                           |           | 15   |

| Seed storage   | . 18 | 8 |
|----------------|------|---|
| Seed viability | . 15 | 5 |

## <u>Eggplant</u>

| Fruit harvesting       | 15 |
|------------------------|----|
| Genetic resource       |    |
| Genetic transformation | 90 |
| Resistance to disease  |    |

## Bacteria

| Pseudomonas solanacearum | 94 |
|--------------------------|----|
| Seed drying              | 17 |
| Seed extraction          | 16 |
| Seed multiplication      |    |
| Seed ripening            |    |
| Seed storage             | 18 |
| Seed viability           | 15 |

| s |                   |                         |        |
|---|-------------------|-------------------------|--------|
|   |                   | <u></u>                 |        |
|   | · · · · · · · · · |                         |        |
|   | - • • • • • •     | • • • • • • • • • • • • |        |
|   |                   | • • • • • • • • • • • • | •••••• |
|   |                   | • • • • • • • • • • • • |        |
|   | • • • • • • •     |                         |        |
|   |                   |                         |        |

### MAILING LIST

### ALBANIA

Institute of Vegetables, and Potato Crops, TIRANA

### ALGERIA

Dept. d'Agronomy G&6rale, Inst. National Agronomique, EL HARRACH-ALGER

### ANTIGUA

C.A.R.D.I., P.O. Box 766, Friars HID, ST. JOHN'S

### ARGENTINA

Catedra de Fitotecnia, Fac. Ciencias Agrarias, (4700) CATAMARCA Estación Experimental La Consulta, (I.N.T.A.), Casilla de Correo 8/5567, La Consulta **MENDOZA** 

### AUSTRALIA

Department of Primary Industries, Bundaberg Research Station, Mail Service '108, Ashfield Road, BUNDABERG-Queensland 4670

- Department of Primary Industries, Horticultural Research Station, P.O.Box 538, BOWEN-Queensland 4805
- Department of Primary Industries, Plant Pathology Branch, Melers Road, INDOOROOPILLY Queensland 4068

Department of Primary Industries, Redlands Horticultural Research Stat., A.M.Hibberd, P.O.Box 327, CLEVELAND-Queensland 4163

Department of Primary Industries, Serials Librarian, Central Library, G.P.O. Box 46, BRISBANE-Queensland 4001

### AUSTRIA

Gemusesamenzucht Wanas, Leitzersbrunnerfeld 21, 2003 IECTZESDORF Inst. fOr Pharmakognosie, Universitat Wien, Wahringerstrasse 25, 1090 WIEN

### BOLIVIA

Centro Fitogenetico Pairumani, A.A. 128, COCHABAMBA

### BRASIL

DELLA VECCHIA Paulo T., Rua Teodoro Sampaio 2550-46 andar, 05406-SAO PAULO-SP
Dept. de Fitotecnica, Universidade Federal de Vigosa, 36.570 VICOSA M.G.
Dept. de Genética, ESALQ, Caixa Postal 83,13.400 PIRACICABA - SAO PAULO
EMBRAPA, lica-Cenargen, C.P. 10.2372,70.000 BRASILIA DF
EMBRAPA-CNPH, C.P. 07.0218,70.359-970 BRASILIA DF
Fundacao Inst. Agronomico di Parancl, Area de Documentagao, Rodovia Celso Garcia Cid - km 375, Caixa Postal 1331, 86100 LONDRINA-PARANX
Inst. Agronomico de Campinas, Cx Postal 28,13028 CAMPINAS SP
Universidade de Sao Paulo, Esc.Sup.de Agricultura 'Luiz de Queiroz', Inst. de Genetica - Setor de Citologia, Av. Padua Dias 11 - C.P.83, 13400 PIRACICABA - SAO PAULO

### BULGARIA

Institute of Genetics and Plant Breeding, 1113 SOFIA Institute of Introduction, and Plant Resources, SADOVO 4122 Institute of Plant Physiology, of Bulgarian Academy of Sciences, Academican Bouchevstr. 6, SOFIA
Institute of Plant Protection, KOSTINBROD 97113
The MARITSA, Vegetable Crops Research Institute, Biblloteka, Ul. Brezovsko shosse n.32 - kI. 3 PX 20,4003 PLOVDIV
V. KOLAROV, Higher Institute of Agriculture, PLOVDIV

### **BURKINA FASO**

IRAT, B.P. 910, BOBO DIOULASSO

### CAMEROON

Programme "Cultures Maratch6ret", IRA Foumbot, B. P. 465, BAFOUSSAM

### CANADA

Agriculture Canada, Research Station, P.O.Box 1000, AGASSIZ-B.C. PADATA, 627 Aquarius Rd. RR 2, VICTORIA - B.C. V913 5134 Stokes Seeds Limited, Research Center, E.A.Kerr, 39 James St.-P.O.Box 10, ST. CATHARINES-Ont. L2R 6R6

### **CAPE VERDE**

INTA, C.P. 84, PRAIA

### CHILE

CASSERES Ernesto, La Pastora 181 Dep. 140, SANTIAGO 10 Universidad Austral de Chile, Inst. de Producion Vegetal, Facultad de Clenclas Agrarias, Casilla 567, VALDIVIA

### CHINA P.R.

Dept.of Horticulture, Northwestern Agrtc. University, YANGLING - Shaanxi712100 Institute of Horticulture, Academy of Liaoning Agr. Sci., Shen Yang, 110161 Dong Ling Ma Guan Qiao

### COLOMBIA

I.C.A., A.A. 51764, MEDELLIN I.C.A., Programa Hortalizas, A.A.233, PALMIRA Universidad Naclonal de Colombia, Apartado Aereo 237, PALMIRA

### COSTA RICA

Centro Agronomico Tropical, de Investigacion y Ensenahza, Apartado 74, TURRIALBA Orton Memorial Library, IICA-CIDIA, TURRIALBA Sede Universitarla Regional, del AtIcintico, Universidad de Costa Rica, Apdo 119, TURRIALBA Unidad de Recursos GenLsticos, CATIE, TURRIALBA 7170 Vegetable Research Program, Ministry of Agriculture, *SAN JOSE'* 

### CUBA

Centro de Informacion, y Documentacion Agropecuario, Gaveta Postal 4149, LA HABANA 4 Dept. de Proteccion de Plantas, INIFAT calle 1 esquina 2, (Santiago de Las Vegas), CIUDAD DE LA HABANA Horticultural Inst. Lillana Dimitrova, krn 33-% Carretera de Bejucal a Quivican, LA SALUD-LA HABANA

Inst. de Investigaciones Fundamentales, en Agricultura Tropical, calle I esq. a 2 (Santiago de Las Vegas), CIUDAD HABANA

### CZECHOSLOVACKJA

- Dept. of Genetic Resources, Div. of Genetics and Plant Breeding, Inst. of Plant Production, RuzynL& 507,161 06 PRAGUE 6
- Inst. of Experimental Botany, Czechoslovak Academy of Science, Sokolovskci 6, 772 00 OLOMUC

Research and Breeding Inst., for Vegetable and Special Plants, 94701 HURBANOVO

Research Breeding Station, Novofruct s.e., 94043 NOVE ZEMKY

Research Inst. of Vegetable GrovAng, and Breeeding, 772 36 OLOMOUC

Slachtfitelska Stanica, PSC 925 24, PRALOVA PRI SENCI

Vyskumny a slaschtitelsky, ustav zeleniny-VRBANOVO, Slachtitelska stanica, 93041 KVETOSLAVOV

### EGYPT

Faculty of Agriculture, P.O.Box 84, KAFR-EL-SHEIKH

### EL SALVADOR

Centro Naclonal, de Tecnologia Agropecuaria, Km 33-Y2 carretera a Santa Ana, SAN ANDRES-LA LIBERTAD

### ETHIOPIA

Bako Agricultural Research Center, P.O.Box 3, BAKO SHOA FAO, Representative in Ethiopia, for ETH/87/001, P.O. Box 5536, ADDIS ABEBA Library, Institute of Agricultural Research, P.O.Box 2003, ADDIS ABEBA Plant Genetic Resources Center, P.O.Box 30726, ADDIS ABEBA FRANCE CIRAD-IRAT-Documentation, B.P. 5035, Av.Val de Montferrand, 34032 **MONTPELLIER** Clause Semences Professionnelles, Dr. C.Basterreix-Vergez, Mas St Pierre, La Galine, 13210 ST. **REMY DE PROVENCE** Ecole Nat Sup. d'Horticulture, 4 nie Hardy, 78009 VERSAILLES Ets Asgrow-France, B.P. n.5, Saint Martin le Beau, 37270 MONTLOUIS-SURLOIRE Ets Gautier, B.P. n.2,13630 EYRAGUES Ets Vilmorin, Division Recherche, LA MENITRE, 49250 BEAUFORT EN VALEE Griffaton Seeds, Centre de Recherches, Dr. C.Robledo, Mas dAptel, 30510 GENERAC INRA, Station d'Am6lioration des Plantes Maraich6res, Anne Marie DAUBEZE, B. P. 94, 84143 MONTFAVET-CEDEX INRA, Station dAmMloratlon des Plantes Maraich6res, Daniel CHAMBONNET, B.P. 94,84143 MONTFAVET-CEDEX INRA, Station de Pathologie V6gL&tale, Domaine Saint-Maurice, B.P. 94, 84143 MONTFAVET-CEDEX INRA-GEVES, Domaine d'Olonne BP 1, Les Vigneres, 84300 CAVAILLON Institut de Recherches Vilmorin, Centre de la Costi6re, Ledenon, 30210 REMOULINS IRAT-CIRAD-Reunion, 97487 Saint-Denis Cedex, REUNION (Ile De La Reunion)

- Laboratoire de Phytomorphologle, Exp6rimentale-Unlversft de Provence, 3 Place V. Hugo, 13331 MARSEILLE CEDEX 3
- Laboratoire du Phytotron, C.N.R.S., 91190 GIF-SUR-YVETTE

Les Graines Caillard S.A., Domaine du Moulin, 84260 SARRIANS

- MINISTERE de l'AGRICULTURE, Groupe d'Etudes des Varietes, et SemencesDornaine d'Olonne, B.P. 1-Les Vigneres, CAVAILLON 84300
- ORSTOM, 2051 Av. du Val de Mont Ferrand, B. P. 5045, 34032 MONTPELLIER
- PALLOIX AANRA, Station dAmLilloration, des Plantes Maraich&es, B.P. 94, 84143 MONTFAVET-CEDEX

Royal Sluis France, Research Department, C. Duranton, B.P. 7049, 30911 NIMES - CEDEX

- Socid% Clause, 91220 BRETIGNY-SUR-ORGE
- Station & Amelioration des Plantes, I.N.R.A.-C.N.R.A., Route de Saint Cyr, 78000 VERSAILLES
- T6zier Centre de Recerche, Melle Rascle, Domaine de Maninet, Route de Beaumont, 26000 VALENCE

## FRENCH WEST INDIES

INRA-CRAAG, BP 1232,97184 POINTE-A-PITRE-GUADELOUPE

### GERMANY

Inst. fOr Obst und GemOsebau (370), Universitat Hohenheim, Peregrasweg, 17100 STUTTGART 70

Plant Physiology Inst., Technical University of Munich, 8050 FREISINGWEIHENSTEPHAN

- Universitat Bonn, Zentralbibliothek-Landbauwissensch., Zeitschriften Zugangstelle, Posffach 2460, 5300 BONN
- Zentralinstitut fOr Genetik, und Kufturpflanzenforschung, Corrensstrasse 3, 4325 GATERSLEBEN

## GHANA

A.A. Opoku, P.O.Box 8977, KUMASI

## **GREAT BRITAIN**

- C.A.B. International, Plant Breeding Abstract, Wallingdorf, P.O. Box 100, OXON OX108DE
- Dept. of Agricultural Botany, Plant Sciences Laboratories, University of Reading, READING RG6 2AS

Horticulture Research International, WELLESBOURNE, WARWICK CV35 9EF

- Institute of Horticultural Research, Worthing Road, LITTLEHAMPTON, West Sussex BN17 6LP
- Library and Information, Services Section, N.R.I., Central Av. Chatham Maritime, KENT ME4 4TB

Plant Biology Dept., Birmingham University, P.O.Box 363, BIRMINGHAM B15 2TT

Schering Agrochernicals, Ltd., Chesterford Park Research Stat., SALLRON WALDEN-Essex CB10 1XL

Scottish Crop Research Inst., Invergowrie, DUNDEE DD2 5DA

# GREECE

Greek Gene Bank, P.O. Box 312, 57001 THESSALONIKI Inst. of Vegetable Crops, HERAKLION-CRETE 711 10 GRENADA

C.A.R.D.I., P.O. Box 270, ST. GEORGES

### **GUATEMALA**

ICTA, Ave. La Reforma P-60, Zona 9, Edificio Galerias Reforma, GUATEMALA

Universidad de San Carlos de Guatemala, Centro de documentacion, e informacion agricola, Apartado Postal No. 1545, GUATEMALA

## **GUYANA**

C.A-R.D.I., 44 Brickdam, Stabroek, GEORGETOWN

### HONDURAS

Escuela Agricola Panamericana, Box 93, TEGUCICALPO

#### HUNGARY

Agricultural Research Inst of, the Hungarian Academy of Sciences, Marx tL&r 2, 2462 MARTONVASAR

ANDRASFALVY A., Agricultural Biotechnology Center, Institute for Plant Sciences, P.O.B. 170, H-2101 GODOLLO

CSILLERY Gabor, Budakert Ltd., Bartok B. Ut 41, H-1 114 BUDAPEST

Enterprise for Extension and Research, in Fruit Growing and Ornamentals, Dept. Ornamentals, Park u. 2, H-1223 BUDAPEST

Institute for Fruit, and Ornamental Growing, FERTOD H-9431

Institute of Vegetable Growing, University of Horiculture, M&nesi ut. 44, 1118 BUDAPEST

Library, Seed ProducUon and Trading Company, P.O. Box 41, 6601 SZENTES

Library, Vegetable Crops Research Institute, P.O.Box 116, 6001 KECSKEMENT

Research Centre for Agrobotany, N.I.A.V.I.T., 2766 TAPIOSZELE

Research Inst. of Vegetable Crops, Budat6tL&ny Station, Park u. 2-P.O.B. 95, 1775 BUDAPEST Research Station, of Agricultural University, P.O.Box 3, 4014 PALLAGDEBRECEN

University of Agriculture, Dept. Plant Research, 8361 KESZTHELY

Vegetable Crops Institute, Red Pepper Research Station, Obermayar t6r 9, KALOCSA 6300

VETOMAG, Seed Growing and Trading Enterprise, J.Mallk, VAci Ul 40 - PF. 23, 136 BUDAPEST

#### INDIA

Ankur Agric. Research Laboratories, 27 New Cotton Market Layout, NAGPUR 440 018 M.S. Burdwan University, BURDWAN 713 104

Central Experimental Station, Wakawali, DAPOLI 415 711 (Dist. RatnagiriMaharashtra)

CHES HINOO HOUSE, Shukla Colony, RANCHI - Biharstate

College of Agriculture, Orissa University, of Agriculture and Technology, BHUBANESWAR 751 003, ORISSA

Cotton Research Units, CRS, Punjabrao Krishi Vidyapeeth, AKOLA - 444 104 (Maharashtra)

Dept. of Botany, Cytogenetics Laboratory, Nagarjuna University, NAGARJUNA NAGAR 522 510, Guntur Dist. (A. P.)

I i 'Z

- Dept. of Botany, Dharmpeth Science College, Near Ambazarl Garden, NAGPUR 440010
- Dept. of Botany, Kakatlya University, Mutation Breeding, and Tissue Culture Lab., WARANGAL 506 009 A.P.
- Dept. of Botany, University of Rajasthan, JAIPUR 302 004
- Dept. of Horticulture, Banaras Indu University, VARANASI 221005
- Dept. of Horticulture, College of Agriculture, Rajendranagar, HYDERABAD 500 030 A. P.
- Dept. of Horticulture, Kerala Agricultural University, P.O. Vellanikkara-680 654, TRICHUR KERALA
- Dept. of Plant Pathology, J.N.Agricultural University, Zonal Agric. Research Station, Chandangoan, CHHINDWARA 480 002 (MP)
- Dept. of Plant Pathology, Punjab Agricultural University, LUDHIANA Punjab 141 004
- Dept. of Vegetable Crops, Landscaping and Floriculture, Punjab Agricultural University, LUDHIANA 141004
- Dept. of Vegetable Science, College of Agriculture, Himachal Pradesh, Agricultural University, PALAMPUR 176 062
- Div. of Mycology, and Plant Pathology, I.A.R.I., NEW DELHI 110 012
- Div. of Plant Genetic Resources, Indian Inst. of Horfic. Res., 255 Upper Palace Orchards, 8th Main 18th Cross - SADASIVANAGAR, BANGALORE 560 080 (Karnataka)
- Div. of Vegetable Crops, Indian Inst. of Horticultural Res., Hessaraghatta Lake P.O., BANGALORE 560 089
- I.A.R.I. Library, NEW DEHLI 110 012
- I.A.R.I., Regional Station, KATRAIN Kullu Valley HP 175 129
- I.C.A.R., Krishi Bhavan, NEW DELHI 110 001
- Indo-American Hybrid Seeds, NO. 214 Palika Bhavan R.K. Puram, Sector XIII, NEW DEHLI 110 066
- Library, Punjabrao Krishi Vidyapeeth, AKOLA 444 104 (Maharashtra)
- Library, Tamil Nadu Agricultural University, COIMBATORE 641003
- Library, Tamil Nadu Agricultural University, Horticulture College and Research Institute, PERIYAKULAM 626 501, Madurai District - Tamil Nadu
- Library, University of Horticulture, and Forestry, SOLAN (P.O.: NAUNI) 173 230 H.P.
- MAHATMA PHULE, Agricultural University, RAHURI, PIN 413 722, Dist.Ahmednagar [M.S]
- MUKADA SEEDS, Boman Baug, Kher Pada, GHOLVAD Dist. Thane (W.RLY.)
- NATH SEEDS Ltd., Adalat Road, AURANGABAD 431005
- National Research Centre for Spices, I.C.A.R., Post Bag No. 1701-Marikunnu P.O., CALICUT 673012, KERALA
- NEHRU Library, Haryana Agricultural University, HISSAR
- Regional Agric. Research Station, Lam GUNTUR 522 034
- Regional Fruit Research Station, Cuddapah District A.P., ANANTHARAJUPET 516 105
- Seff Employment Training Inst., Pudupudur, S.RXV. Post, (Via) Perianalckenpalayam, COIMBATORE 641 020 (Tamil Nadu)
- Sher-e-Kashmir University, of Agricultural Sc. and Tech., Division of Olericulture, Shalimar, SRINAGAR 191 121
- Tamil Nadu Agricultural Univ., Agricultural Research Station, South Arcot District, TAMILNADU PALUR 607 113
- Tamil Nadu Agricultural Univ., Horticultural Research Station, VIjayanagaram, UDHAGAMANDALAM 643 001

V. Ramsundar, 7 Karia Kara Vilai, East of Clock Tower, NAGERCOIL 629001 INDONESIA

Balai Penelitian Hortikultura, JIn. Tangkuban Perahu 517, LEMBANG - BANDUNG 40391

LEHRI Library, Project ATA 395, Kotak Pos 1427, BANDUNG 40 014

# ISRAEL

Dept. of Plant Pathology, The Volcani Center, P.O.Box 6, BET DAGAN 50250 Dept. Plant Genetics and Breeding, The Volcani Center, P.O.B. 6, BET DAGAN 50250 Div. Virol., The Volcani Center, P.O.Box 6, BET DAGAN Hazera Seed Company, Mivhor Farm, POST SDE GAT 79570 SHIFRISS Chen, The Volcani Center, P.O.Box 6, BET DAGAN ITALY AGROTEC, Via Tagliamento 9, 00198 ROMA RM Biblioteca, Istituto Agronomia Generale, Via Filippo Re 6-8, 40126 BOLOGNA -BO Cattedra di Miglioramento Genetico, FacoltA di Agraria, 80055 PORTICI - NA CLAUSE ITALIA, Strada Madonnina 13,10078 VENARIA REALE TO DINA.P.R.A., Sezione Miglioramento Genetico, e Produzione delle Sementi, Via P.Giuria 15,10126 TORINO - TO DI.VA.P.R.A., Sezione Patologia Vegetale, Via P. Giuria 15,10126 TORINO - TO Dipartimento di Agronomia, e Genetica Vegetale, FacoItA di Agraria, Via Universitcl, 80055 PORTICI - NA Dipartimento di Agronomia, Selvicoltura e Gestione del Territorio, Via Michelangelo 32,10126 TORINO JO Dipartimento di Biclogia, Sezione Genetica e Microbiologia, Via Celoria 26, 20133 MILANO - MI Dipartimento di Genetica, e d! Microbiologia, UniversitA, Via S. Epifanio 14, 27100 PAVIA - PV ENEA - Biblioteca, c/o CRE Casaccia, 00060 S. MARIA DI GALERIA - RM ENEA Casaccia, Dipartimento FARE, C.O. 2400-Via Anguillarese 301, 00100 ROMA - RM ESASEM, Via San Biagio 23, 37052 CASALEONE VR FAO/IBPGR, Plant Production and Protection, Division C 706, Via delle Terme di Caracalla, 00100 ROMA-RM INTAGRES, Via Icilio 16, 00153 ROMA RM Istituto del Germoplasma, Via Amendola 165/A, 70126 BARI - BA Istituto di Agronomia Generale, e Coltivazioni Erbacee, Facolta di Agraria, Via Filippo Re 6-8, 40126 BOLOGNA - BO Istituto di Agronomia, P.le delle Cascine, 50144 FIRENZE - Ff Istituto di Agronomia, Via Amendola 165A 70126 BARI - BA Istituto di Agronomia, Via Celoria 2, 20133 MILANO - MI Istituto di Agronomia, Via E. De Nicola, 07100 SASSARI - SS Istituto di Agronomia, Via Gradenigo 6, 35100 PADOVA - PD Istituto di AJIevamento Vegetale, B.go XX Giugno, 06100 PERUGIA - PG Istituto di Botanica Agraria e Genetica, Facolta di Agraria, Universit6 Cattolica, 29100 PIACENZA - PC Istituto di Coltivazioni Arboree, Via Donizetti 6, 50144 FIRENZE - F1 Istituto di Genetica, Via Selmi 2, 40126 BOLOGNA - BO

Istituto di Miglioramento Genetico, FacoltA di Agraria, UniversitA Tuscia, 01100 VITERBO - VT

Istituto di Nematologia Agr. Appl., Via Amendola 175/A, 70126 BARI - BA

Istituto di Orticoltura e Floricoltura, We Scienze, 90122 PALERMO - PA

Istituto di Orticoltura e Floricoltura, Via delle Piagge 23, 56100 PISA - PI

- *Isbtuto di* Orficoltura e Floricoltura, Via Valdisavoia 5, 95123 CATANIA CT
- Istituto di Patologia Vegetale, Via Filippo Re 8, 40126 BOLOGNA BO
- Istituto di Patologia Vegetale, Facolta di Agraria, Prof. M.Marte, B.go XX Giugno, 06100 PERUGIA - PG
- Istituto di Patologia Vegetale, Facolta di Agnaria, Via Universith 100, 80055 PORTICI -NAPOLI
- Istituto Ricerche, Orto-Floro-FrutUcottura, 22070 MINOPRIO CO
- Istituto Sperimentale per l'Orticoltura, Via Conforti 11, 84100 SALERNO SA
- Istituto Sperimentale per l'Orticoftura, Sezione Operativa, 63030 MONSAMPOLO DEL TRONTO AP
- Istituto Sperimentale per lOrticoltura, Sezione Oper-afiva, Via Paullese 28, 20075 MONTANASO LOMBARDO - MI
- Istituto Sperimentale Valorizzazione, Tecnologica Prodotti Agricoli, Via G. Venezian 26,20133 MILANO - MI

Laboratorio Fitovirologia Applicata, C.N.R., Via Vigliani 104,10135 TORINO - TO

Laboratorio Valorizzazione, Colture Industriali, ENEA-CASACCIA, 00060 S. MARIA DI GALERIA - ROMA

Laboratorlo VITROCOOP, Centrale ortofrutticola, Via Masiera 1 1191, 47027 CESENA FO

Metaponturn Agrobios, S.S. Jonica 106 Krn 488.2,75011 METAPONTO MT

NUNHEM SEMENTI, Via Ghiarone 2,40019 SANTAGATA BOLOGNESE - BO

OLTER Sementi, C.so Venezia 93,14100 ASTI - AT

ORIS, Dr. F.Vecchio, Via Vittorio Veneto 81, 20090 SALERANO SUL LAMBRO MI

- PETO ITALIANA s.r.l., Centro Sperimentazione, Via Canneto di Rod! 22, 04010 BORGO SABOTINO LT
- S.A.I.S. S.p.A., Centro Ricerche, e Miglioramento Genetico, Via Ravennate 214, 47023 CESENA - FO

SEMENCOOP S.c.r.l., Via Calcinaro 2425,47020 MARTORANO DI CESENA - FO

Stazione Sperimentale, Industrie e Conserve Allmentari, Via Nazionale 121, 84012 ANGRI SA

## IVORY COST

Faculty of Science, 04 B.P. 322, ABIDJAN 04

## JAPAN

Agriculture Forestry and, Fisheries Research Council, Kosumigoseki - Chiyoda, TOKYO Aoki Yosho Ltd., 1-58-14, Matsubara, Setagaya-ku, TOKYO 156

Dept. of Breeding, Vegetable & Ornamental Crops, Research Station, M.A.F.F., KUSAVA - AGE - MIE 514-23

Dept. of Greenhouse Cultivation, V.O.C.R., TAKETOYO - CHISTA - AICHI Faculty of Agriculture, Kagawa University, Miki-machi - Kida-gun, KAGAWA - KEN 761-07 Faculty of Agriculture, Nagoya University, Chikusa, NAGOYA 464 Faculty of Gen. Ed., Tokyo University, of Agriculture and Technology, FUCHU -TOKY0183

Kjhara inst. for Biological Res., Yokohama City Univ., Kanagawa-ken 232, YOKOHAMA-SHI

- Kimio ITO, Vegetable Breeding, Nagano Chushin Agricultural, Experiment Station, ShiqjIri NAGANO 399-64
- Lab. of Veg. and Omamental Hortic., Fac. of Agriculture, Oiwake-cho, Kitashirakawa, KYOTO 606
- Laboratory of Horticulture, Kyoto University, Shimogano Sakyo-ku, KYOTO 606
- Morioka Branch, V.O.C.R.S., Shimokuriyagawa, MORIOKA 020-01
- National Inst., of Agrobiological Resources, Tsukuba Science City, YATABE IBARAKI
- National Research Inst. of Veget., Ornamental Plants and Tea, Lab. of Breeding Solanaceous Vegetables, ANO AGE-GUN MIE 514-23
- NIHON HORTICULTURAL, PRODUCTION INSTITUTE, 207 Kamishiki, Matsudoshi, CHIBA-KEN 271

OHTA Yasuo, Sengen 1-3-2, Capital Tsukuba 301, TSUKUBA - SHI 305

- Seed Storage Laboratory, Div. of Genetics, Dept. of Physiology and Genetics, National Inst. of Agric. Sciences, TSUKUBA IBARAKI 305
- Shizuoka Agricultural, Experimental Station, 678-1 Tomioka Joyota Iwata, SHIZUOKA
- The Nippon Shinyaku Institute, for Botanical Research, Oyake Sakanotsuji~-cho 39, Yamashina-ku, KYOTO 607

YUKURA Yasuo, 46-7 3-Chome, Miyasaka Setagaya-Ku, TOKYO

### KOREA

Breeding Institute, Choong Ang Seed Co., 14 Bangkyo Dongtan, HWASUNG KYOUNGGI Dept. of Horticulture, College of Agriculture, Kyungpook National University, TAEGU 635 Div. of Venetable Breeding, Herticultural Europeinent Station, 540 Ten, Dang, SLUVON 441, 440

Div. of Vegetable Breeding, Horticultural Experiment Station, 540 Tap-Dong, SUWON 441-440 Horticultural Experiment Station, 20 Gandong-dong Buk-gu, PUSAN 57111

- NONG-WOO SEEDS, Plant Breeding Research Institute, 387-2 Sasa-2Ri, Panwol -, HWASONG 445-820
- SEOUL SEED Co. Ltd., Breeding Station, 168 Notap-4ri Changhowon-up, Ichongun, KYONGGI-DO

## LEBANON

Plant Breeding Dept., Agricultural Research Inst., P.O.Box 923, TRIPOLI

## LIBERIA

Central Agricultural Res. Inst., P.O.Box 32, GBARNGA-BONG COUNTY

## LIBYA

National Bureau for Agricultural, Consultations and Studies, P.O.Box 2761, TRIPOLI

## MALAYSIA

Dept. of Agronomy and Horticulture, University of Agriculture Malaysia, SERDANG - SELANGOR

Dept. of Genetics & Cellular Biology, University of Malaya, KUALA LUMPUR 22-11

MARDI Tanah Rata 39007, Cameron Highlands - PAHANG

MARDI, P.O.Box 12301 - G.P.O. 50774, KUALA LUMPUR

MARDI, Research Station JALAN KEBUN, P.O.Box 186 - 41720 Kiang, SELANGOR

· · · · · · · · ·

## MARTINIQUE

I.R.A.T.-C.I.R.A.D., B.P. 427, FORT DE FRANCE

## MEXICO

Centro de BotAnica, Colegio de Postgraduados, 56230 CHAPINGO-Estado de Mexico
Empacadora GAB, J.A. Laborde, Guanajuato 117, CELAYA-GTO. 38040
Experimental Station Celaya, INIFAP, Apartado Postal 112, CELAYA-GTO 38000
Experimental Station Delicias, INIFAP, Apartado Postal 81, 33000 CD. DELICIAS -CHIH.
Genetic Center, College of Postgraduate, 56230 MONTECILLO
IBPGR, Oficina para Lafinoamerica, clo CIMMYT, Apartado Postal 6-641, MEXICO 06600 D.F.
Instituto Nacional de Investigaciones, Forestales y Agropecuarias, Obispo de Las Casas n.109 Altos, Apartado Postal 41, 93400 PAPANTLA - VERACRUZ
Instituto Nacional, de Investigaciones Agricolas, Apartado Postal C-1, Suc. Aeropuerto, TAMPICO
Library C.I.F.A.P., Campo Experimental del Sur de Tamaulipas, Apartado Postal C-1, Km 55 Carretera Tampico Mante, TAMPICO

### NEW ZELAND

J. WATTIE CANNERIES Ltd, King Street-P.O.Box 439, HASTINGS The Librarian (serials), Massey University, PALMERSTON NORTH

## NICARAGUA

Istituto Superior Clencias Agropecuarias, REGEN, Km 12.5 Carretera Norte, MANAGUA

#### NIGERIA

Dept. of Agronomy, Inst. for Agricultural Research, Ahmadu Bello University, P.M.B. 1044, SAMARU - ZARIA

Dept. of Crop Science, University of Nigeria, NSUKKA National Horticultural Research Inst., PMB 5432, Idi-Ishin, MADAN

## National Holucultural Research Inst., PMB 3432, Iul-Ish

# NORTH YEMEN

Hits Yemen (Cal Poly), P.O.Box 379, SANA'A Y.A.R.

#### NORWAY

Dept. of Vegetable Crops, the Agricultural University of Norway, Box 22, 1432 AAS-NLH

PAKISTAN

Vegetable Research Institute, FAISALABAD 38950

#### PERU'

Dept. de Ciencias Agropecuarias, Universidad Nacional de San Agustin, Casilla 23, AREQUIPA

Dept. de Horticultura, Universidad Nacional Agraria, Apartado 456, LA MOLINA LIMA

HOLLE Miguel, Choquehuanca 851, SAN ISIDRO-LIMA 27

#### PHILIPPINES

EAST-WEST SEED COMPANY INC., P.O.BOX 1187, MAKATI (Manila)

Inst. of Plant Breeding, University of the Philippines, at Los Banos, LAGUNA 3720

## POLAND

Academy of Agriculture, Inst. of Genetics and Plant Breeding, Wojska Polsiego 71, 60-625 POZNAN

Dept. of Genetics and, Plant Breeding, University of Agriculture, Zgorzelecka Street 16, 60-198 POZNAN

Dept. of Genetics, A. Mickiewicz University, Dabrowskiego Street 165, 60-594 POZNAN Inst. of Plant Genetics, Polish Academy of Sciences, Ul. Strzeszynska 34, 60-479 POZNAN

## PORTUGAL

I.N.I.A., Estagao Agronomica Nacional, Quinta do Marques, OEIRAS

### **PUERTO RICO**

Univ. de Puerto Rico Rec. de Mayaguez, Colegio de Ciencias Agricolas, ESTACION EXP. AGR. Subest. de Isabela, Apartado 506, ISABELA 00662

# ROMANIA

Research Inst. for Vegetable, and Flower Growth, VIDRA Jud. GIURGIU

#### RUSSIA

Bolshoy Haritoniewsky, Perenlok Dom 21, MOSKVA B-78

Department of International Book Exchange, Central Scientific Agricultural Library, Orlikow Street 3, 107804 GSP-MOSCOW, B-1 39

Inst. of Ecological Genetics, of the Academy of Sciences, Lesnaya 20, KISHINEV277018

Moldavian Inst. for Research, in Irrigated Agriculture &, Vegetable Growing, Mira str. 50,278000 TIRASPOL-MOLDAVIA

N.I.Vavilon AII-Union, Inst. of Plant Industry, Herzen Street 44, 190 000 LENINGRAD Opytnaya stantsiya, W.R., MAIKOP

Research Inst. on Vegetable Crop, Breeding and Seed Production, Moscow region, 143080 ODINTSOV district

#### SOUTH AFRICA

Division of Plant and Seed Control, Pvt. Bag X 179, PRETORIA 0001

#### SPAIN

ASGROW SEED Company, Apartado 175, 04700 EL EJIDO (ALMERIA)
C.R.I.A., La Alberca, MURCIA
C.S.I.C., Estacion Experimental La Mayora, ALGARROBO-COSTA MALAGA
Centro de Invesfigaciones, Agrarias, P.O.Box 1056, LOGRONO
Clause Iberica S.A., Apartado 162, PATERNA (Valencia)
Dept. de Biologia Animal y Biologia Vegetal, F. Merino de Caceres, Universidad de La Coruria, Campus da Zapataria s1n, 15701 LA CORURA
Diputacion General de Aragon, Servicio Investigacion Agnaria, Seccion Documentacion y Bibliotheca, Apartado 727, 50080 ZARAGOZA
Escuela de Capacitación Agraria, Apartado 71, DON BENITO (Badajoz)
GIL ORTEGA R., D. G.A.-S. I.A., Apartado 727, 50080 ZARAGOZA
SEMILLAS RAMIRO ARNEDO, C/Avda del Pilar 3-8 B, CALAHORRA-LOGRONO

SIUis & Groot Semillas, Apdo de Carreos 57, EL EJIDO-ALMERIA Universidad Politecnica de Valencia, Dr. F.Nuez, Departamento de Blotecnologia, Camino de Vera 14, 46020 VALENCIA

## SRILANKA

Agricultural Research Station, MAHAILLUPPALLAMA Central Agricultural, Research Institute, P.O.Box 11, PERADENIYA Food Technology Section, Ceylon Inst. of Scientific, and Industrial Research, P.O.Box 787, COLOMBO

# ST. LUCIA

C.A.R.D.I., P.O. Box 971, CASTRIES

## SUDAN

Agricultural Research Corporation, Gezira Research Station, Horticulture Section, WAD MEDANI

# SUISSE

Nestec S.A., Av. NestI66 55, CH-1800 VEVEY

# TAIWAN - ROC

DAIS, 350 Lin-Sed Road Sec. 1, TAINAN

Dept. of Horticulture, Nat. Chung Hsing Univ., 250 Kuokuang Road, TAICHUNG 40227

Dept. of Horticulture, Nat. Taiwan University, TAIPEI

Fengshan Tropical Hort. Exp. Stat., Fengshan - KAOHSIUNG

Library, Taiwan Agric. Research Inst., 189 Chung-cheng Road, WAN-FENG WU FENG TAICHUNG

Library, The Asian Vegetable Research, and Development Center, P.O.Box 42, SHANHUA TAINAN 74199

National Chiayi Inst. of Agriculture, CHIAYI

Taiwan Seed Improvement, and Propagation Station, Shinshieh, TAICHUNG

# THAILAND

APTA, Phaya Thai Court, Sol Golit - Phaya Thai Road, BANGKOK 10400
AVRDC, Thailand Outreach Program, Kasetsart University, P.O.Box 91010, (Kasetsart) BANGKOK 10903
CHIA TAI Company Limited, 299-301 Songsawad Road, BANGKOK 10100
Div. of Horticulture, Dept. of Agriculture, Bagkhen - BANGKOK
EAST-WEST Seed Co.Ltd., P.O.Box 3, Bang Bua Thong, NONTHABURI 11110
Faculty of Agriculture, Chiang Mai University, CHIAN MAI

## THE NETHERLANDS

Swets & Zeitlinger B.V., Backsets Department, P.O.Box 810, 2160 SZ LISSE
Bruinsma Seed Co., P.O.Box 24, NAALDWIJK AA 2670
Chronica Horticulturae, CH-ISHS, De Dreijen 6, 6703 BC WAGENINGEN
De Ruiter Zonen b.v., Naaldwijkseweg 400, 2691 RA'S GRAVENZANDE
Enza Zaden, De Enkhuizer Zaadkandel b.v., R.Kuijsten, P.O.Box 7, 1600 AA ENKHUIZEN
EUCARPIA Secretariat, P.O.Box 315,6700 AH WAGENINGEN

Gebr. Bakker Zaadteelt, Zaadhandel, Oostelijke Randweg 12, 1723 LMNOORDSCHARWOUDE

Glasshouse Crops Research, and Experiment Station, P.O.Box 8, 2670 AA NAALDWIJK Institute of Horticultural, Plant Breeding, Mansholtlaan 15-P.O.Box 16, 6700 AA WAGENINGEN Keygene NV, P.O. Box 216, 8700 AE WAGENINGEN Kniphorst, International Booksellers, Postbus 67, 6700 AB WAGENINGEN Leen de Mos Bloemzaden BV, P.O.Box 54, 2690 AB'S GRAVENZANDE Nickerson Zwaan b.v., Gebroken Neeldijk 74-P.O.Box 19, 2990 AA BANRENDRECHT Nunhems Zaden BV, P.O.Box 4005, 6080 AA HAELEN Rijk Zwaan, Zaadteelt en Zaadhandel B.V., P.O.Box 40, 2678 ZG DE LIER Royal Sluis, P.O.Box 22,1600 AA ENKHUIZEN Scientia Horticulturae, P.O.Box 330, AMSTERDAM Sluis en Groot B.V., P.O.Box 13,1600 AA ENKHUIZEN Van der BEEK J.G., Roghost 191, 6708 K.J. WAGENINGEN Van der Zaden B.V., Beethovenstraat 42, 5102 XB DONGEN Zaaduine B.V., S. van Deursen, Blaker 7, 2678 LW DE LIER TUNISIE Department of Biology, Faculty of Science, Campus Universitaire, 1060 TUNIS Ecole Superieure d'Horticulture, CHOTT-MARIEM-SOUSSE Inst. National Agronornique de Tunisie, Avenue de l'Independance, 2049 ARIANA

Inst. National Agronornique de Tunisie, Lab. Cultures Maraich6res et Florales, 43 Avenue Charles Nicolle, 1002-TUNIS BELVEDERE

Laboratoire de Cryptogamie, INRAT, Rue Hedi Karray, 2080 ARIANA Station d'Appui de la Medierda, 2010 MANOUBA

## TURKEY

Aegean Regional Agricultural, Research Inst., P.O.Box 9, MENEMEN-IZMIR

Ankara University, Faculty of Agriculture, Department of Horticulture, ANKARA Diskapi

- Atatft Horticultural Research, Yalova Inst., ISTAMBUL
- Department of Horticulture, Fac. Agriculture-Univ. Of Cukurova, C.U. Ziraat Fakitesi, Bah9eq Bitkiled B6IQmQ, ADANA

Ege Universitesi, Ziraat FakUltesi, Bitki Koruma 13610m(), BORNOVA 35100-IZMIR Uludag Univ., Faculty of Agric., Dept. of Horticulture, BURSA

U.S.A.

ASGROW E.P.G., 7000 Portage Road, KALAMAZOO - Michigan 49001

ASGROW SEED Company, Dr.R.Heisey, 500 Lucy Brown Lane, SAN JUAN BAUTISTA - California 95045

Chili-Queen, 6336 Oracle Rd. Suite 326.319, TUCSON - ARIZONA 85704

College of Agricultural Sciences, University of Delaware, Department of Plant Sciences, NEWARK - Delaware 19717-1303

College of Agriculture, University of Guam, UOG Station-Mangilao, GUAM 96923

Cornell University, Albert R. Mann Library, Acquisition Division, ITHACA - New York 14853

DE MARS Lawrence, 5017 York Ave. So., MINNEAPOLIS-Minn 55410

Dept. of Agr. Engineering, Michigan State University, EAST LANSING -Michigan 48824-1323

- Dept. of Agronomy and Horticulture, Dr.P.W.Bosland, Box 30003 Dept. 3Q, New Mexico State University, LAS CRUCES-New Mexico 88003
- Dept. of Biology, Indiana University, BLOOMINGTON IN 47405

- Dept. of Botany, Miami University, OXFORD Ohio 45056
- Dept. of Horticultural Sciences, New York Agricultural Expt. Stat., Prof. R.W.Robinson, P.O.Box 462, GENEVA-New York 14456-0462
- Dept. of Horticulture, Louisiana Agricultural Exp. Stat., 137 Agronomy-Horticulture Building, BATON ROUGE - LA 70803-2120
- Dept. of Horticulture, Michigan State University, EAST LANSING Michigan 48824
- Dept. of Vegetable Crops, Comell University, Plant Science Building, ITHACA -N.Y. 14853-0327
- Dept. of Vegetable Crops, University of California, DAVIS California 95616
- Dept. Plant Breeding & Biometry, Comell University, 252 Emerson Hall, ITHACA -N.Y. 14853-1902
- Dept. Plant Pathol. and Crop Physiol., Prof. L.L.Black, Louisiana State University, 302 Life Science Building, BATON ROUGE - Louisiana 70803
- Desert Botanical Garden, Richter Library, 1201 North Galvin Parkway, PHOENIX -ARIZONA 85008
- DNA Plant Technology Corporation, 2611 Branch Pike, CINNAMINSON-New Jersey 08077 Extension-Research Center, P.O.Box 189, ATTAPULGUS-Georgia 31715
- Genetics Department, North Carolina State University, Box 7614, RALEIGH-NC 27695
- Hortinnova Research Inc., Joseph Stem, 910 Duncan Ave., SAN JUAN BAUTISTA -California 95045
- IFAS University of Florida, Prof. Robert E. Stall, Plant Pathology Department, P.O.Box 680 1453 Fifield Hall, GAINESVILLE Florida 32611-0513
- IFAS, University of Florida, ARES BELLE GLADE Florida 33430
- IFAS, University of Florida, 345 South Congress Avenue, DELRAY BEACH-Florida 33444
- IFAS, University of Florida, Agric. Research and Education Center, P.O.Box 248, FORT PIERCE - Florida 33454
- IFAS, University of Florida, Agronomy Department, Building 164, GAINESVILLE -Florida 32611-0621
- Libnary CORNELL University, New York State Agricultural, Experiment Station, GENEVA-New York 14456
- National Seed Storage Laboratory, U.S. Dept. Agriculture, Colorado State University, FORT COLLINS-Colorado 80523
- New York Botanical Garden, Library Serials & Exchange, BRONX-N.Y. 10458 -5126
- Pepper Research Inc., 980 S.E. 4th Street, BELLE GLADE-FL 33430
- Petoseed Florida Research, P.O.Box 249, FELDA Florida 33930
- Petoseed Woodland, Ken Owens, Rt. 4 P.O.Box 1255, WOODLAND California 95695
- Phyto Dynamics Inc, 624 S. 775 E. P.O.Box 5418, LAFAYETTE IN 47903
- ROGERS NK SEED Co., Steven J. Czaplewski, 10290 Greenway Road, NAPLES Florida 33961
- Suburban Experiment Station, University of Massachussets, 240 Beaver Street, WALTHAM-Ma 02254
- Texas Agr. Exp. Station, The Texas University, 2415 East Hwy. 83, WESLACO -Texas 78596-8399
- Universal Food Co., Dr. P.A. Gniffke, 13th Street and Cypress Street, P.O. Drawer H, GREENFIELD-CA 93927
- USDA, National Agricultural Library, Current Serial Records Rm 002, BELTSVILLE -Maryland 20705

- USDA-Agr. Mark. Serv., Plant Variety Protection Office, NAL Bldg.-Room 500, 10301 Baltimore Blvd., BELTSVILLE Maryland 20705-2351
- USDA-ARS Southem Regional, Plant Introduction Station, EXPERIMENT-Georgia 30212
- USDA-ARS-SAA, Gilbert R.Lovell, 1109 Experiment Street, GRIFFIN-GA 30223 1797

# UGANDA

Library, Kawanda Research Station, P.O. Box 7065, KAMPALA

## HUNGARY

Sregedi Paprika Foodprocessing, and Trading Company, Szouetkoreti 1, 6725 SREGED

YUGOSLAVIA

Inst. za Povrtarstvo Palanka, Karadjordjeva 71, 11420 SMEDEREVSKA PALANKA